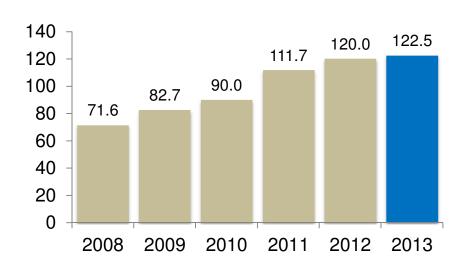
Data#3

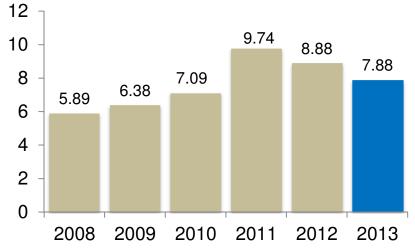
RBS Morgans **Qld Conference**10th October 2013

DATA#3 LIMITED (DTL)

2 THEMES: Investment Leverage Market Positioning

INVESTMENT LEVERAGE Growth softened in line with market





Gross Profit \$M

5 year CAGR 11.3% EPS cents
5 year CAGR
6.0%

INVESTMENT LEVERAGE Return from investments slow

Gross Profit (GP) to NPBT – FY13 compared to FY12



INVESTMENT LEVERAGE For improving business conditions



Fully automated supply chain

Customer order \rightarrow invoice and ship



D3 Cloud⁺

Trusted Infrastructure and software as a service



Premises and people

Capacity and capability

MARKET POSITIONING History provides an insight to the future



IBM S/360 (1960) & S/34 (1982)

From bureau to company IT Dept



IBM PC 5150 (1984)

From IT Dept to User Dept



Apple iPhone (2008)

From User Dept to User



Cloud computing (2008)

From IT Dept to User Dept

MARKET POSITIONING Enterprise IT consumption transforming

Hybrid IT







On-premise

On-premise + outsource

On-premise + outsource + cloud

Our customers' future state - a combination of integrated applications & infrastructure on-premise, outsourced and in the cloud

MARKET POSITIONING Track record, references and experience

Hybrid IT



















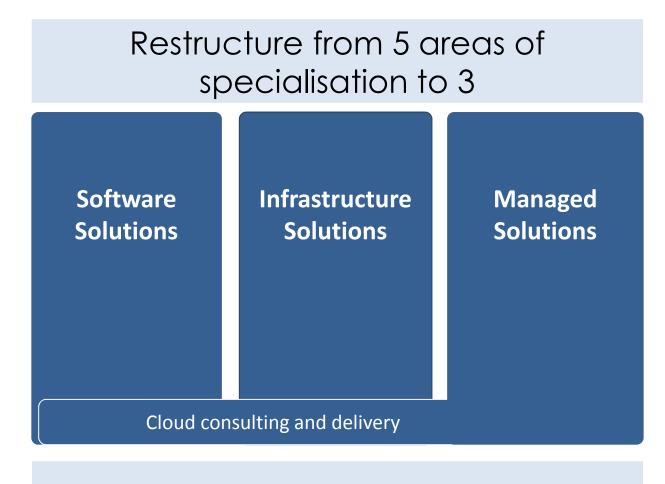
On-premise

On-premise + outsource

On-premise + outsource + cloud

Our customers' future state - a combination of integrated applications and infrastructure on-premise, outsourced and in the cloud

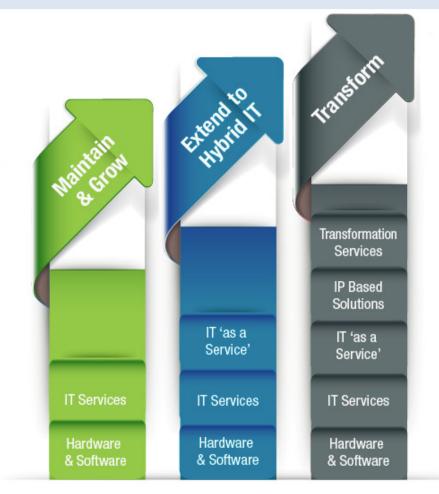
MARKET POSITIONING Restructured to align with customer needs



End to end product to cloud

MARKET POSITIONING Relevant solutions

Extending and transforming the solutions we offer



Q & A

Data#3