DEXUS Property Group (ASX: DXS)

ASX release

16 October 2014

DEXUS presentation to ASX Investor Series

DEXUS Property Group (DEXUS) provides an overview presentation that will be presented at the ASX Investor Series in Sydney today.

For further information please contact:

Investor relations Media relations

David Yates T: +61 2 9017 1424 Louise Murray T: +61 2 9017 1446

M: +61 418 861 047 M:+61 403 260 754

About DEXUS

DEXUS Property Group is one of Australia's leading real estate groups, investing directly in high quality Australian office and industrial properties. With \$17.8 billion of assets under management, the Group also actively manages office, industrial and retail properties located in key Australian markets on behalf of third party capital partners. The Group manages an office portfolio of 1.7 million square metres located predominantly across Sydney, Melbourne, Brisbane and Perth and is the largest owner of office buildings in the Sydney CBD, Australia's largest office market. DEXUS is a Top 50 entity by market capitalisation listed on the Australian Securities Exchange under the stock market trading code 'DXS' and is supported by more than 32,000 investors from 20 countries. With nearly 30 years of expertise in property investment, development and asset management, the Group has a proven track record in capital and risk management, providing service excellence to tenants and delivering superior risk-adjusted returns for its investors. www.dexus.com

Download the DEXUS IR app to your preferred mobile device to gain instant access to the latest stock price, ASX Announcements, presentations, reports, webcasts and more.







DEXUS Funds Management Ltd ABN 24 060 920 783, AFSL 238163, as Responsible Entity for DEXUS Property Group (ASX: DXS)



DEXUS PROPERTY GROUP

ASX INVESTOR SERIES PRESENTATION - 16 OCTOBER 2014





IMPORTANT INFORMATION

- This presentation is issued by DEXUS Funds Management Limited (DXFM) in its capacity as responsible entity of DEXUS Property Group (ASX:DXS). It is not an offer of securities for subscription or sale and is not financial product advice.
- Information in this presentation including, without limitation, any forward looking statements or opinions (the Information) may be subject to change without notice. To the extent permitted by law, DXFM, DEXUS Property Group and their officers, employees and advisers do not make any representation or warranty, express or implied, as to the currency, accuracy, reliability or completeness of the Information and disclaim all responsibility and liability for it (including, without limitation, liability for negligence). Actual results may differ materially from those predicted or implied by any forward looking statements for a range of reasons outside the control of the relevant parties.
- The information contained in this presentation should not be considered to be comprehensive or to comprise all the information which a DEXUS Property Group security holder or potential investor may require in order to determine whether to deal in DEXUS Property Group stapled securities. This presentation does not take into account the financial situation, investment objectives and particular needs of any particular person.
- The repayment and performance of an investment in DEXUS Property Group is not guaranteed by DXFM, any of its related bodies corporate or any other person or organisation.
- This investment is subject to investment risk, including possible delays in repayment and loss of income and principal invested.



AGENDA

- Overview
- Portfolio overview
- Development
- Third Party Funds Management platform
- Capital Management
- Summary

Information as at 30 June 2014 unless otherwise stated and quoted in Australian dollars.



OVERVIEW – DEXUS Property Group

\$17.8bn

Total funds under management

\$9.1bn

DEXUS portfolio

- A leading Australian real estate group
- A Top 50 entity by market capitalisation on the ASX
- 30 years of experience in property investment, development and asset management
- >32,000 investors from 20 countries

\$8.7bn

Third Party Funds Management





OVERVIEW – A clear and focused strategy

OUR VISION To be globally recognised as Australia's leading real estate company **OUR STRATEGY** To deliver superior risk-adjusted returns for our investors from high quality Australian real estate, primarily comprising CBD office buildings **OFFICE** CORE CAPITAL **CAPITAL & OUR STRATEGIC OBJECTIVES** RISK MANAGEMENT **CAPABILITIES PARTNERSHIPS** Being the leading Having the best people, Being the wholesale **Actively managing** owner and manager strongest tenant partner of choice in our capital and risk of Australian office relationships and most Australian office, in a prudent and efficient systems industrial and retail disciplined manner **OUR PEOPLE WILL BE Property expertise** Institutional rigour **Entrepreneurial spirit** RECOGNISED FOR



OVERVIEW – Earnings composition

	PROPERTY PORTFOLIO	FUNDS MANAGEMENT & PROPERTY SERVICES	TRADING
FY15 DRIVERS	Maximising performance from the DEXUS property portfolio	Driving performance and generating revenue from funds management and property services	Delivering trading profits from identified properties
FY15 FORECAST	Target positive like for like income growth	\$35-40 million	approx. \$40 million
EARNINGS TARGET	80-90%	10-20%	

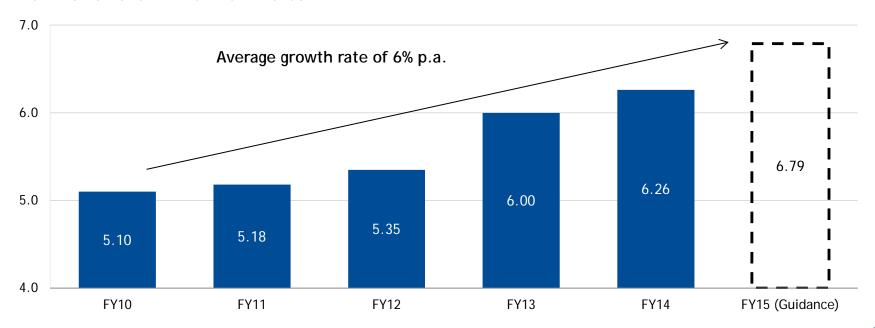


OVERVIEW – Investor returns and distributions

DEXUS investor returns

- Total security holder return of 17.0%¹ for the 12 months ended 30 September 2014
- Distribution per security growth of 4.3% for FY14 and guidance of 8.5% growth for FY15

DISTRIBUTION GROWTH - CENTS PER SECURITY



1. DEXUS security price appreciation plus distributions paid. Source UBS.



OVERVIEW – Commonwealth Property Office Fund (CPA) transaction



CPA transaction

Transaction completed in

9 months

and introduced new capital partner

\$3.4bn

transaction significantly increased the Group's office market share



Successfully completed the

integration of 20 properties

onto the DEXUS platform











PORTFOLIO OVERVIEW - DEXUS office portfolio - 85% of balance sheet

\$7.7bn

Prime quality office portfolio

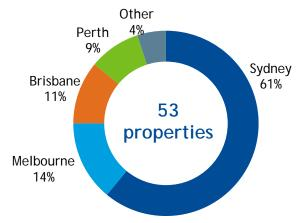
- Largest listed office portfolio in Australia
 - DEXUS owns interests in 53 office buildings
 - Largest owner of office in Sydney CBD with circa 25% share
 - DEXUS and its capital partners own interests in four of the seven premium grade towers in the Sydney CBD

Grosvenor Place, Sydney





Geographical weighting by book value



95.2% Occupancy by income

6.87%

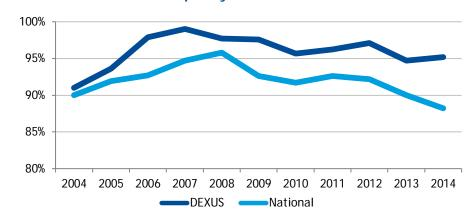
Portfolio weighted average capitalisation rate



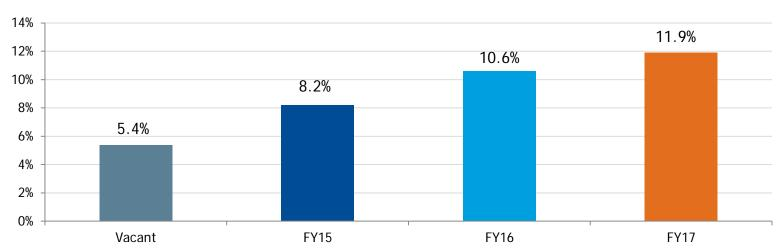
PORTFOLIO OVERVIEW - DEXUS office occupancy and lease expiry profile

- Maintained office occupancy rates well above National average and 90%³ since 2004
- No more than 11.9%³ of the Group's existing office leases expire in any single fiscal period for the next three financial years
- High proportion of fixed rent reviews
- No single tenant represents more than 4.3% of income²

Historical outperformance vs. National office occupancy rates¹



DEXUS Office portfolio lease expiry (including CPA)³



- Source: DEXUS Research and Jones Lang LaSalle.
- 30 June 2014 fully leased DEXUS Portfolio passing income annualised.
- By income.



PORTFOLIO OVERVIEW – DEXUS industrial portfolio – 15% of balance sheet

\$1.4bn

Prime quality industrial portfolio

- 50 industrial properties focused on major industrial hubs and arterial roadways in Sydney, Melbourne and Brisbane
- Allocation to value add/repositioning and development










Geographical weighting by book value



93.0%
Occupancy by income

8.32%
Portfolio weighted average capitalisation rate



DEVELOPMENT - Overview

\$3.3bn Group development pipeline

\$1.3_{bn} **DEXUS** portfolio

\$2.0bn Third Party Funds **Up to15%**


of DEXUS portfolio allocated to development/trading/value-add







Kings Square, Perth



480 Queen Street, Brisbane

- 1. Leighton Holdings has provided DEXUS and DWPF with a five year income guarantee on any remaining vacancies at practical completion.
- 2. Grocon has provided DEXUS and DWPF with a two year income guarantee on any remaining vacancies at practical completion.



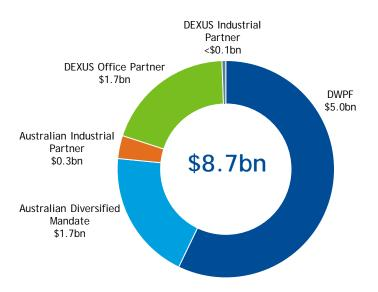
THIRD PARTY FUNDS MANAGEMENT PLATFORM - Overview

\$8.7bn Third party funds management platform

50 Institutional investors

- Third party funds represents 49% of total Group FUM
- DEXUS strives to be the wholesale partner of choice in Australian office, industrial and retail
- A substantial funds management platform including
 - \$5.0bn DEXUS Wholesale Property Fund (DWPF) diversified
 - \$1.7bn Australian diversified mandate
 - \$1.7bn¹ Australian Office Partnership with Canada Pension Plan Investment Board
 - \$0.3bn¹ Australian Industrial Partnership with global pension fund
 - Newly formed DEXUS Industrial Partnership with the Future Fund

Third party funds under management



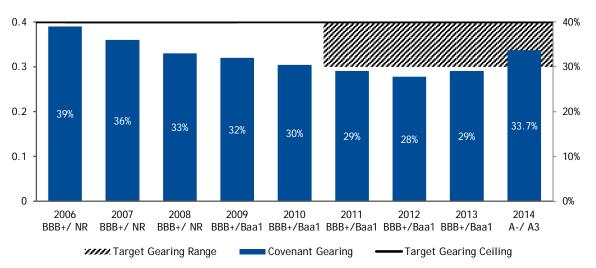


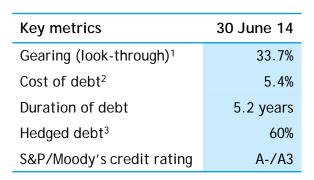
^{1.} Portfolio value shown at 50% to represent 50:50 joint partnership with DEXUS direct portfolio.

CAPITAL MANAGEMENT – Conservative and disciplined approach

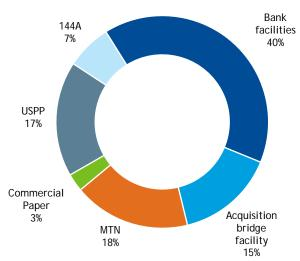
- Highly experienced team with proven track record
- Strong investment grade credit ratings
- Maintained a solid balance sheet with gearing well inside 30-40% target range
- Sourced \$1.7 billion of new funding in FY14 including \$1.3 billion for CPA transaction

Gearing history





Diversified mix of facilities⁴





Adjusted for cash and for debt in equity accounted investments.

^{2.} Weighted average across the period, inclusive of fees and margins on a drawn basis.

^{3.} Average for the full year. Actual debt hedged at 30 June 2014 was 64%.

^{4.} Including domestic MTNs in equity accounted investments.

SUMMARY

- Expect economic conditions to strengthen
 - However will face competitive leasing markets where vacancy remains elevated
- Well positioned to deliver earnings growth through the cycles
- Market guidance¹ for FY15
 - Property Council of Australia (PCA) Funds from Operations (FFO) of 9.84 cents per security, reflecting 8.5% growth² from FY14
 - Distribution of 6.79 cents per security, in line with free cash flow, reflecting 8.5% growth³ from FY14



^{1.} Barring unforeseen changes to operating conditions assumptions include: Targeting positive like-for-like income growth across the office and industrial portfolios, weighted average cost of debt of circa 5.4%, trading profits of approximately \$40m and Management Operations revenue of approximately \$35-40m.



^{2.} Based on FY14 PCA FFO of 9.07 cents per security, refer to FY14 results presentation slide 48 for further details.

[.] Based on FY14 distribution of 6.26 cents per security, refer to FY14 results presentation slide 48 for further details.

DEXUS PROPERTY GROUP

ASX INVESTOR SERIES PRESENTATION - 16 OCTOBER 2014



