Level 1 157 Grenfell Street Adelaide SA 5000

GPO Box 2155 Adelaide SA 5001



Telephone (08) 8223 8000 International +618 8223 8000 Facsimile (08) 8215 0030 www.adbri.com.au

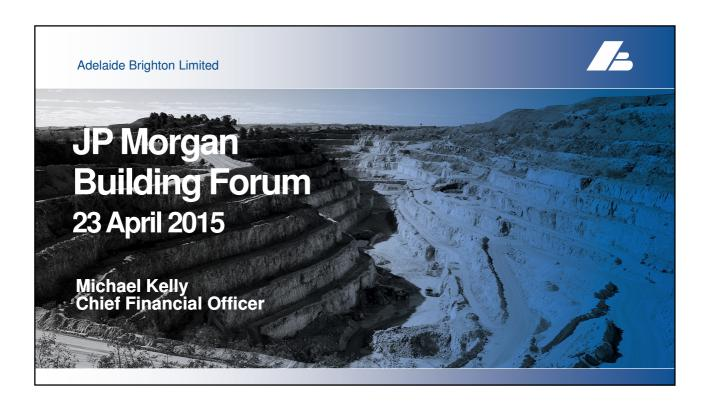
23 April 2015

The Manager Market Announcements Australian Securities Exchange Limited 20 Bridge Street SYDNEY NSW 2000

We attach copies of slides being shown by Michael Kelly, Chief Financial Officer, to members of the investment community during the JP Morgan Building Forum today.

FOR FURTHER INFORMATION: MS LUBA ALEXANDER

GROUP CORPORATE AFFAIRS ADVISER
TELEPHONE 08 8223 8005 OR 0418 535 636



The Adelaide Brighton business



- A leading Australian integrated construction materials and lime producing company with balanced exposure across mining and construction sectors
- Commenced operation in 1882 in South Australia and today is an S&P/ASX100 company with operations in all states and territories
- · 1,600 employees
- Market capitalisation approximately A\$3 billion
- Well positioned to supply cement to all mainland states from its domestic manufacturing base, coastal supply and import facilities
- Highly cash generative with low gearing

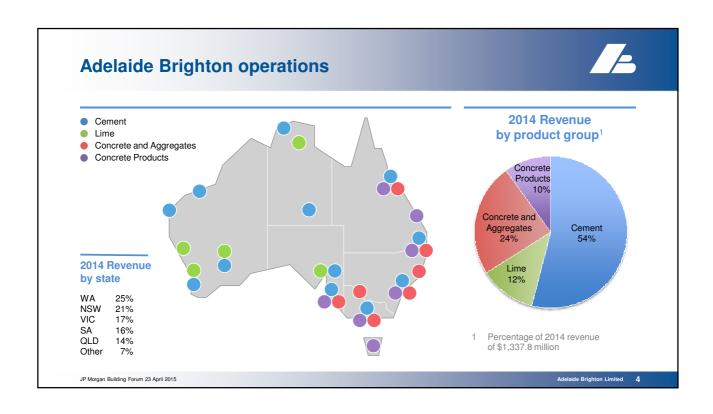
Market position

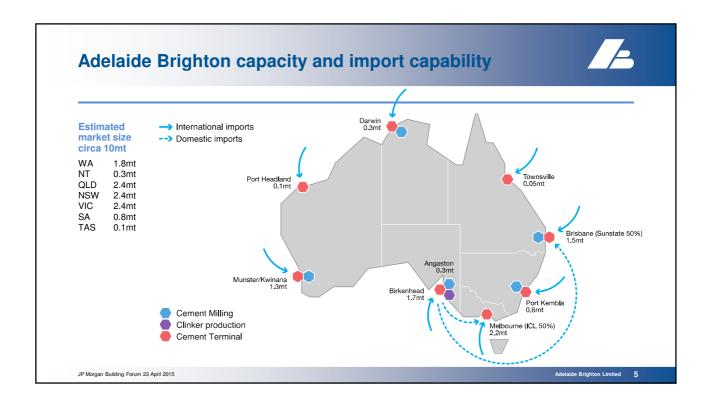
- #1 Lime producer in the minerals processing industry
 #2 Cement and clinker supplier to the Australian construction industry
- #1 Cement and clinker importer with unmatched channels to market
- #1 Market share in concrete products
- #4 Market share in concrete and aggregates

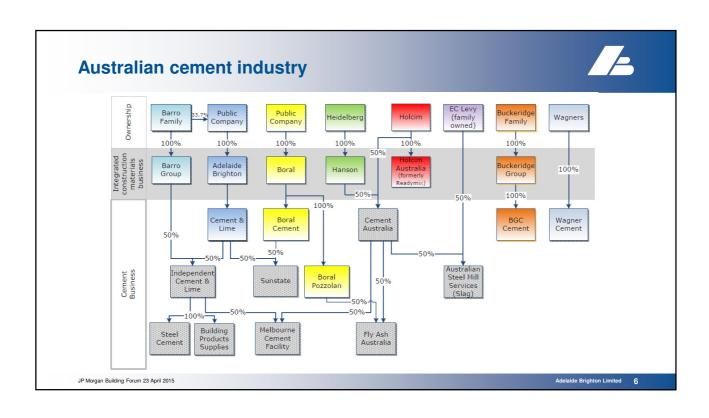
JP Morgan Building Forum 23 April 201

Adelaide Brighton Limited









Performance highlights 2014

Revenue

Underlying EBIT¹

Underlying NPAT¹ attributable to members

\$1,337.8m •

\$166.5m

2013: \$1,228.0m

2013: \$226.0m

Basic EPS

8.5%

2013: \$153.4m

Final ordinary dividend

8.5%

ROFE²

17.5%

26.9c

9.5c

2013: 17.2%

0.3ppts

2013: 23.7c

13.5%

2013: 9.0c

5.6%

Underlying results have been adjusted for significant items Return on funds employed = underlying EBIT/average monthly funds employed

Shareholder returns **Dividend (cents) EPS** (cents) Payout ratio % ■ EPS ■Interim ■Final ■Special Ordinary dividend Special dividend 25 100 28 27 26 25 24 23 22 21 20 80 15 10 60 5 40 2010 2011 2012 2013 2014 2010 2011 2012 2013 2014 2010 2011 2012 2013 2014 · Basic EPS 26.9 cents, • Final ordinary dividend up 0.5 cents Target payout remains to 9.5 cents (fully franked) underlying EPS 26.0 cents 65% - 75% of basic EPS Adelaide Brighton Limited

Consistent long term strategy



Strategy has delivered strong shareholder returns

1	Cost reduction and improvement across the business	Corporate restructureRationalisation of inefficient productionImport strategy
2	Grow the lime business to supply the resources sector	Environmental and capacity upgradesLowest cost producerLong term customer contracts
3	Focused and relevant vertical integration	Acquisitions in Queensland and South AustraliaSydney aggregates investment driving returns

JP Morgan Building Forum 23 April 201

Adelaide Brighton Limited

Operational improvement – ongoing focus



Total benefits of \$19.7 million in 2014

Corporate restructure

\$4.0 million

2015: \$2.0m further benefits

Munster rationalisation EBIT benefit

\$5.0 million

2015: \$5.0m additional

Energy efficiency programs

\$4.9 million

2015: continued focus

Other initiatives

\$5.8 million

2015: ongoing focus

JP Morgan Building Forum 23 April 201

Adelaide Brighton Limited

10

Lime growth and improvement



- Significant investment in environmental performance has been completed, which also lifted lime capacity by 250,000 tonnes per annum and is delivering operating cost savings
- Further savings following rationalisation of cement manufacturing at the Munster site
- Focus on continuous improvement to maintain cost leadership in WA lime market
- Long term outlook for alumina demand remains attractive and well positioned for any recovery in non-alumina demand

250,000 tonnes per annum

JP Morgan Building Forum 23 April 2015

Adelaide Brighton Limited

11

Vertical integration



- · 2014 acquisitions:
 - BM Webb (QLD)
 - Penrice Quarry (SA)
 - Direct Mix/Southern Quarries (SA)
- Strategic quarries and major concrete business consuming large volumes of aggregates and cement
- · Performing in line with expectations
- Accelerated integration to deliver \$4.4 million synergies in logistics, procurement and administration in 2015
- Tightening of Sydney aggregates market due to depletion of traditional sources
- Sydney aggregates could increase EBIT \$8-10 million over three to five years

Enterprise value

\$172 million

Year one multiple

7.8 x **EBITDA**

after synergies

Synergies

\$4.4 million

per annum

JP Morgan Building Forum 23 April 201

Adelaide Brighton Limited

12

Update on cement contracts



- Reduced cement sales from Jan 2015 to a major customer in SA are expected to be offset by:
 - sales of alternate cementitious products to that customer;
 - increased sales in WA; and
 - improved demand in VIC, NSW and QLD
- · Secured supply to a major customer
 - contract to supply at least 50% of requirements in WA for three years – 12 months notice
 - secured supply for 25% of SA requirements innovative product offering
- In July 2014 secured supply to major independent in SA for seven years
- In Dec 2014 confirmed supply to another major in SA until 31 Dec 2015.
 Supply in WA to this major customer also contracted until 31 Dec 2016

JP Morgan Building Forum 23 April 2015

Adelaide Brighton Limited

13

2015 outlook



- Sales volume of cement and clinker to be similar to, or slightly higher than 2014
- Reduced cement sales from Jan 2015 in SA are expected to be offset by new contracts and improving demand
- Lime sales volume anticipated to be similar to, or slightly higher in 2015 with average prices likely to increase
- Price increases announced for March and April 2015 in cement, clinker, aggregates, concrete and concrete products; increases in 2015 are expected to exceed last year
- Earnings in Concrete and Aggregates and Concrete Products expected to improve; acquisitions, improved demand and pricing
- At Yen90 and USD0.75, import costs could increase by approximately \$7 million in a full year, prior to mitigation through price increases

JP Morgan Building Forum 23 April 201

Adelaide Brighton Limited

14

2015 outlook



A number of items are anticipated to support EBIT:

- the unwinding of the carbon tax to benefit circa \$3 million pre-tax compared to 2014
- potential transport costs savings in excess of \$4 million from lower fuel costs
- further Munster rationalisation savings of \$5 million; and
- further corporate rationalisation savings of \$2 million

Subject to the completion of satisfactory due diligence, contract negotiations and any applicable approvals, there is the potential for two land sales to be completed in 2015, which would deliver:

- · Cash proceeds of circa \$44 million
- · NPAT of circa \$31 million

JP Morgan Building Forum 23 April 2015

Adelaide Brighton Limited

..



Head office

Adelaide Brighton Ltd Level 1, 157 Grenfell Street Adelaide SA 5000

> GPO Box 2155 Adelaide SA 5001

Disclaimer

This presentation has been prepared by Adelaide Brighton Limited ACN 007 596 018 for information purposes only. The presentation may contain forward looking statements or statements of opinion. No representation or warranty is made regarding the accuracy, completeness or reliability of the forward looking statements or opinion, or the assumptions on which either is based. All such information is, by its nature, subject to significant uncertainties outside of the control of the Company. To the maximum extent permitted by law, the Company and its officers do not accept any liability for any loss arising from the use of the information contained in this presentation. The information included in this presentation is not investment or financial product advice. Before making any investment docsion, you should seek appropriate financial advice, which may take into account your particular investment needs, objectives and financial circumstances. Past performance is no guarantee of future performance.