



FY 2015 – Q3 Update

Quarter Results – Q3 Sep15



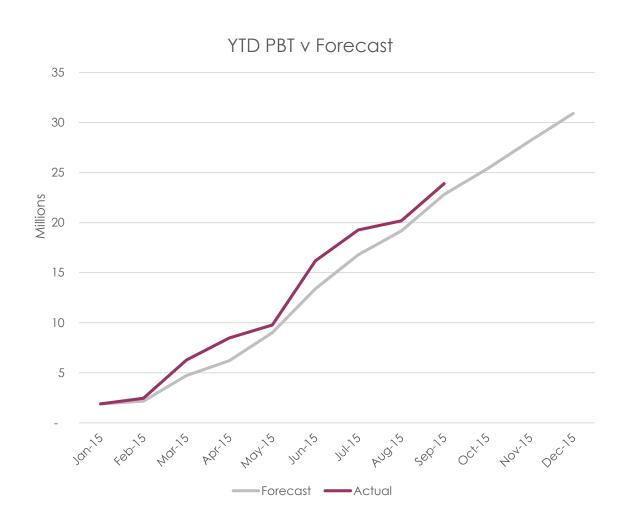
Key Financial Data (In \$M)	Sep-15 Qtr	Sep-14 Qtr	Variance
Total Revenue	273.7	263.1	10.5
Gross Profit Gross Margin %	26.7 9.8%	22.7 8.6%	4.0 1.1%
EBITDA [Statutory] One off Costs	10.6 0.2	3.7 2.6	6.8 2.4
EBITDA [Underlying]	10.8	6.3	4.4
Profit before tax [Underlying] *	7.7	3.6	4.2
PBT Margin %	2.8%	1.4%	1.5%
Net profit after tax [Underlying]	5.4	2.5	2.9

 $^{^{}st}$ Underlying profit before tax includes amortisation of customer contracts to the value of \$561k

- Revenue for the quarter was \$273.7m, an increase of \$10.5m on corresponding quarter last year.
- Gross profit has increased 17.7% over the previous corresponding quarter as a result of the revenue increase and improvement in margin quality.
- One off costs have significantly decreased with the \$200k cost in the current quarter relating to redundancy payments with continued streamlining of operations
- Group underlying EBITDA for the quarter was \$10.8m, an increase of \$4.4m or 69.8% on corresponding quarter last year.

YTD Tracking





- In the nine months to September pretax profit is tracking ahead of forecast.
- YTD group revenue is \$802.9m
- Full year forecast for revenue of over \$1 billion is expected to be achieved.

Guidance Update



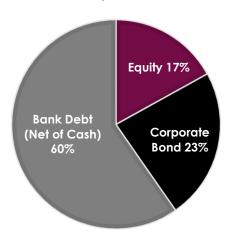
- We have previously provided guidance for pre-tax profit for FY15 at \$30.9m.
- This was expected to be reached through a combination of cost synergies, incremental contribution from acquisition, further costs savings and general growth in margin quality.
- Providing Q4 market conditions remain as expected, our guidance for pre-tax profit after one-off costs is updated to \$31.5m.

Capital Structure

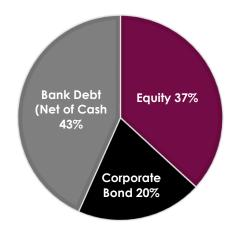


Net Assets (in \$m)	Sep-15	Jun-15
Cash and equivalents	5.4	11.3
Accounts & other receivable	152.3	
Inventory	112.7	109.6
Other current assets	0.0	2.5
Total current assets	270.4	297.6
PP&E, net	26.2	26.7
Goodwill & Intangibles	32.3	32.8
Other assets	4.7	3.5
Total assets	333.6	360.6
Accounts payable	121.4	171.7
Borrowings	89.7	110.0
Other current liabilities	5.5	5.5
Total current liabilities	216.6	287.2
Borrowings	38.7	38.7
Other long-term liabilities	6.7	6.7
Total liabilities	262.0	332.5
TOTAL NET ASSETS	71.6	28.1
Shareholders' Equity		
Share Capital	54.1	10.3
Reserves	0.1	-0.2
Retained earnings	17.4	18.0
TOTAL EQUITY	71.6	28.1
Ratios		
Debt to Equity	1.79	5.29
Net Tangible Assets (\$m)	39.3	-4.8

Source of Capital -June 2015



Source of Capital -Sept 2015



- In August 2015 the company completed a share capital raising of \$40.25m and a further \$5.25m was raised under an existing shareholder purchase plan (fully underwritten).
- The capital raising had a material impact on the company's gearing ratios and provides a base for further growth.
- Proceeds of the capital raising were partly applied to debt reduction and partly utilised for working capital.
- Total current borrowings as at end of September 2015 were \$89.7m, down from \$110.m as at end of June 2015.

Business Update



CLOUD PORTAL

- Our cloud marketplace portal was successfully launched during the quarter and we are progressively adding vendor cloud products on this platform.
- We are expanding our capabilities to support offerings in the cloud space and on our platform.

NEW VENDORS

- Continued business development of the new vendors announced in H1, including Intel, Lenovo System X and Toshiba in New Zealand.
- Introduction of a number of new software vendors including Veritas (previously part of Symantec),
 Paessler and IBM Softlayer.
- Launch of Xplore Technologies and Shoretel in New Zealand.
- Continually reviewing our vendor mix with the objective of full portfolio coverage and long term profitability.

INDUSTRY AWARDS

- During the quarter the Company was recognised by industry peers and vendors for an number of awards:
 - ARN Hardware Distributor of the Year for the fourth consecutive year
 - HP Enterprise Distributor of the year
 - Cisco Distribution Sales Champion for Australia
 - APC Best Distributor for the Pacific Region

Thank you



Questions?

Contact Information

- David Dicker <u>david.dicker@dickerdata.com.au</u>
- Mary Stojcevski <u>mary.stojcevski@dickerdata.com.au</u>
- Vladimir Mitnovetski <u>vlad.mitnovetski@dickerdata.com.au</u>

Disclaimer



This presentation has been prepared by Dicker Data Ltd (ACN 000 969 362). All information and statistics in this presentation are current as at 3 November 2015 unless otherwise specified. It contains selected summary information and does not purport to be all-inclusive or to contain all of the information that may be relevant, or which a prospective investor may require in evaluations for a possible investment in Dicker Data Ltd. It should be read in conjunction with Dicker Data's other periodic and continuous disclosure announcements which are available at www.dickerdata.com.au. The recipient acknowledges that circumstances may change and that this presentation may become outdated as a result. This presentation and the information in it are subject to change without notice and Dicker Data is not obliged to update this presentation. This presentation is provided for general information purposes only. It is not a product disclosure statement, pathfinder document or any other disclosure document for the purposes of the Corporations Act and has not been, and is not required to be, lodged with the Australian Securities & Investments Commission. It should not be relied upon by the recipient in considering the merits of Dicker Data Ltd or the acquisition of securities in Dicker Data Ltd. Nothing in this presentation constitutes investment, legal, tax, accounting or other advice and it is not to be relied upon in substitution for the recipient's own exercise of independent judgment with regard to the operations, financial condition and prospects of Dicker Data. The information contained in this presentation does not constitute financial product advice. Before making an investment decision, the recipient should consider its own financial situation, objectives and needs, and conduct its own independent investigation and assessment of the contents of this presentation, including obtaining investment, legal, tax, accounting and such other advice as it considers necessary or appropriate. This presentation has been prepared without taking account of any person's individual investment objectives, financial situation or particular needs. It is not an invitation or offer to buy or sell, or a solicitation to invest in or refrain from investing in, securities in Dicker Data Ltd or any other investment product. The information in this presentation has been obtained from and based on sources believed by Dicker Data to be reliable. To the maximum extent permitted by law, Dicker Data Ltd makes no representation or warranty, express or implied, as to the accuracy, completeness, timeliness or reliability of the contents of this presentation. To the maximum extent permitted by law, Dicker Data does not accept any liability (including, without limitation, any liability arising from fault or negligence) for any loss whatsoever arising from the use of this presentation or its contents or otherwise arising in connection with it. This presentation may contain forward-looking statements, guidance, forecasts, estimates, prospects, projections or statements in relation to future matters ('Forward Statements'). Forward Statements can generally be identified by the use of forward looking words such as "anticipate", "estimates", "will", "should", "could", "may", "expects", "plans", "forecast", "target" or similar expressions. Forward Statements including indications, guidance or outlook on future revenues, distributions or financial position and performance or return or growth in underlying investments are provided as a general guide only and should not be relied upon as an indication or guarantee of future performance. No independent third party has reviewed the reasonableness of any such statements or assumptions. No member of Dicker Data Ltd warrants that such Forward Statements will be achieved or will prove to be correct or gives any warranty, express or implied, as to the accuracy, completeness, likelihood of achievement or reasonableness of any Forward Statement contained in this presentation. Except as required by law or regulation, Dicker Data assumes no obligation to release updates or revisions to Forward Statements to reflect any changes. All dollar values are in Australian dollars (\$ or A\$) unless stated otherwise. The recipient should note that this presentation contains pro forma financial information, including a pro forma balance sheet.