

AGM - CEO Presentation

November 2021

Klaus Bartosch

Managing Director

Richard Rogers CFO/COO









1st Group – Company Overview

Provides a leading digital patient engagement platform and healthcare services marketplace, enabling health practitioners to engage with their patients online, 24/7

Highlights

FY21 Summary:

- Revenue up 10%, COVID-19 delayed major project revenues during the year
- Annual Recurring Revenue (ARR) of \$5.93m, up 9% from \$5.45m at 30 June 2020
- Loss before income tax for the year, before impairment charges, was (\$3.41m), reduced by 32% from (\$5.04m) in FY20

Private hospital strategic channel partnership updates:

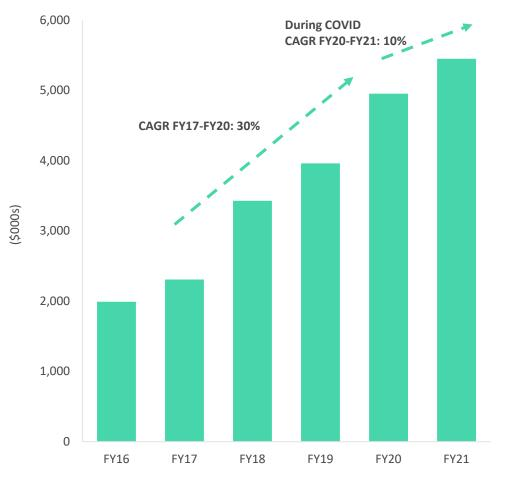
- St Vincent's expansion progressed into QLD, excellent progress to date
- Cabrini Health excellent progress to date and ahead of expectations
- St John of God contract signed in Q2 FY22, onboarding to commence in 2H FY22

Buy Now Pay Later (BNPL) strategic channel partnership updates:

- Strategic Afterpay, Openpay and LatitudePay BNPL partnerships secured
- Over 200 clinics already using new MyHealth1st BNPL capabilities
- Joint marketing to over 10,000 allied businesses commenced mid Q2, with revenue growth from these activities expected in CY22 and beyond

FY22 growth:

• Strategic channel partnerships with private hospitals and BNPL groups driving the uptake of the Company's products and services

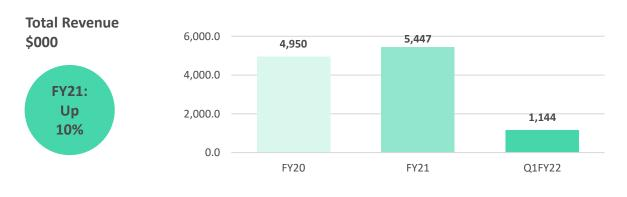


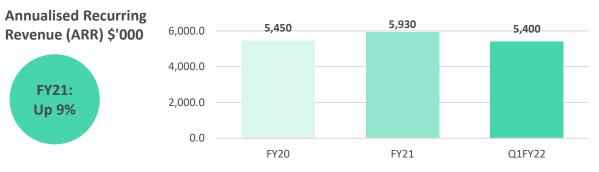
Revenue growth

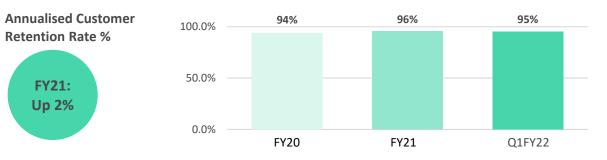
FY21 Full Year Results

10% growth in FY21 delivered through a stable customer base and new strategic partnerships, despite COVID-19 impact

Profit & Loss	Consolidated		
(\$'000)	30 June 21	30 June 20	
Revenue	5,447	4,950	
Expenses			
Loss on disposal of assets	(26)	(1)	
Advertising and marketing expenses	(469)	(1,252)	
Professional and consulting fees	(673)	(629)	
Operations and administration expenses	(3,089)	(3,450)	
Employee Benefits	(4,275)	(4,338)	
Depreciation and amortization expenses	(172)	(159)	
Impairment of Assets	(3,187)	-	
Finance Costs	(204)	(165)	
Loss before income tax	(6,648)	(5,044)	
Income Tax Benefit	179	37	
Loss after income tax	(6,469)	(5,007)	
Balance Sheet		Consolidated	
(\$'000)	30 June 21	30 June 20	
Cash	236	2,054	
Undrawn Facility ^{1.}	750	450	
Total Available Funds	986	2,504	







1. Represents amount undrawn from \$4m convertible note facility



Key Company Performance Measures

Revealing underlying company performance

Key SaaS Metrics

For FY22 1st Group will report on the key SaaS Metrics that:

- best reveal the underlying performance of the Company
- reflect the drivers of growing recurring revenue which drives value
- provide the most reliable indicators for future performance

OVERVIEW	Q1FY21	Q4FY21	Q1FY22
ARR	\$5.69m	\$5.93m	\$5.40m
ACR	5%	4%	5%
LTV/CAC ratio	8.7	11.9	7.7

The following recognised SaaS metrics are most relevant performance metrics for the company:

- ARR (Annual Recurring Revenue) confirms minimum expected annual revenue at a moment in time prior to new future sales. ARR is the value of all recurring monthly revenues at the end the quarter normalised to a one-year period. ARR includes all revenue streams that are reliably recurring on a monthly basis.
- ACR (Annualised Churn Rate) reveals annual revenue churn of cancelled customer contracts. Global SaaS standards regard a churn rate less than 5% as excellence in customer retention.
- ✓ LTV/CAC Ratio (Lifetime Value / Customer Acquisition Costs) provides insights into the efficiency of the investments in sales and marketing for growth. Global excellence is in the range of 3-5. Less than 3 is an indicator that a company is getting a poor return on investments for growth and greater than 5 is an indicator that the company could be investing more in sales and marketing for growth but also highlights excellent returns on those investments.

Performance measures including Site Count, Portfolio Lifetime Value (LTV), LTV per Site and Customer Acquisition Cost (CAC) per site are intended to be reported on an annual basis.

Current Product Suite – Creating a new digital patient journey

1st Group's product suite improves the entire consumer/patient experience, thereby creating loyalty to the practice/healthcare business, improving retention rates and enhancing lifetime customer value

Primary Core Products

Online Appointments MyHealth1st.com.au Healthcare Marketplace EasyReferrals **Cloud Diary** Practice Management Software Connector Vaccine Connect **Optional Add-on Modules** EasyRecalls EasyEngage 1stInsights **Digital Ad Services** EasyCheckin Kiosk and Mobile SMS Reminders EasyTelehealth **Medipass Payments**

Problem

50m appointments still booked by telephone each month in Australia

Complex, dated and inefficient patient management systems

Difficulties in finding, selecting and booking local healthcare services

Poor collaboration between healthcare providers

Google is an unreliable source of health content

Solution

Works seamlessly with existing patient management systems

A convenient, easy to use, online healthcare booking platform

Simplifies interaction between all health service stakeholders

MyHealth1st is trusted, engaging and informative healthcare content



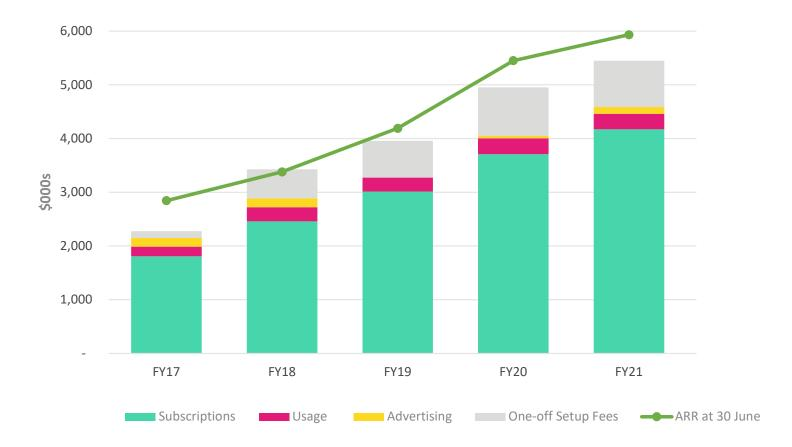
Overview Clients in Key Markets



1stGroup

Revenue Analysis

High quality recurring revenue sources underpinned revenue growth FY17 to FY21



* Note: ARR is the value of all recurring monthly revenues at the end the period normalised to a forward looking one-year period. ARR includes all revenue streams that are reliably recurring on a monthly basis.



FY22 Roadmap & Outlook

3 Strategic Pillars for Growth: channel partnerships, digital strategy and product development

Partnerships	 Allied and Specialist Healthcare growth through strong strategic channel partnerships Private Hospital Partners > Cabrini, St Vincent's, St John of God BNPL Partners > OpenPay, AfterPay and LatitudePay Partners promote 1st to their healthcare networks enabling low-cost expansion of the customer base of 1st Group
Digital Strategy	 New MyHealth1st.com.au marketplace for better performance and website traffic Launched in September 2021 delivering the best online experience available in the market for patients and referrers looking for healthcare services Increased website traffic will benefit our customers with more new patient appointments and new advertising opportunities – driving revenue for 1st Group
Product Development	 Strengthen and mature the company's product roadmap Focus on efficient product development resulting in better success of new product launches

Each of these strategic pillars are now maturing and expected to deliver accelerated growth

Growth is further supported by a strong pipeline of additional major opportunities in each area

1st Group is approaching breakeven, reflecting continued cost reduction and revenue growth in FY22

Disclaimer

Important

By accepting receipt of this document, you (Recipient) agree to be bound by the following terms and conditions, including any modifications to them.



This presentation has been prepared by 1st Group Limited ACN 138 897 533 (1ST or the Company). Each Recipient of this presentation is deemed to have agreed to accept it is subject to the qualifications, limitations and disclaimers set out below.

None of 1ST and/or its subsidiaries or their respective directors, officers, employees, advisers or representatives (Beneficiaries) make any representation or warranty, express or implied, as to the accuracy, reliability or completeness of the information contained in this presentation, including any forecast or prospective information. The forward looking statements included in this presentation involve subjective judgment and analysis and are subject to significant uncertainties, risks and contingencies, many of which are outside the control of, and are unknown to, the Beneficiaries. Actual future events may vary materially from the forward looking statements and the assumptions on which those statements are based. Given these uncertainties, you are cautioned to not place undue reliance on such forward looking statements.

The Recipient, intending investors and respective advisers, should:

- a) Conduct their own independent review, investigations and analysis of 1ST and of the information contained or referred to in this presentation;
- b) Seek professional advice as to whether an investment in 1ST is appropriate for them, having regard to their personal objectives, risk profile, financial situation and needs; and/or
- c) Nothing in this presentation is or is to be taken to be an offer, invitation or other proposal to subscribe for shares in 1ST.

The Recipient specifically agrees, understands and acknowledges that some of the information contained herein has been provided by third parties and the Beneficiaries accept no responsibility for any inaccuracy, misstatement, misrepresentation or omission in relation to that information.

Except insofar as liability under any law cannot be excluded, none of the Beneficiaries shall have any responsibility for the information contained in this presentation or in any other way for errors or omissions (including responsibility to any persons by reason of negligence).



Thank you

Klaus Bartosch

Managing Director +61 414 992 811

Richard Rogers

CFO/COO +61 438 409 482

Hugh Richards

Latimer Partners +61 415 301 664





