#### **ASX Release**



25 January 2022

## Presentation on Q2 December FY22 Quarterly Report and audio webcast

Mr Craig Jetson, Managing Director & CEO, will brief analysts and investors on the Q2 December FY22 Quarterly Report at 11:00am Australian Eastern Daylight Time (UTC + 11 hours) on Tuesday 25 January 2022.

Analysts and investors can register for the briefing at <a href="https://s1.c-conf.com/diamondpass/10018976-dsm33.html">https://s1.c-conf.com/diamondpass/10018976-dsm33.html</a>

An audio webcast will be available live and after the event on St Barbara's website at <a href="stbarbara.com.au/investors/webcast/">stbarbara.com.au/investors/webcast/</a> or by <a href="clicking here">clicking here</a>. The audio webcast is 'listen only' and does not enable questions.

#### For more information

#### **Investor Relations**

Chris Maitland Head of Investor Relations

T: +61 3 8660 1914 M: +61 477 120 070 Kasun Liyanaarachchi Manager Investor Relations

T: +61 8 9380 7854 M: +61 499 538 252

#### **Media Relations**

Justine Fisher
Head of People, Communication & Corporate Affairs
M: +61 416 196 403

#### Authorised by

Craig Jetson

Managing Director & CEO





Q2 December FY22 Quarterly Presentation

Craig Jetson
Managing Director and CEO
25 January 2022

## **Disclaimer**

This presentation has been prepared by St Barbara Limited ("Company"). The material contained in this presentation is for information purposes only. This presentation is not an offer or invitation for subscription or purchase of, or a recommendation in relation to, securities in the Company and neither this presentation nor anything contained in it shall form the basis of any contract or commitment.

This presentation may contain forward-looking statements that are subject to risk factors associated with exploring for, developing, mining, processing and the sale of gold. Forward-looking statements include those containing such words as anticipate, estimates, forecasts, should, will, expects, plans or similar expressions. Such forward-looking statements are not guarantees of future performance and involve known and unknown risks, uncertainties, assumptions and other important factors, many of which are beyond the control of the Company, and which could cause actual results or trends to differ materially from those expressed in this presentation. Actual results may vary from the information in this presentation. The Company does not make, and this presentation should not be relied upon as, any representation or warranty as to the accuracy, or reasonableness, of such statements or assumptions. Investors are cautioned not to place undue reliance on such statements.

This presentation has been prepared by the Company based on information available to it, including information from third parties, and has not been independently verified. No representation or warranty, express or implied, is made as to the fairness, accuracy or completeness of the information or opinions contained in this presentation. To the maximum extent permitted by law, neither the Company, their directors, employees or agents, advisers, nor any other person accepts any liability, including, without limitation, any liability arising from fault or negligence on the part of any of them or any other person, for any loss arising from the use of this presentation or its contents or otherwise arising in connection with it.

Non-IFRS financial information: We supplement our financial information reporting determined under International Financial Reporting Standards ("IFRS") with certain non-IFRS financial measures, including cash operating costs. Details of these are set out in the Supplement.

Financial figures are in Australian dollars unless otherwise noted. Financial year is 1 July to 30 June. This presentation is not audited.

#### Mineral Resources and Ore Reserves reporting

Any information in this presentation that relates to St Barbara Mineral Resources or Ore Reserves estimates (other than Tower Hill Mineral Resource estimates) has been extracted from the ASX announcement released by St Barbara entitled "Ore Reserves and Mineral Resources Statements 30 June 2021" dated 26 August 2021 which is available to view on <a href="https://www.stbarbara.com.au">www.stbarbara.com.au</a> and <a href="https://www.stbarbara.com.au">www.stbarbara.com.au</a> an

Any information in this presentation that relates to Bardoc Gold Project Mineral Resource and Ore Reserve estimates has been extracted from the ASX announcement jointly released by St Barbara and Bardoc entitled "St Barbara to acquire Bardoc Gold via Board recommended scheme of arrangement" dated 20 December 2021 which is available to view on www.stbarbara.com.au and www.asx.com.au.

Any information in this presentation that relates to Tower Hill Mineral Resource estimates has been extracted from the ASX announcement released by St Barbara entitled "Strategic acquisition of Bardoc accelerates Leonora Province Plan" dated 20 December 2021 which is available to view on <a href="https://www.stbarbara.com.au">www.stbarbara.com.au</a> and <a href="https://www.stbarbara.com.au">www.stbarbara.com.au</a>.

St Barbara confirms that it is not aware of any new information or data that materially affects the information included in the announcements referred to above (Original Announcements) and that all material assumptions and technical parameters underpinning the Mineral Resources and Ore Reserves estimates in the Original Announcements continue to apply and have not materially changed. St Barbara confirms that the form and context in which the Competent Person's findings are presented have not been materially modified from the Original Announcements.

Full details of recent exploration results in ASX release 25 January 2022 'Q2 December FY22 Quarterly Report.

Australian Securities Exchange (ASX) Listing code "SBM" American Depositary Receipts (ADR OTC code "STBMY") through BNY Mellon, www.adrbnymellon.com/dr profile.jsp?cusip=852278100



## **Acknowledgement of Country**

We at St Barbara acknowledge the First Nations people of the ancestral lands on which we operate in Australia, Canada and Papua New Guinea. We pay our respects to all First Nations people, and to Elders past, present, and emerging.

We recognise the unique cultural heritage, beliefs and connection to these lands, waters and communities held by First Nations people. We also recognise the importance of the continued protection and preservation of cultural, spiritual and educational practices.

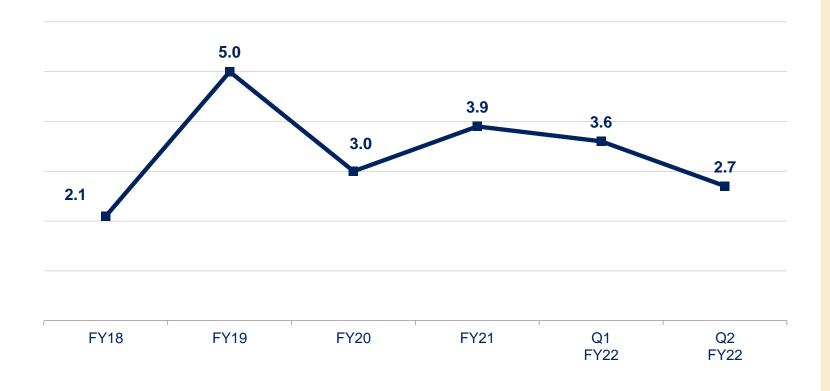
Because we value treating all people with respect, we are committed to building successful and mutually beneficial relationships with the First Nations peoples throughout our areas of operation.





# **Safety always**

#### TOTAL RECORDABLE INJURY FREQUENCY RATE (TRIFR)1





## Safety Always

Zero harm is always our target. Zero harm to all people as we responsibly operate our assets to their full potential. This focus on safety guides everything we do.



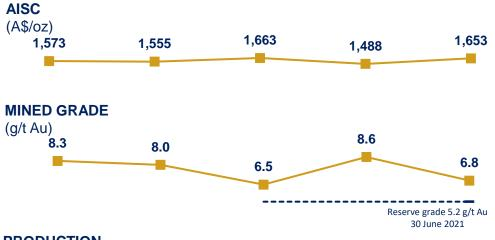
## **Key achievements Q2 FY22**

- Group gold production steady at 65,523 oz
- All-in Sustaining Costs<sup>1</sup> of A\$1,587/oz
- Realised gold price A\$2,423 with margin of A\$836 per oz
- Leonora Province Plan progress
  - 600koz increase to Tower Hill Mineral Resources
  - Planning processing plant expansion
  - Planned acquisition of Bardoc Gold
  - Potential new mining front at Old Gwalia South
- Simberi DSTP<sup>2</sup> complete



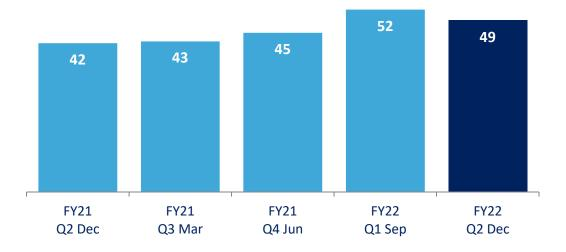
All-in Sustaining Costs (AISC) are a non-IFRS measure. Please refer to the slide in the supplement for more detail
 Deep-Sea Tailings Placement

## **Leonora Q2 FY22 Results**



#### **PRODUCTION**

(koz)



## **Sustained strong production**

- Mill throughput up 14%
- Milled grade impacted by fall of ground
- New jumbo development drills to deliver accelerated development in H2
- Lower gold production raised AISC

#### **FY22 Guidance**

- Production of between 180 to 200koz
- AISC of A\$1,605 to A\$1,720/oz
- Sustaining capex of A\$65 to A\$75M
- Growth capex of A\$10 to A\$15M (previously A\$15 to A\$20 M)



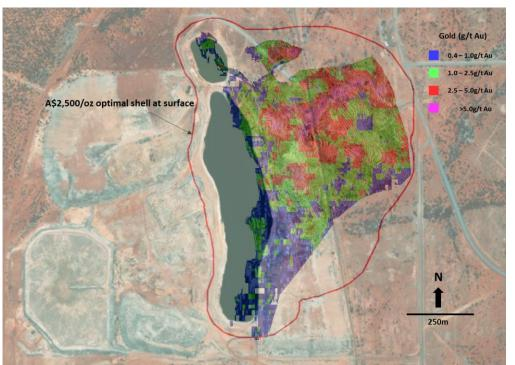
# **Accelerating Leonora Province Plan**

- 1. Tower Hill 600koz increase in mineral resources
- 2. Expanding processing plant from 1.4 to 2.1mtpa
- 3. Installing refractory processing capability
- 4. Planned acquisition of Bardoc Gold
  - Two mines ready to be developed
  - Supported by rail and road infrastructure
- 5. Near Leonora exploration
  - Potential new shallow mining front Old Gwalia South
  - Drilling underway targeting maiden Mineral Resource at Trevor Bore Q4 FY22

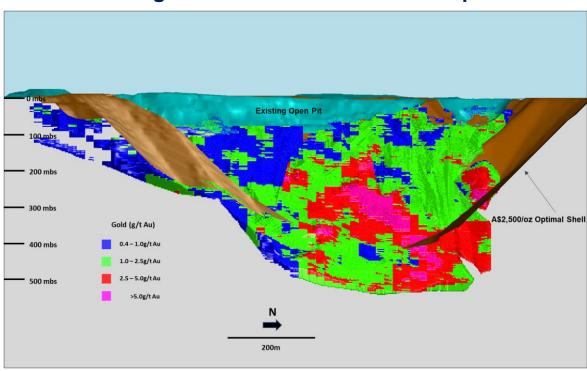


# **Tower Hill grows Mineral Resource by 600koz**

## Plan view of Tower Hill deposit



## **Long section view of Tower Hill deposit**

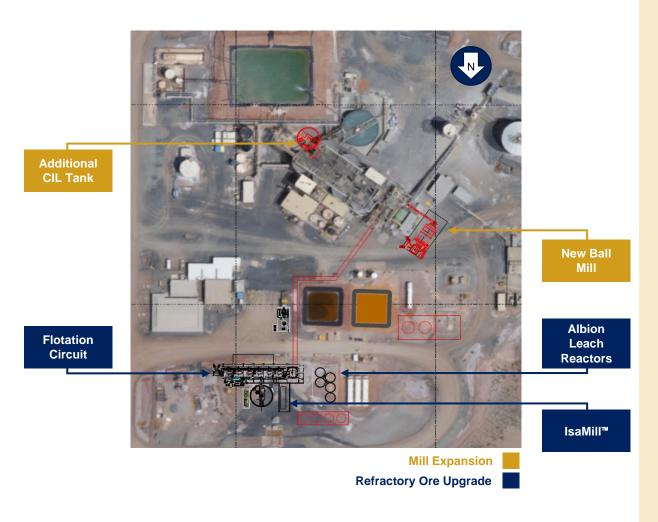


Change in Indicated and Inferred Mineral Resource	Million Tonnes	Grade (g/t)	Million Ounces
Previous Tower Hill Underground (as at 30 June 2021)	5.1	3.8	0.6
Current Tower Hill Open Pit	21.0	1.8	1.2
Variance	16.0	1.2	0.6

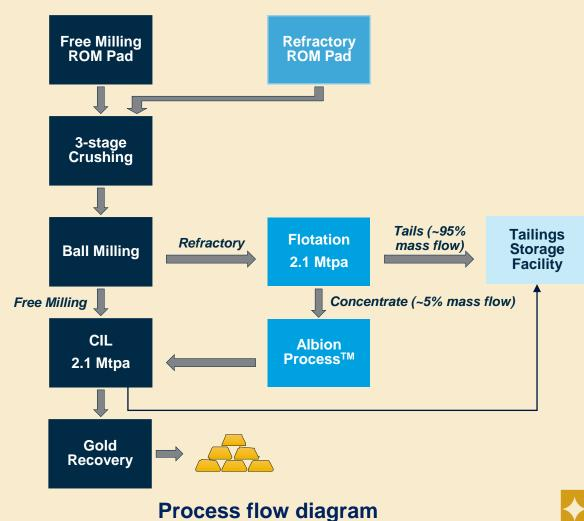


## Creating a unique processing hub

Increasing processing capacity to 2.1Mtpa and adding refractory capacity



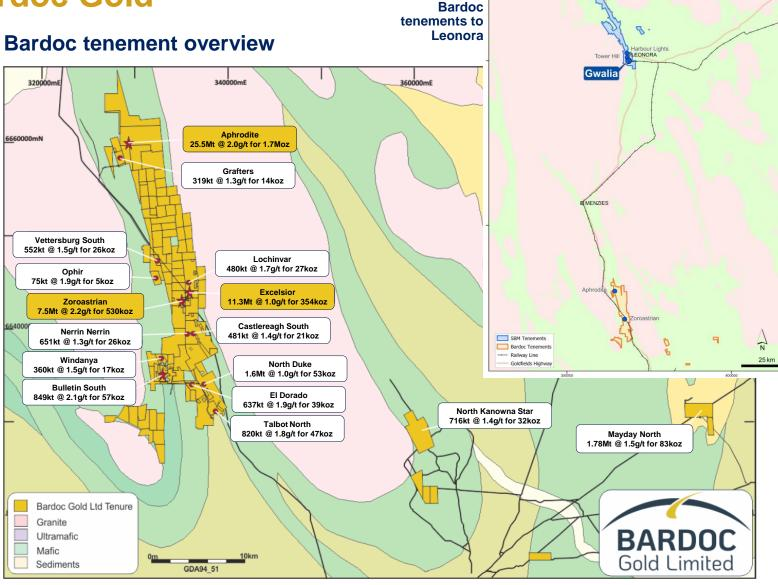
Leonora processing plant layout



## Planned acquisition of Bardoc Gold<sup>1</sup>

#### **About Bardoc Gold**

- 3.1Moz Mineral Resources & 1.0Moz Ore Reserves<sup>1</sup>
- Large contiguous tenement package of 40 tenements covering an area of 447km<sup>2</sup>, located ~180km south of Leonora by rail
- Aphrodite and Zoroastrian higher grade deposits ready for development
- Synergies to be achieved by delivering Bardoc ore to the Leonora process plant via adjacent rail line



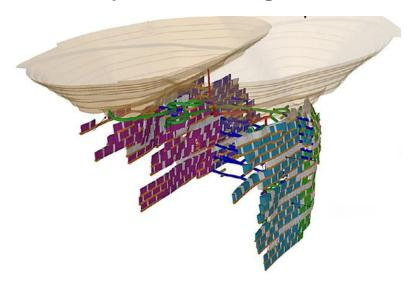
Railway from



## Two new underground mines ready to be developed

## Zoroastrian underground mine

#### **Aphrodite underground mine**



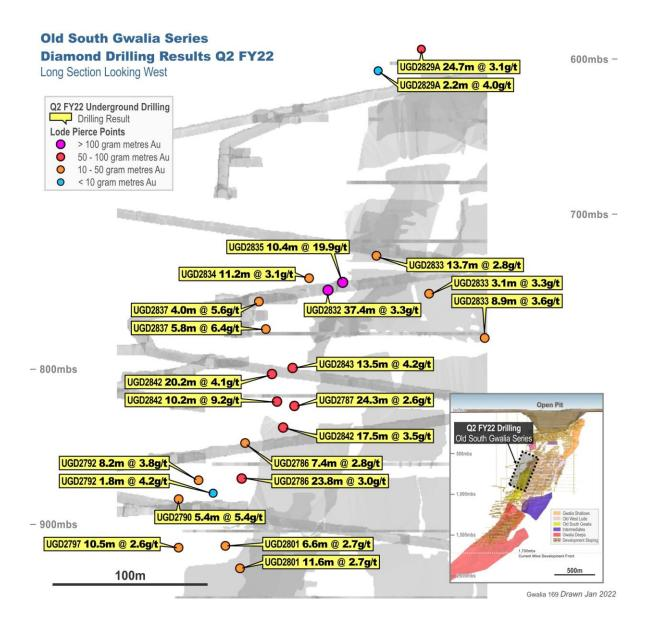
Total Mineral Resources <sup>1</sup>	1.6Mt @ 4.0 g/t Au	6.7Mt @ 3.6 g/t Au
Capital cost to develop <sup>2</sup>	Estimated A\$15M	Estimated A\$30M
Ore type	Free-mill	Refractory
Mining method	Longhole open stoping	Longhole open stoping
Targeted construction commencement <sup>3</sup>	Q4 FY23	Q1 FY24
Targeted first production <sup>3</sup>	H2 FY24	H1 FY25
Permitting	Mining Proposal and Closure Plan Approved Mining Proposal and Closure Plan	

All Bardoc Gold estimates of mineral resources and ore reserves referable to joint Bardoc Gold/St Barbara ASX announcement of 20 December 2021 titled "St Barbara to acquire Bardoc Gold via Board recommended scheme of



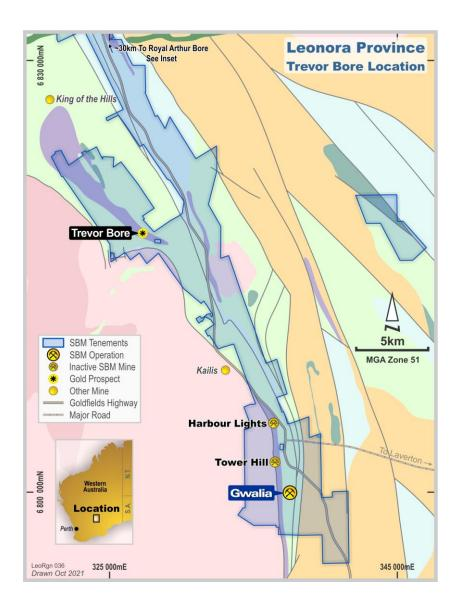
Preliminary estimate only, to be the subject of detailed analysis as part of proposed Leonora Province Plan Pre-Feasibility study Development of and target dates relating to Aphrodite and Zoroastrian are subject to implementation of the Bardoc scheme of arrangement

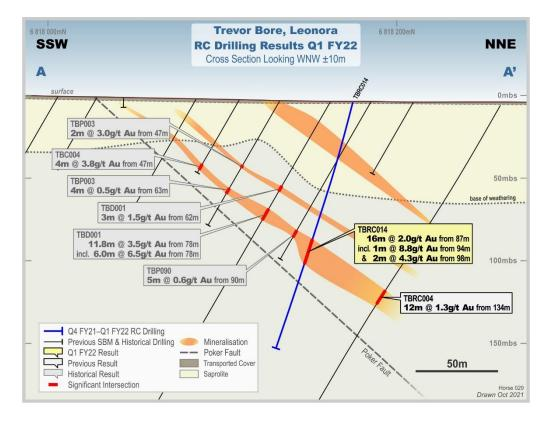
# Potential new shallower mining front





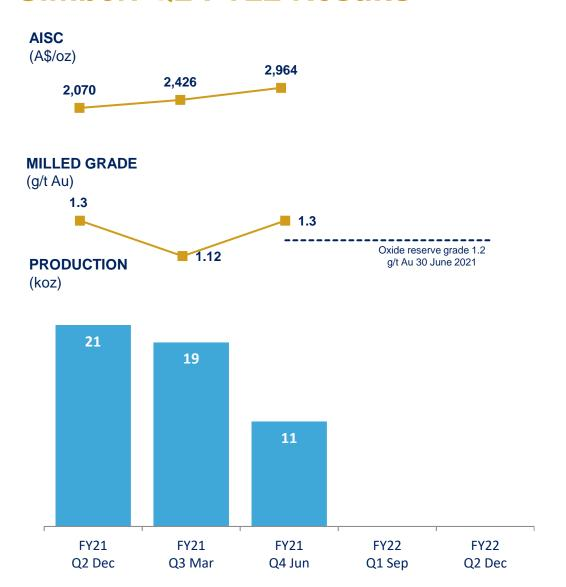
# Aspiration - New open pit Trevor Bore by 2024







## Simberi Q2 FY22 Results



## **Production recommenced in January**

- DSTP replacement completed
- 130kt oxide ore stockpile built
- Multiple process plant upgrades completed
- New mine plan
  - Targeting high grade near term
  - Batching oxide, transitional and sulphide ore
- On track to meet the bottom end of guidance

#### **FY22 Guidance**

- Production of between 60 to 70koz
- AISC of A\$1,600 to A\$1,850/oz<sup>1</sup> (previously A\$2,465 to A\$2,650/oz<sup>2)</sup>
- Sustaining capex of A\$5 to A\$10M (previously A\$15 to A\$20M)
- Growth capex of A\$35 to A\$45M (previously A\$25 to A\$35M)
- US\$1,150 to US\$1,330 per ounce at AUD/USD of 0.72
- US\$1,850 to US\$1,990 per ounce at AUD/USD of 0.75



## **Sulphide Project progresses**



- Social and Environmental Impact Statement review has been completed by the Conservation and Environmental Protection Authority
- Procurement of long lead items underway
- Increased size of execution planning team to ensure rapid project execution following anticipated approval of investment decision

- Front End, Engineering and Design work expected to be completed and submitted to Board for final investment decision
- First sulphide ore expected



## **Atlantic Q2 FY22 Results**





## New block model and mine plan developed

- Block model underperformance corrected with new mine plan
- Two significant rainfall events impacting mining
- Delay in obtaining routine waste rock permitting has postponed access to higher grade Phase 3 ore until FY23
- FY22 production expected to be between 55 65koz

#### **FY22 Guidance**

- Production of between 55 to 65koz (previously 65 to 85koz)
- AISC of A\$1,650 to A\$1,850/oz<sup>1</sup> (previously A\$1,305 to A\$1,515/oz<sup>2</sup>)
- Sustaining capex of A\$10 to A\$15M (previously A\$15 to A\$20M)
- Growth capex of A\$20 to A\$30M (previously A\$30 to A\$40M)



<sup>1.</sup> C\$1,500 to C\$1,685 per ounce at AUD/CAD of 0.91 2. C\$1,240 to C\$1,440 per ounce at AUD/CAD of 0.95

# **Atlantic growth projects**

## **Beaver Dam Project**

- Board endorsed feasibility study in December 2021
- Information Request Round 2 submission made to Impact Assessment Agency of Canada in October 2021
- Environmental Impact Statement (EIS) approval envisaged by September 2022

#### Fifteen Mile Stream Project

- Target completion of feasibility study in Q1 September FY23
- Environmental sampling and modelling is underway in response to the IRs that were received as part of the FMS EIS.



# **Delivering St Barbara's transformation**



Planned Bardoc acquisition announced

**Discovered new mining front - Old Gwalia South** 

Plans to expand Leonora processing plant

**Advancing Tower Hill, Harbour Lights and Trevor Bore** 

Simberi back in production



# Supplementary slides



# Consolidated production, costs and guidance summary

Production Summary Consolidated		Q2 Dec FY21	Q3 Mar FY21	Q4 Jun FY21	Year FY21	Q1 Sep FY22	Q2 Dec FY22	Guidance FY22
St Barbara's financial year 1 July to 30 June	is	Qtr to 31 Dec 2020	Qtr to 31 Mar 2021	Qtr to 30 Jun 2021	Year to 30 June 2021	Qtr to 30 Sep 2021	Qtr to 31 Dec 2021	Year to 30 June 2022
Production								
Atlantic	OZ	26,693	20,606	26,718	101,243	15,243	16,887	55 to 65 koz
Leonora	OZ	42,198	42,716	45,157	152,696	51,757	48,637	180 to 200 koz
Simberi	OZ	20,779	18,981	10,824	73,723	-	-	60 to 70 koz
Consolidated	oz	89,670	82,303	82,698	327,662	67,000	65,523	305 to 335 koz
Mined Grade								
Atlantic	g/t	0.91	0.71	0.91	0.88	0.63	0.76	n/a
Leonora	g/t	8.3	8.0	6.5	7.6	8.6	7.7	n/a
Simberi	g/t	1.49	1.33	1.47	1.35	1.41	1.29	n/a
<b>Total Cash Operating</b>	Costs							
Atlantic	A\$/oz	736	903	769	761	1,188	1,234	n/a
Leonora	A\$/oz	1,037	1,047	1,274	1,185	1,033	1,164	n/a
Simberi	A\$/oz	1817	2,032	2,835	1,912	-	-	n/a
Consolidated	A\$/oz	1,128	1,237	1,314	1,218	1,071	1,184	n/a
All-In Sustaining Cos	t							
Atlantic	A\$/oz	999	1,128	1,011	1,027	1,504	1,396	1,650 to 1,850 <sup>1</sup>
Leonora	A\$/oz	1,573	1,555	1,663	1,744	1,488	1,653	1,605 to 1,720
Simberi	A\$/oz	2,070	2,426	2,964	2,162		-	1,600 to 1,850 <sup>2</sup>
Consolidated	A\$/oz	1,517	1,649	1,623	1,616	1,492	1,587	1,650 to 1,815



# Hedging summary as at 31 December 2021

Financial Year	Volume Ounces	Price \$/oz	Туре	Delivery	Delivery schedule
Jan 22 to Dec 22	48,010	C\$2,050	European call options	Jan 2022 to Dec 2022	Monthly
Jan 22 to Jun 22	60,000	A\$2,465	Forwards	Jan 2022 to Jun 2022	Monthly



# **FY22 Guidance**

Operation	Production (koz)	AISC (A\$/oz)		Capex (\$AM)
			Sustaining	Growth
Atlantic Operations	55 – 65	1,650 - 1,850 <sup>1</sup>	10 – 15	20 – 30
Leonora Operations	180 – 200	1,605 – 1,720	65 – 75	10 – 15
Simberi Operations	60 – 70	1,600 – 1,8502	5 – 10	35 – 45
Consolidated	305 – 335	1,650 – 1,815	80 – 100	65 – 90

<sup>1.</sup> C\$1,500 to C\$1,685 per ounce at AUD/CAD of 0.91



<sup>2.</sup> US\$1,150 to US\$1,330 per ounce at AUD/USD of 0.72

## **Competent persons statement**

#### **Exploration Results**

The information in this presentation that relates to Exploration Results is based on information compiled by Dr Roger Mustard, who is a Member of The Australasian Institute of Mining and Metallurgy. Dr Mustard is a full-time employee of St Barbara and has sufficient experience relevant to the style of mineralisation and type of deposit under consideration and to the activity which he is undertaking to qualify as a Competent Person as defined in the 2012 Edition of the 'Australasian Code for Reporting of Exploration Results, Mineral Resources and Ore Reserves'. Dr Mustard consents to the inclusion in the report of the matters based on his information in the form and context in which it appears.

#### **Non-IFRS** measures

We supplement our financial information reporting determined under International Financial Reporting Standards (IFRS) with certain non-IFRS financial measures, including cash operating costs. We believe that these measures provide meaningful information to assist management, investors and analysts in understanding our financial results and assessing our prospects for future performance.

All-In Sustaining Cost (AISC)	All-In Sustaining Cost is based on Cash Operating Costs, and adds items relevant to sustaining production. It includes some, but not all, of the components identified in World Gold Council's Guidance Note on Non-GAAP Metrics - All-In Sustaining Costs and All-In Costs (June 2013). Refer most recent quarterly report available at <a href="mailto:stationarrows-note-note-note-note-note-note-note-note&lt;/th&gt;&lt;/tr&gt;&lt;tr&gt;&lt;th&gt;Cash contribution&lt;/th&gt;&lt;th&gt;Cash flow from operations before finance costs, refer reconciliation of cash movement in the most recent quarterly report available at &lt;a href=" mailto:stbarbara.com.au"="">stbarbara.com.au</a>
Cash operating costs	Calculated according to common mining industry practice using The Gold Institute (USA) Production Cost Standard (1999 revision). Refer most recent quarterly report available at <a href="mailto:standard">stbarbara.com.au</a> for example



# **Investor Relations enquiries**

#### **Chris Maitland**

**Head of Investor Relations** 

T: +61 3 8660 1914

M: +61 477 120 070

E: info@stbarbara.com.au

#### **Scheduled ASX Announcements**

23 February 2022 FY22 Half Year Financial Report



