

Noosa Mining Conference Panoramic Resources Limited

Victor Rajasooriar, Managing Director and CEO

22 July 2022

IMPORTANT NOTICE AND DISCLAIMER

This Presentation contains summary information about the Company and its activities which is current as at the date of this Presentation. The information in this Presentation is of a general nature and does not purport to be complete nor does it contain all the information which a prospective investor may require in evaluating a possible investment in the Company or that would be required in a prospectus or product disclosure statement prepared in accordance with the requirements of the Corporations Act.

The historical information in this Presentation is, or is based upon, information that has been released to the Australian Securities Exchange (ASX). This Presentation should be read in conjunction with the Company's other periodic and continuous disclosure announcements lodged with the ASX, which are available at www.asx.com.au.

Forward-looking statements and forecasts

This Presentation contains certain "forward-looking statements" and comments about future matters. Forward-looking statements can generally be identified by the use of forward-looking words such as, "expect", "anticipate", "likely", "intend", "should", "could", "may", "predict", "plan", "propose", "will", "believe", "forecast", "estimate", "target" "outlook", "guidance" and other similar expressions within the meaning of securities laws of applicable jurisdictions. Indications of, and guidance or outlook on, future earnings or financial position or performance are also forward-looking statements. You are cautioned not to place undue reliance on forward-looking statements. Any such statements, opinions and estimates in this Presentation speak only as of the date hereof and are based on assumptions and contingencies subject to change without notice, as are statements about market and industry trends, projections, guidance and estimates. Forward-looking statements are provided as a general guide only. The forward-looking statements contained in this Presentation are not indications, guarantees or predictions of future performance and involve known and unknown risks and uncertainties and other factors, many of which are beyond the control of the Company, and may involve significant elements of subjective judgement and assumptions as to future events which may or may not be correct.

There can be no assurance that actual outcomes will not differ materially from these forward-looking statements. A number of important factors could cause actual results or performance to differ materially from the forward-looking statements. The forward-looking statements are based on information available to the Company as at the date of this Presentation.

Except as required by law or regulation (including the ASX Listing Rules), the Company undertakes no obligation to supplement, revise or update forward-looking statements or to publish prospective financial information in the future, regardless of whether new information, future events or results or other factors affect the information contained in this Presentation.

Not financial product advice: This presentation is not financial product, investment advice or a recommendation to acquire the Company securities and has been prepared without taking into account the objectives, financial situation or needs of individuals. Before making an investment decision prospective investors should consider the appropriateness of the information having regard to their own objectives, financial situation and needs, and seek legal, taxation and financial advice appropriate to their jurisdiction and circumstances. The Company is not licensed to provide financial product advice in respect of its securities or any other financial products. Cooling off rights do not apply to the acquisition of the Company securities. The Company assumes that the recipient is capable of making its own independent assessment, without reliance on this document, of the information and any potential investment and will conduct its own investigation.

Disclaimer: The Company and its related bodies corporate and each of their respective directors, agents, officers, employees and advisers expressly disclaim, to the maximum extent permitted by law, all liabilities (however caused, including negligence) in respect of, make no representations regarding, and take no responsibility for, any part of this presentation and make no representation or warranty as to the currency, accuracy, reliability or completeness of any information, statements, opinions, conclusions or representations contained in this presentation. In particular, this presentation does not constitute, and shall not be relied upon as, a promise, representation, warranty or guarantee as to the past, present or the future performance of the Company.



CORPORATE **OVERVIEW** PANORAMIC RESOURCES LTD

Share price performance



Experienced Board and Management Team



NICHOLAS CERNOTTA Non-Executive Chair



PETER SULLIVAN
Non-Executive Director



VICTOR RAJASOORIAR Managing Director & CEO



REBECCA HAYWARD

Non-Executive Director



GILLIAN SWABY Non-Executive Director

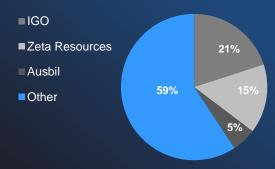


GRANT DYKER Chief Financial Officer

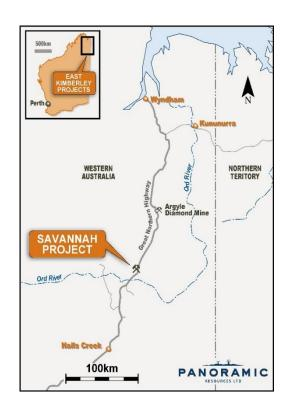
Capital structure	Current*
Shares on Issue	2,051m
Options on Issue	28.5m
Share Price	A\$0.185
Market Capitalisation	A\$380m
Cash (30 June 2022)	A\$22m
Debt Drawn (30 June 2022)	US\$30m
Undrawn & Available Debt Facility (30 June 2022)	US\$15m
Enterprise Value	A\$400m

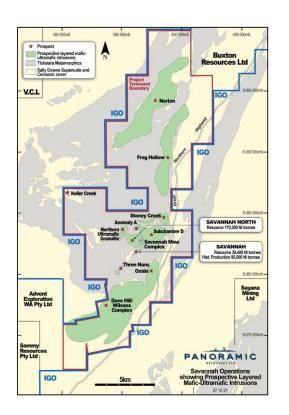
*As at 21/07/22

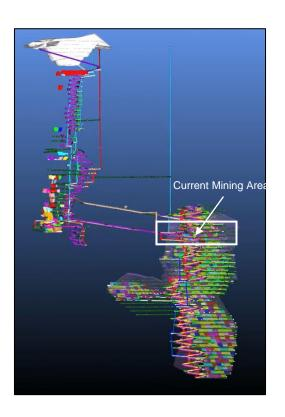
Shareholder composition



SAVANNAH NICKEL-COPPER-COBALT PROJECT









MINE LAYOUT (also available at https://panoramicresources.com/savannah-project/)





PATHWAY TO RESTART COMPLETE

- Detailed feasibility study completed in April 2021
- Contractor mining and processing strategy executed
- Meaningful improvement in nickel price outlook
- Infrastructure well maintained and all permits in place
- US\$45M debt financing secured with US\$30M drawn
- Offtake agreement secured until February 2028

Trafigura Finance facilities3

- Secured US\$45m loan/revolving credit facilities
- No penalty for voluntary or early repayments
- No mandatory hedging
- Interest only payments until Sept 2022

Trafigura Offtake agreement³

- 100% Savannah production
- Five-year offtake from 2023 2028
- Commences at end of Jinchuan offtake
- Attractive payabilities

KEY HIGHLIGHTS

Average Ni production	9,072t p.a.
Average Cu production	4,683t p.a.
Average Co production	676t p.a.
Life of Mine	12 years
All-in Cost ¹	A\$6.36/lb Ni
Pre-tax cashflow ²	A\$610M
Pre-tax NPV ₈ ²	A\$353M

LOM Metrics

Annual production: ~15,000tpa (NiEq)

Grade: 1.8% (NiEq)



^{1.} All-in costs (AIC) are inclusive of all site and transport operating costs, capital costs, royalties, and net of by-product credits, but exclusive of corporate, funding and exploration costs

^{2.} Calculated using Base Case pricing of (US\$16,055/t Ni, US\$8,750/t Cu, US\$50,692/t Co) and AUD:USD rate of 0.76

RAMP-UP BUILDING MOMENTUM

- First year of operational restart successfully navigated
- Not without its challenges reduced labour availability, cost inflation and COVID-19 related border closures
- Four shipments completed in FY22 (41kt of wet concentrate)
- Commercial production declared from 1 April 2022
- Ramp up continues in FY23 and targeting achievement of nameplate capacity in FY24
- Production and cost guidance for FY23 as follows:

Metric	Guidance / Assumption
Nickel in concentrate production	6,600 – 7,100t
Copper in concentrate production	4,100 – 4,500t
Cobalt in concentrate production	400 – 500t
C1 cost per pound of payable nickel	\$7.30 – \$8.30/lb
Sustaining Mine Development	\$20 – 28M
Capital and Growth Expenditure	\$14 – 18M

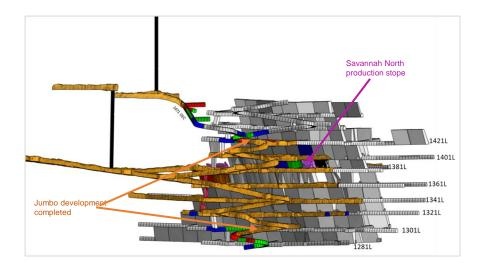






MINING OPERATIONS

- June quarter saw an increase in ore tonnes of 8% compared to March quarter
- Current labour outlook:
 - Employees now flying through Perth and Darwin
 - Underground mining workforce (Barminco) availability ~95% of budget
 - Attracting experienced underground personnel is still a challenge, but conditions improving
 - New entrants in other roles coming through
 - Recruitment of fitters from the eastern states increasing
- Additional resources focusing on safety, supervision and quality of work
- Paste plant, chiller and other infrastructure working well
- Second Savannah North stope paste filled (1381 L) paves the way to open additional stopes in 1381, 1361, and 1401 (above and below)
- All equipment on site to meet FY23 budget







Paste plant operational

6MW Chiller Plant



PROCESSING OPERATIONS

- June quarter 2022 ore milled 15% lower than March quarter
 - Power interruptions to site (now rectified)
 - Planned processing plant shutdown completed
- Approximately 14,079 dmt of concentrate produced during the June quarter containing
 - 1,009t of nickel, 547t of copper and 71t of cobalt
 - Concentrate being produced @ 7% to 7.5% nickel in accordance with plan
- Nickel recovery averaged 76.1% an improvement over March quarter
- Processing workforce (Primero) availability ~98% of budget
- Approximately 11 shipments planned for FY23



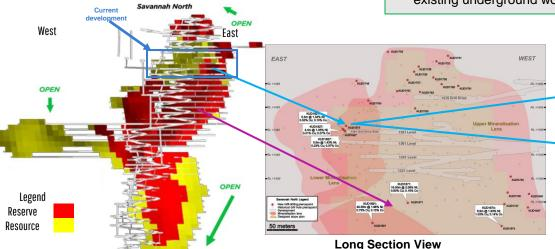


SAVANNAH NORTH EXPLORATION UPSIDE

- A significant Inferred Resource sits adjacent to the current Ore Reserve and in close proximity to the planned underground workings
- Priority areas to increase the Savannah North Resource and Reserve are:
 - 1. Upper Zone up plunge to the east Completed
 - 2. Upper Zone down plunge to the north-west *Underway*
 - 3. Lower Zone down plunge to the north **FY23+**

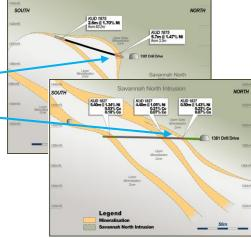
Savannah North Reserves* 90,100t Ni 40,400t Cu 6,400t Co

Savannah North Resources* 170,300t Ni 71,100t Cu 11,600t Co



New Nickel Zone Confirmed

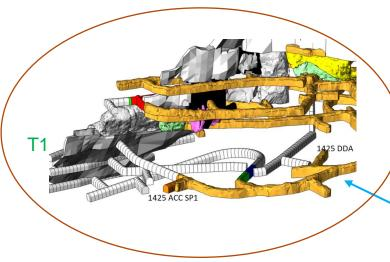
- New zone of semi-massive sulphide mineralisation intersected during in-fill drilling (lower mineralisation lens)
- Discovery hole returns 5.7m @ 1.47% Ni, 0.63% Cu and 0.07% Co from 3.3m with grades similar to the overall Savannah Mineral Resource
- New splay proximal to the eastern zone of the Upper Mineralisation Lens at Savannah North in an area close to existing underground workings

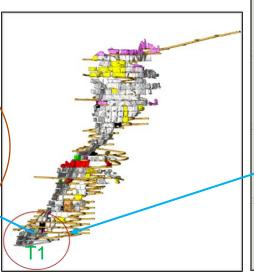


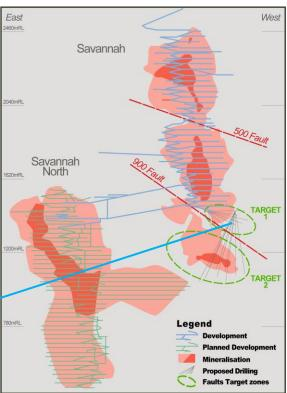
Cross Section View

AND AT SAVANNAH ...THERE'S MORE TO COME

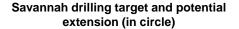
- Inferred Resource sits below the current underground workings of Savannah
- This area was undrilled due to mine life coming to an end in 2016 and the depressed nickel price
- Area now dewatered, developed and two drilling platforms established (1425 Acc SP1 & 1425 DDA)
- Priority areas targeted to increase Savannah Resource and Reserve base:
 - 1. T1 (Savannah above the 900 fault) *underway*
 - 2. T2 (Savannah below the 900 fault) planned H1 FY23





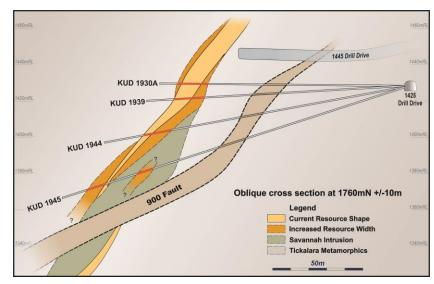


Savannah potential mine design extension



FIRST DRILLING PROGRAM AT SAVANNAH DELIVERS

- Initial four holes significantly better than predicted at:
 - 10.30m @ 1.29% Ni; 0.97% Cu; 0.06% Co from 128m in KUD1930A
 - 9.20m @ 1.24% Ni; 1.45% Cu; 0.07% Co from 121.3m in KUD1939
 - 15.15m @ 2.10% Ni; 1.35% Cu; 0.11% Co from 142.55m in KUD1944
 - 12.10m @ 1.45% Ni; 0.64% Cu; 0.07% Co from 189m in KUD1945
- Drilling program continues at Savannah with a second drill rig focused on this area





KUD 1944



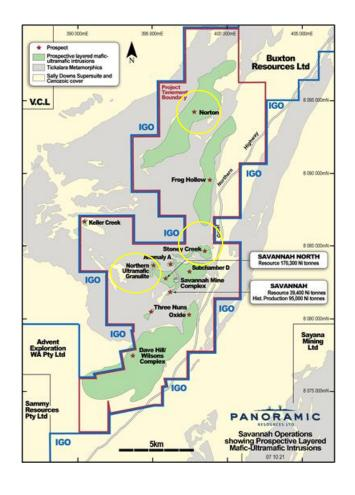
Savannah cross sectional view

SURFACE EXPLORATION

- Regional targets outside of the immediate Savannah area include:
 - Stoney Creek drilling completed, awaiting assays in the September quarter 2022 and downhole EM crews H2 FY23
 - Follow up of Northern Ultramafic Granulite drilling completed, awaiting assays in the September quarter 2022 and downhole EM crews H2 FY23
 - Norton land access agreement completed, with heritage survey scheduled for H1 FY23



Surface drilling on the Stoney Creek prospect at Savannah Nickel Mine May 2022



BUILDING A BUSINESS FOCUSSED ON SUSTAINABILITY

Seeking to improve sustainability in production

- Reduction of carbon footprint is a key opportunity for the business to improve its sustainability performance (20ML of diesel consumed per year – relatively small but opportunity to reduce)
- Renewable energy using a solar farm with battery back-up is being investigated
 - Working with Pacific Energy
 - Solar farm location adjacent to processing plant (13.2MW)
 - Initial study expected H2 FY23
- Also investigating utilising an EV fleet underground
 - Can improve health, safety, sustainability and costs outcomes
 - Barminco part of the Electric Mine Consortium
 - Phase 1 (Year 1) to Phase 3 (year 3+) projects underway

Phase 1 (Year 1) 10 Light Vehicles and 2 ITs or Ancillary Charging Infrastructure (Fast Charging and

Electrical Infrastructure - KV Backbone

Opportunistic Charging)

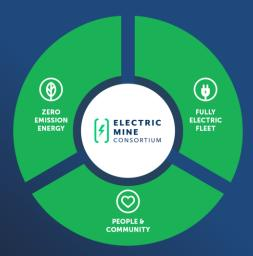


Phase 2 (Year 2-3)

20 Light Vehicles, Drills, charge up, shotcrete and Agitator

Charging Infrastructure (Fast Charging and Opportunistic Charging)

Electrical Infrastructure - KV Backbone review



Phase 3 (Year 3+)

Additional Light Vehicles and Ancillary Equipment

Integration of Heavy BEV - Truck and Loaders

Charging Infrastructure (Fast Charging and Opportunistic Charging)

Electrical Infrastructure review and upgrade





BUILDING A BUSINESS FOCUSSED ON SUSTAINABILITY

Making communities stronger through our business activities

- Supporting community programs in the East Kimberley region
- 'Bridge the Gap' rural education partnership with Teach Learn Grow
- Focussing on local employment within the community
- Royalties to Traditional Owners of \$14M+ since mining commenced



TLG exercise at Wyndham high school



Traditional smoking ceremony for operational restart





SUMMARY AND OUTLOOK

Safe restart of Savannah operations completed, backed by significant body of preparatory work to de-risk

Offtake agreements in place until 2028 with financing package and strong balance sheet

Focus on safe ramp-up of operations throughout FY23 with steady state production in FY24

LOM¹ All-in Cost² A\$6.87/lb Ni provides significant leverage to the demand outlook for nickel

Attractive financial outcomes at June 2022 commodity prices² including NPV₈ of \$1.2 billion and \$1.8 billion in cashflow

High quality, cash generative nickel sulphide asset with 12 year mine life and near mine Resource extension potential

... Right time, right place, right commodity





APPENDICES

SAVANNAH PROJECT MINERAL RESOURCE ESTIMATE

Resource	Date	Metal	JORC Compliance	Measured		Indicated		Inferred		Total		Metal
				Tonnes	(%)	Tonnes	(%)	Tonnes	(%)	Tonnes	(%)	Tonnes
Savannah (above 900F)	Apr 20	Nickel	2012	1,010,000	1.44	565,000	1.77	-	-	1,575,000	1.56	24,500
		Copper			0.80		1.44				1.03	16,200
		Cobalt			0.07		0.08				0.07	1,200
Savannah (below 900F)	Jun 15	Nickel	2012	-	-	780,000	1.64	125,000	1.72	905,000	1.65	14,900
		Copper			-		0.76		0.75	-	0.76	6,900
		Cobalt			-		0.10		0.09	-	0.10	900
Savannah North (Upper)	Apr 20	Nickel	2012	1,840,000	1.48	3,050,000	1.43	1,544,000	1.25	6,434,000	1.40	90,100
		Copper			0.66		0.57		0.42		0.56	35,900
		Cobalt			0.10		0.10		0.07		0.09	6,100
Savannah North (Lower)	Apr 20	Nickel	2012	-	-	2,654,000	1.84	958,000	1.67	3,612,000	1.79	64,800
		Copper			-		0.90		0.73		0.85	30,800
		Cobalt			-		0.13		O.11		0.12	4,500
Savannah North (Other)	Apr 20	Nickel	2012	46,000	1.71	414,000	1.34	470,000	1.93	930,000	1.66	15,400
		Copper			0.49		0.48		0.46		0.47	4,400
		Cobalt			0.12		0.09		0.12		O.11	1,000
Total		Nickel								13,456,000	1.56	209,800
		Copper									0.70	94,200
		Cobalt									0.10	13,700



SAVANNAH PROJECT MINERAL RESOURCE ESTIMATE

Qualifying Statements and Notes:

Refer to ASX announcement dated 7 May 2020 covering the Savannah Project May 2020 Mineral Resource update for detailed assumptions and estimation methodologies.

Figures have been rounded and therefore may not add up exactly to the reported totals.

All Mineral Resources are inclusive of Ore Reserves.

Mineral Resource cut-off grade is 0.50% Ni.

Cross references to previous Company ASX announcements:

Savannah (above 900F) – refer to ASX announcement of 30 September 2019, titled "Mineral Resources and Ore Reserves at 30 June 2019" Savannah (below 900F) – refer to ASX announcement of 30 September 2015, titled "Mineral Resources and Ore Reserves at 30 June 2015" Savannah North – refer to ASX announcement of 24 August 2016, titled "Major Resource Upgrade for Savannah North"

No New Information or Data

The Mineral Resource estimate tabled above for Savannah (below 900F), have been previously reported and the relevant market announcements cross referenced. Except where stated otherwise, the Company confirms that it is not aware of any new information or data that materially affects the information included in the relevant market announcements and, in the case of estimate of Mineral Resources, that all material assumptions and technical parameters underpinning the estimate in the relevant market announcement continue to apply and have not materially changed.

Ni Equivalent References

References to Ni equivalent contained metal in Mineral Resources and Ore Reserves is based on assumed metal prices as noted in footnotes and calculated using the formula Ni Eq kt = (Ni kt * Ni price + Cu kt * Cu price + Co kt * Co price) / Ni price. Ni equivalent grade % in Mineral Resources are calculated using the formula Ni Eq % = Ni Eq kt / Total Mineral Resource tonnes. It is the Company's opinion that all elements included in the metal equivalent calculation have a reasonable potential of being recovered and sold. Metallurgical recoveries for all metals are assumed to be equal.



SAVANNAH PROJECT ORE RESERVE ESTIMATE

Ore Reserve	Metal	Proved		Proba	ble	Total		Motel Tonnes	
		Tonnes	(%)	Tonnes	(%)	Tonnes	(%)	Metal Tonnes	
Savannah	Nickel	1,233,000	0.95	-	-	1,233,000	0.95	11,700	
	Copper		0.66		-		0.66	8,100	
	Cobalt		0.05		-		0.05	600	
Savannah North	Nickel	1,795,000	1.21	5,246,000	1.28	7,041,000	1.28	90,100	
	Copper		0.54		0.57		0.57	40,400	
	Cobalt		0.09		0.09		0.09	6,400	
Total	Nickel	3,028,000	1.10	5,246,000	1.28	8,274,000	1.23	101,800	
	Copper		0.59		0.57		0.59	48,500	
	Cobalt		0.07		0.09		0.08	7,000	



SAVANNAH PROJECT ORE RESERVE ESTIMATE

Qualifying Statements and Notes:

Calculations have been rounded to the nearest 1,000t of ore, 0.01% Metal grade and 100t of metal.

Savannah & Savannah North Ore Reserve average cut-off (NSR) of \$135/t.

No New Information or Data

The Mineral Reserve estimate tabled above for Savannah has been previously reported on 22 July 2021. The Company confirms that it is not aware of any new information or data that materially affects the information included in the relevant market announcement and, in the case of estimate of Mineral Reserves, that all material assumptions and technical parameters underpinning the estimate in the relevant market announcement continue to apply and have not materially changed.

Ni Equivalent References

References to Ni equivalent contained metal in Mineral Resources and Ore Reserves is based on assumed metal prices as noted in footnotes and calculated using the formula Ni Eq kt = (Ni kt * Ni price + Cu kt * Cu price + Co kt * Co price) / Ni price. Ni equivalent grade % in Mineral Resources are calculated using the formula Ni Eq % = Ni Eq kt / Total Mineral Resource tonnes. It is the Company's opinion that all elements included in the metal equivalent calculation have a reasonable potential of being recovered and sold. Metallurgical recoveries for all metals are assumed to be equal.

Competent Person Statement

The information in this presentation that relates to Ore Reserves for Savannah and Savannah North is based on information compiled by or reviewed by Shane McLeay. Mr McLeay is a fellow of the Australasian Institute of Mining and Metallurgy (AusIMM) and is a Principal Mining Engineer and full-time employee of Entech Consulting based in Perth, Western Australia.

