

Investor Presentation

Marty Switzer
Managing Director and CEO

August 2023

Disclaimer

This material has been prepared by Associate Global Partners Limited (ABN 56 080 277 998) (AGP) (Group) and comprises written materials/slides for a presentation concerning the Group. This is not a prospectus, disclosure document or offering document.

The Group its officers, employees, agents and related bodies corporate, collectively referred to as 'the AGP Group' believe that the information in this document is correct at the time of compilation but do not warrant the accuracy of that information.

This document is for information purposes only and does not constitute or form part of any offer or invitation to acquire, sell or otherwise dispose of, or issue, or any solicitation of any offer to sell or otherwise dispose of, purchase or subscribe for, any securities, nor does it constitute investment advice, nor shall it or any part of it nor the fact of its distribution form the basis of, or be relied on in connection with, any contract or investment decision.

Certain statements in this presentation are forward-looking statements. You can identify these statements by the fact that they use words such as "anticipate", "expect", "project", "intend", "plan", "believe", "target", "may", "assume" and words of similar import. These forward-looking statements speak only as at the date of this presentation. These statements are based on current expectations and beliefs and, by their nature, are subject to a number of known and unknown risks and uncertainties that could cause the actual results, performances and achievements to differ materially from any expected future results, performance or achievements expressed or implied by such forward-looking statements.

No representation, warranty or assurance (express or implied) is given or made by the Group that the forward-looking statements contained in this presentation are accurate, complete, reliable or adequate or that they will be achieved or prove to be correct. Except for any statutory liability which cannot be excluded, each of the Group, its related companies and their respective officers, employees and advisers expressly disclaim any responsibility for the accuracy or completeness of the forward-looking statements and exclude all liability whatsoever (including negligence) for any direct or indirect loss or damage which may be suffered by any person as a consequence of any information in this presentation or any error or omission there from.

Subject to any continuing obligation under applicable law or any relevant listing rules of the ASX, the Group disclaims any obligation or undertaking to disseminate any updates or revisions to any forward-looking statements in these materials to reflect any change in expectations in relation to any forward-looking statements or any change in events, conditions or circumstances on which any statement is based. Nothing in these materials shall under any circumstances create an implication that there has been no change in the affairs of the Group since the date of this presentation.

Performance information is historical. Performance returns may vary. Past performance is not indicative of future performance. Performance has been calculated based on cumulative daily returns excluding any allowance for fees, expenses and taxes.

WCM Investment Management (WCM) manages the WCM Global Growth Limited (WQG) portfolio, the WCM Quality Global Growth Fund (WCMQ), the WCM Quality Global Growth Fund (Managed Fund) (WCMM), the WCM International Small Cap Growth Fund (Managed Fund) (WCMS) which according to the same investment principles, philosophy and execution of approach as those used for its WCM Quality Global Growth Equity Strategy Composite (QGG) in the case of WQG, WCMQ and WCMM, WCM International Small Cap Growth Equity Strategy Composite (SIG) in the case of WCMS.

As the WQG, WCMQ, WCMM, WCMS investment portfolios have only been in operation for a relatively short period of time, this presentation makes reference to QGG (slide 9), SIG (slide 10) and QGLS (slide 13) to provide a better understanding of how WCM has managed these strategies over a longer period. The Composites contain fully discretionary QGG equity, SIG equity and QGLS equity accounts. The QGG Composite was created on 31 March 2008, the SIG Composite on 31 December 2014 and the QGLS Composite on 30 June 2014.

However, it should be noted that due to certain factors including, but not limited to, differences in cash flows, fees, expenses, performance calculation methods, and portfolio sizes and composition, there may be variances between the investment returns demonstrated by each of the portfolios in the future.

For the same reason, although this presentation makes reference to the performance of WCM as the Investment Manager of the Composites, the data for the Composites is provided purely for indicative purposes to demonstrate how WCM has performed historically in its role as the investment manager to this specific strategy. The performance for the Composites is not the performance of the funds and is not an indication of how WQG, WCMQ, WCMM and WCMS would have performed in the past or will perform in the future. The material should not be viewed as a solicitation or offer of services by WCM. It is provided for information purposes only.

Any performance data quoted represents past performance of the respective strategy. Performance figures are also shown for the MSCI All Country World Index (\$AUD)) and MSCI ACWI Ex-US Small Cap Index Return. The MSCI All Country World Index (\$gross) is a trademark/service mark of Morgan Stanley Capital International and is designed to measure global developed and emerging equity market performance. The index is unmanaged and market-value weighted. The MSCI ACWI Ex-US Small Cap Index is a trademark/service mark of Morgan Stanley Capital International and is designed to measure global developed and emerging equity market performance of small capitalisation, excluding the US. The index is unmanaged and free-float adjusted market capitalisation weighted. These indices are shown for illustration only and cannot be purchased directly by investors.



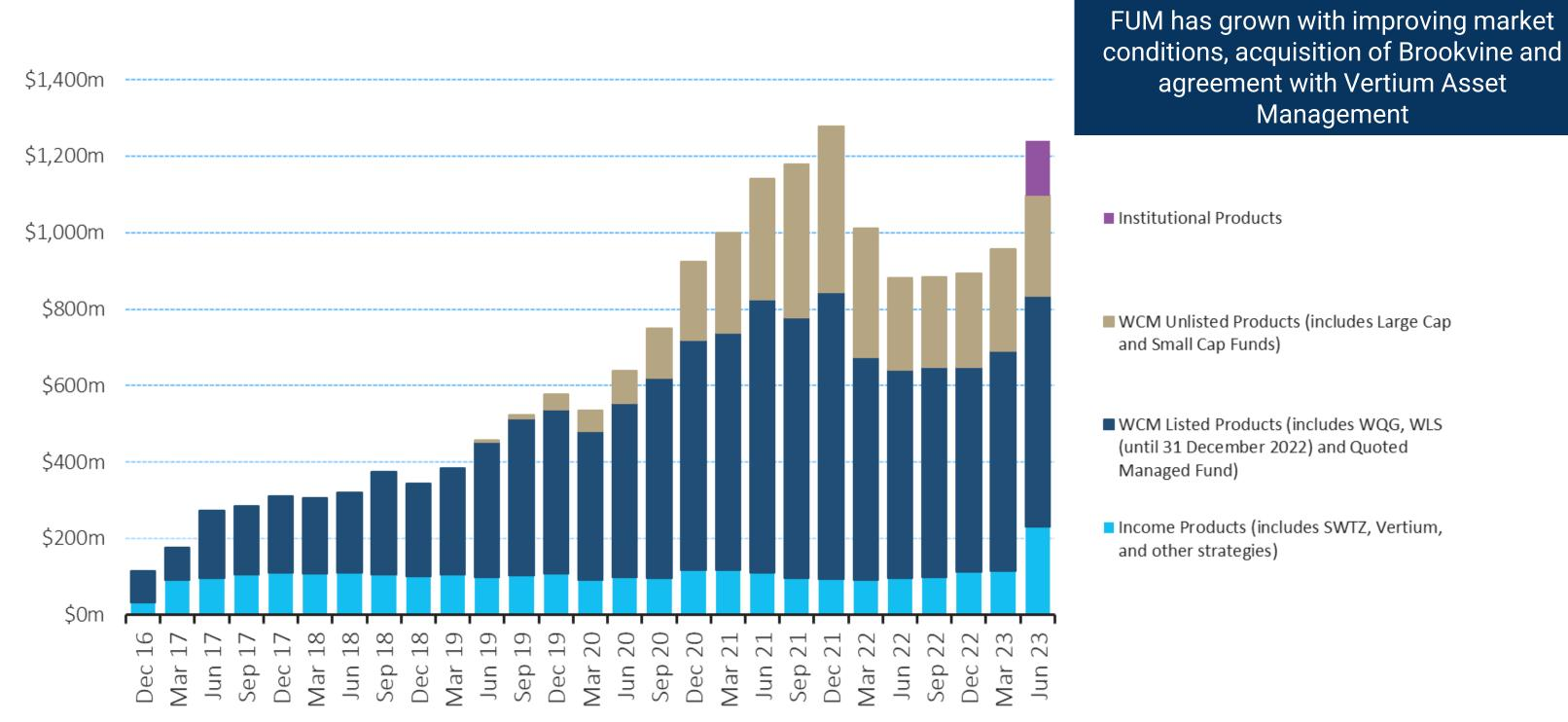
Company Highlights

April 22	Company announces new agreement with alternative assets manager, Woodbridge Capital, and launches Woodbridge Private Credit Fund
October 22	Woodbridge Private Credit Fund added to five wealth platforms, including HUB24, Netwealth, Macquarie Wrap, Mason Stevens and PowerWrap
November 22	Company name changed from Contango Asset Management Limited to Associate Global Partners Limited (AGP)
December 22	WCM Global Long Short Limited (WLS) restructure is completed and new WCM Quality Global Growth Fund (Quoted Managed Fund) (WCMQ) units are issued to investors
January 23	Associate Global Partners initiates a new campaign to the Company's wholesale investor platform for Haben Property Fund
February 23	WCM Global Growth Limited (WQG) announces the commencement of progressive quarterly dividend payments to shareholders
April 23	AGP announces acquisition of Brookvine Pty. Limited
June 23	AGP announces new distribution agreement with Vertium Asset Management
June 23	Termination of Switzer Higher Yield Fund (Managed Fund)
August 23	AGP announces new distribution agreement with Specialised Private Capital



Growth in FUM since 2017

As at 30 June 2023, Associate Global Partners Funds Under Management (**FUM**) totalled \$1.239 billion¹.

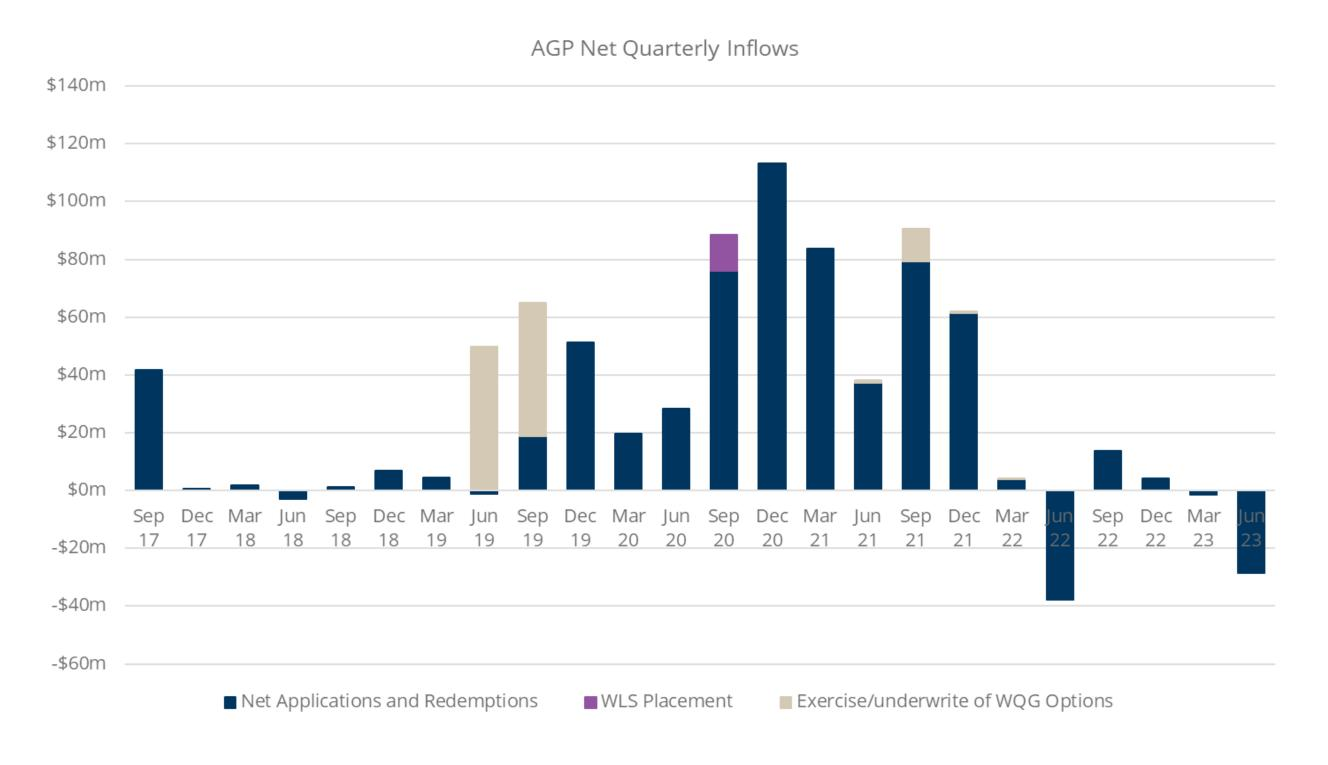






Quarterly Flows since 2018


The significant market drawdown in calendar year 2022 resulted in total net flows for FY2023 of -\$12.1m.





Contemporary Distribution Capability

The Group continues to build its marketing and distribution platform



Direct

Direct and retail broker channels including the Switzer network targeting self-directed and SMSF investors



Advised

Experienced distribution and marketing team targeting independent financial adviser (**IFA**) and national dealer groups



High Net Worth

High Net Worth individuals, family office and private client channels

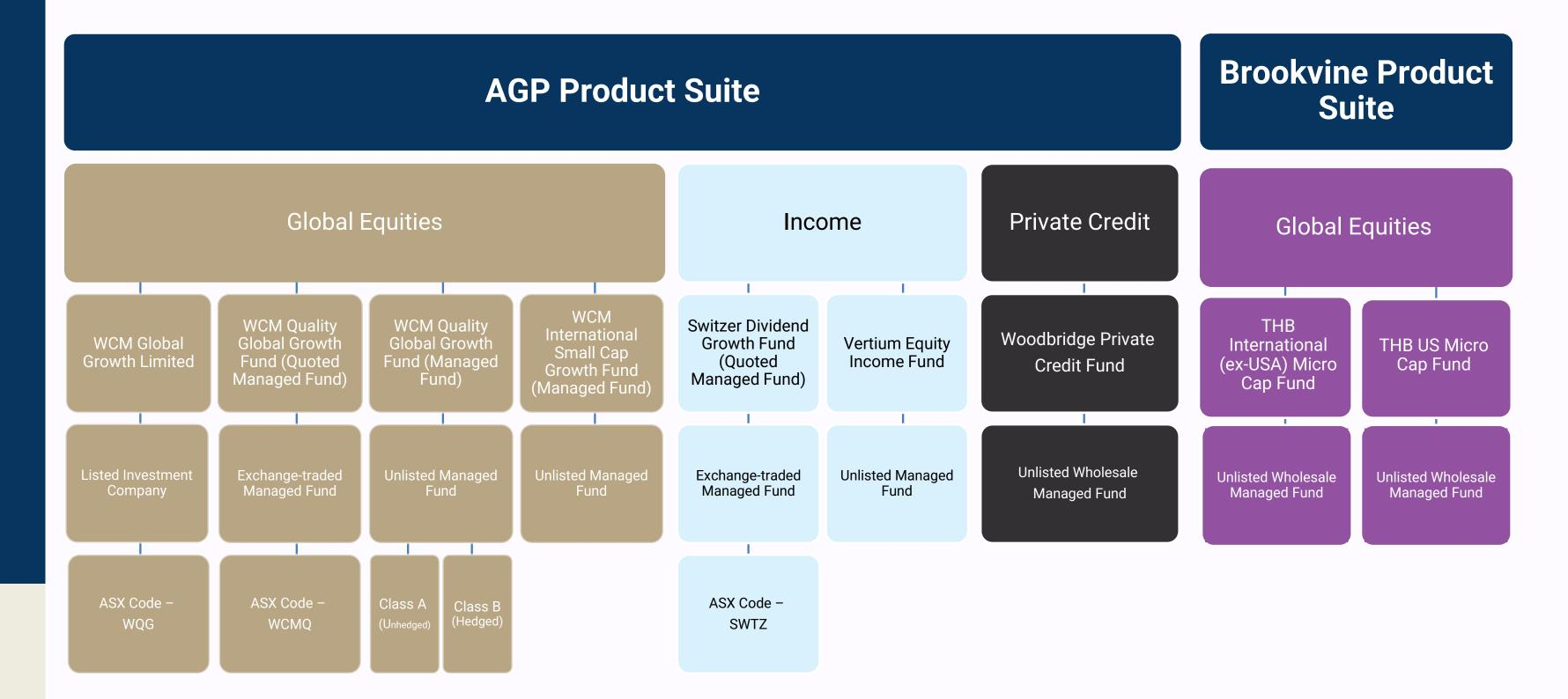


Consultants and Platforms

Ongoing engagement with industry participants such as consultants, researchers and wealth platforms



The Group's Product Suite





Platform Availability

The following products have been approved for use on several leading wealth management platforms:

WCM Global Growth Limited	WCM Quality Global Growth Fund (Quoted Managed Fund)	WCM Quality Global Growth Fund (Managed Fund)	WCM International Small Cap Growth Fund (Managed Fund)	Woodbridge Private Credit Fund	Vertium Equity Income Fund
 AMP North BT Panorama BT Wrap Macquarie Netwealth 	 AMP North BT Panorama BT Wrap HUB24 Macquarie Netwealth PowerWrap 	 Ausmaq AMP North BT Panorama BT Wrap Colonial First Wrap HUB24 Investment Exchange IOOF IOOF Employer Super IOOF Expand Macquarie Netwealth Omniport PowerWrap Praemium Pursuit Select Rhythm Wealth02 	 Ausmaq HUB24 Macquarie Managed Accounts Netwealth PowerWrap Praemium 	 BT Panorama HUB24 Macquarie Wrap Mason Stevens Netwealth PowerWrap Praemium 	 Asgard BT Panorama Colonial First State HUB24 IOOF Linear MLC Netwealth Oneview Praemium MyNorth Macquarie Mason Stevens



Global Equities Update – WCM Investment Management

Since partnering with Associate Global Partners in June 2017, WCM now has \$830m in retail FUM in Australia*.

Product	FUM	Highlights
WCM Global Growth Limited (ASX:WQG)	\$272m	 Enhanced dividend payment of progressive quarterly dividend payments for investors from 3Q FY23. 9.8% improvement in WQG share price in 2H FY23^
WCM Quality Global Growth Fund (Quoted Managed Fund) (ASX:WCMQ)	\$319m	 'Recommended' rating from research house Lonsec and Zenith. Improved market conditions in 2H FY2023 supported FUM growth.
WCM Quality Global Growth Fund (Managed Fund)	\$164m	 'Recommended' rating from research house Zenith for both the unhedged and hedged products. Total FUM across both the hedged and unhedged strategies continued to grow on the back of improved market conditions by 5.8% for 2H FY23.
WCM International Small Cap Growth Fund (Managed Fund)	\$75m	 Whilst investment markets have been volatile in the last 12 months, the Small Cap Strategy returned 14.53% for 2H FY2023 vs the benchmark of 9.18%, and it still exceeds its benchmark over 5-years and since inception as at 30 June 2023.
Total FUM	\$830m*	

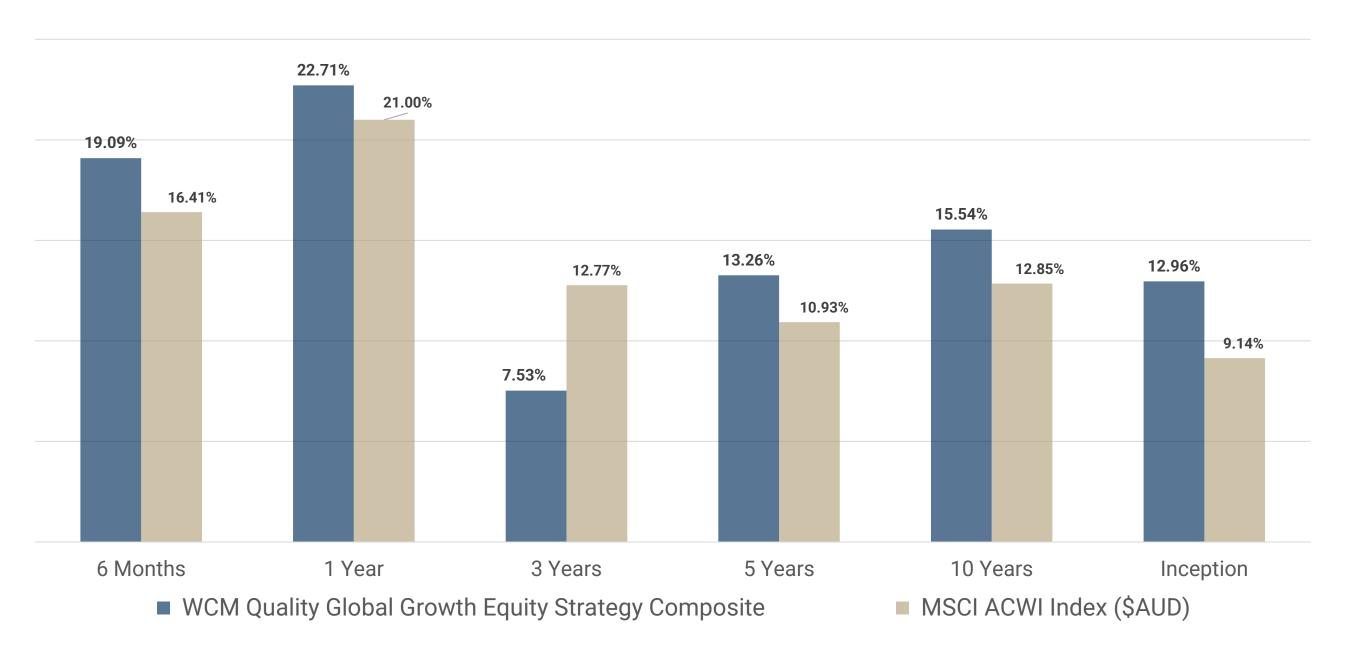
Whilst volatility remains, momentum in global equities remains strong in 2023 with gains for both developed and emerging markets.



Large-Cap Track Record

Annualised returns of the WCM Quality Global Growth Equity Strategy Composite vs its benchmark.

The Strategy has outperformed its benchmark on a 6 months, 1, 5 and 10-years basis and since inception.



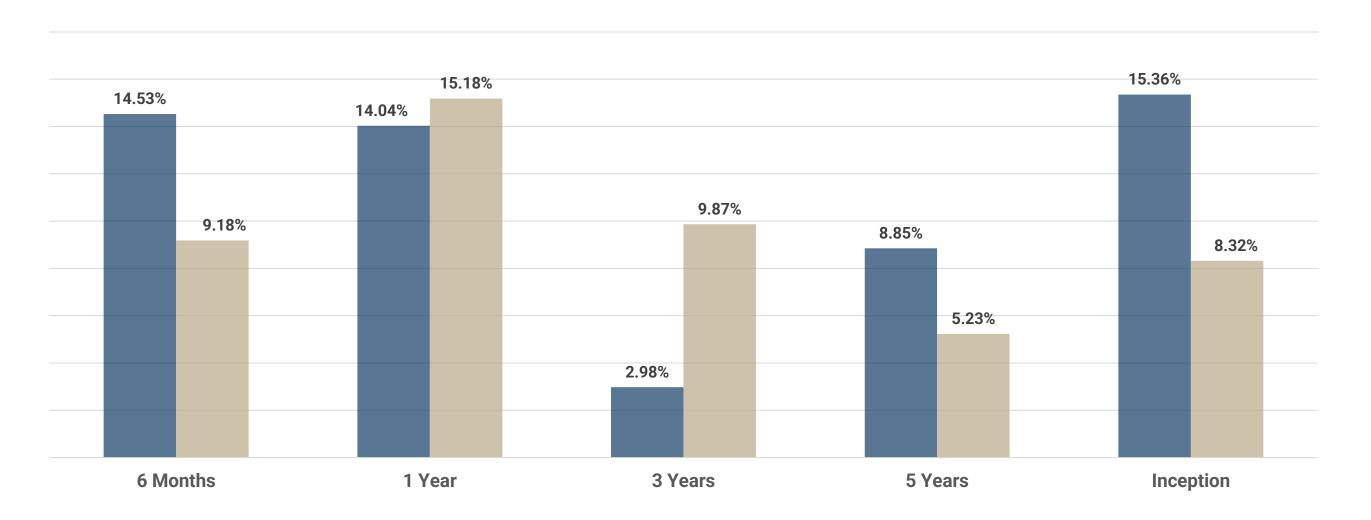
Data as at 30 June 2023 in AUD. Performance is in AUD, net of fees and includes the reinvestment of all dividends and income. Past performance is not indicative of future performance. WCM applies the same investment principles, philosophy and execution approach of its WCM Quality Global Growth Equity Strategy (QGG Strategy) Composite, which was created on 31 March 2008, to WCM Global Growth Limited, the WCM Quality Global Growth Fund (Quoted Managed Fund) and the WCM Quality Global Growth Fund (Managed Fund) (collectively 'Large Cap Portfolios'). Even though the QGG Strategy is applied in managing the Large Cap Portfolios, certain factors including, but not limited to, differences in cash flows, fees, expenses, performance calculation methods, portfolio sizes and composition may result in variances between the investment returns for the Large Cap Portfolios and that of the QGG Composite. The performance of the QGG Composite is not the performance of the Large Cap Portfolios and is not an indication of how the portfolios would have performed in the past or will perform in the future. The benchmark for the QGG Composite is the MSCI ACWI Index. The benchmark for the Large Cap Portfolios is the MSCI ACWI ex-Australia.



Small-Cap Track Record

Annualised returns of the WCM International Small Cap Growth Equity Strategy Composite vs its benchmark.

The Strategy has outperformed its benchmark on a 6 months and 5-years basis and since inception.



■ WCM International Small Cap Growth Strategy Composite

■ MSCI ACWI ex USA Small Cap Index (\$AUD)



Income Suite

Switzer Dividend Growth Fund (Quoted Managed Fund)

(ASX:SWTZ)



- SWTZ aims to generate an above-market yield while maximising franking where possible and deliver capital growth over the long term.
- Since April 2021, SWTZ has been managed by Blackmore Capital Pty Limited (Blackmore) and the fund has achieved an annualised return of 5.59%¹.
- Blackmore is an employee-owned asset management firm focusing on 'long only' Australian equities within the S&P/ASX 300.
- Over the past 12 months, SWTZ has paid a distribution yield of 3.74% or 5.02% including franking credits. Distribution yield is calculated
 as the distributions received over the 12 months to 31 July 2023 relative to the SWTZ unit price at the beginning of the period.
- Distributions have been paid to investors monthly rather than quarterly since January 2022 to suit better the needs of investors.

Switzer Higher Yield Fund (SHYF) - Closure on 28 June 2023

- On 8 May 2023, AGP Investment Management Limited, in its capacity as Responsible Entity (**RE**) for the Switzer Higher Yield Fund (Managed Fund), resolved to terminate the fund and return to investors their capital in the fund.
- Consequently, on 8 June 2023, SHYF was terminated, and capital was returned to investors on 28 June 2023.



Woodbridge Capital



- The Woodbridge Private Credit Fund was launched with the purpose of providing wholesale investors with direct and indirect exposure to first mortgage (senior secured) asset backed commercial real estate and agriculture loans in Australia and New Zealand with an environmental, social and governance (or ESG) integrated investment process and philosophy.
- The interest in the fund has been strong with both financial advisers and direct investors, capitalising on the significant investor interest in private credit strategies emerging in the market.
- The fund has an objective of returning 6-8% above the RBA cash rate to investors over a 12-month period.
- The Fund has delivered a return of 9.44% in the last 12 months1.




Acquisition of Brookvine

In April 2023, AGP announced the acquisition of Brookvine Pty. Limited (**Brookvine**). Brookvine was founded in 2021 and operates a multi-boutique, third-party distribution and placement business which brings investment opportunities to institutional investors.

The acquisition of Brookvine is strategically important for AGP as it provides:

- an institutional brand that is recognised domestically and internationally as a leading placement, third-party distribution firm, further expanding and diversifying the Group's distribution and marketing capabilities;
- additional institutional-grade manager relationships, including with THB Asset Management;
- an established distribution infrastructure for institutional and wholesale investors; and
- a business with a track record of identifying and securing relationships with top quartile institutional investment managers for institutional clients.

The acquisition was funded from AGP's existing cash reserves, with a payment on completion and deferred consideration linked to future revenues over a period of approximately three years. The business is currently profitable and cash flow positive.



THB Asset Management

- THB US Micro-Cap Fund
- THB International (ex-USA)
 Micro Cap Fund



- THB Asset Management (**THB**), an investment franchise of Victory Capital Management Inc., is a dedicated micro and small cap specialist investment franchise based in Connecticut, USA.
- Founded in 1982, THB has 39 years' experience investing in US micro-cap stocks and has one of the longest and most distinguished track records in US and international (ex- USA) micro-cap markets.
- By exploiting market inefficiencies, THB is able to discover companies that are traditionally neglected from researchers and investors with above average growth potential and attractive valuations.
- Brookvine has an agreement with THB to distribute these strategies to the Australian institutional and wholesale market.



New Distribution Agreements





Global Systematic Equities Fund and Australian Equities Extension Fund

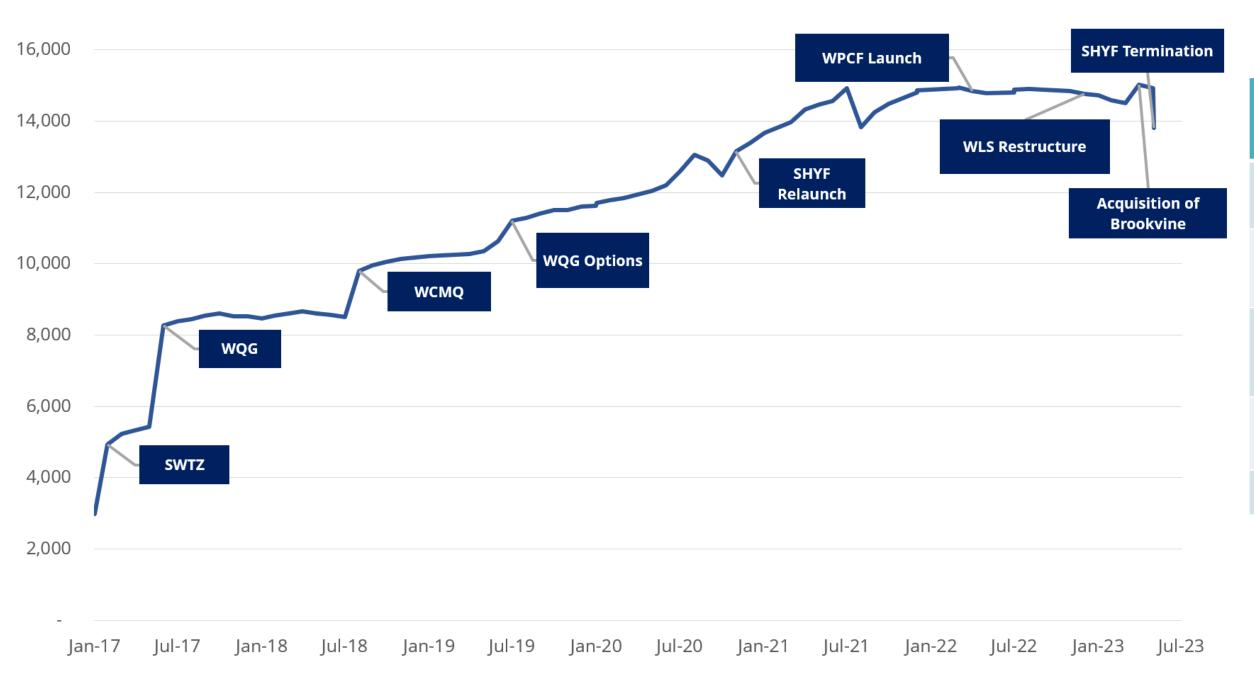
- On 28 June 2023, AGP entered into a new distribution agreement with Vertium Asset Management (VAM). Under this new partnership, AGP will distribute VAM product to the private wealth market, continuing to build on the strong growth of the VAM strategy to date.
- VAM, founded by Jason Teh, was established in 2017 to fill a void in the market for retirement portfolios. The Vertium Equity Income Fund (VAM Fund) delivers a strategy that aims to provide income (and capital growth potential) from investing in Australian shares, with a specific focus on capital preservation and lower sensitivity to volatile market movements.
- The VAM Fund is a widely supported, award-winning product. It is currently available on leading wealth management platforms, including Netwealth, BT Panorama, MLC Wrap and Macquarie Wrap.
- The VAM Fund was recently awarded the Financial Standard Investment Leadership Award in the Australian equities Income Focused category.

- On 2 August 2023, AGP entered into a new distribution with Specialised Private Capital Ltd (SPC). SPC is the responsible entity of the Global Systematic Equities Fund and the Australian Equities Extension Fund, which are managed by Vinva Investment Management Limited under an investment management agreement with SPC.
- AGP will distribute these funds to the Australian retail and wholesale market on behalf of SPC.



Growth in Retail Investor Base

As at 30 June 2023, Associate Global Partners had 13,802 unitholders and shareholders* across its product suite

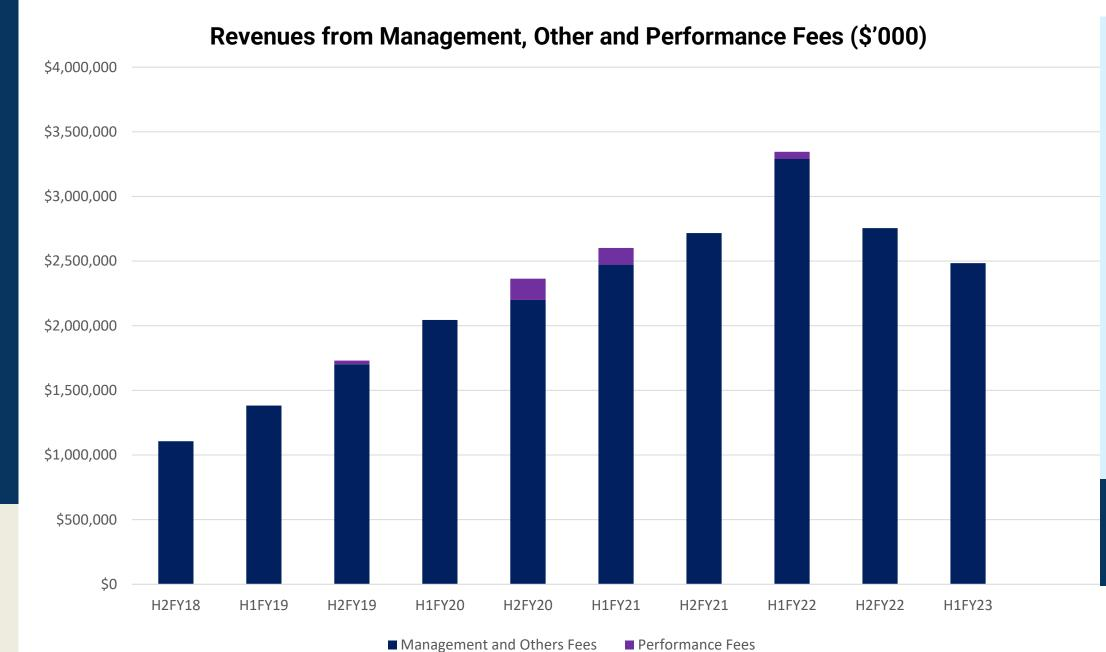


PRODUCT	SHAREHOLDERS / UNITHOLDERS
WCM Global Growth Limited (ASX:WQG)	4,177
WCM Quality Global Growth (ASX:WCMQ)	6,794
Switzer Dividend Growth Fund (ASX:SWTZ)	2,159
Unlisted Funds	672
Total	13,802



Financial Position and Performance

- The Group's cash balance as at 30 June 2023 was \$4.054 million
- Associate Global Partners has:
 - o cash and current receivables of \$6.057 million
 - o current payables and borrowings of \$3.913 million
 - o other non-current debt of \$1.252 million.



- Revenue from investment management, other and performance fees in 2H FY23 was \$3.036 million, which was significantly up from 1H FY23.
- H2 FY2023 revenues were supported by improved market conditions, especially in the WCM strategies and the acquisition of Brookvine.
- The Group also undertook several strategic initiatives designed to rationalise the existing product suite, as well as invest in acquisitions, partnerships and the enhancement of its marketing and distribution capabilities in 2H FY2023.
- The Group expects continued improved results in FY2024 and beyond, subject to market movements.



Strategic Priorities

Distribution Capability

We will continue to invest in distribution to grow our products organically in the retail and wholesale markets.



Financial Performance

We will aim to increase annualised revenues with strict cost control and expect to reach positive cash flow and profitability in the near term.

Investment Managers

We will strengthen our existing partnerships and continue to engage with unique world class managers.



Launch New Products

We will launch and promote new products that can capture investor interest.



Contact Details

MARTY SWITZER
CEO and Managing Director

Associate Global Partners Limited Level 12 2 Chifley Square Sydney, NSW, 2000

0407 297 702 (Marty Switzer) 1300 052 054