

Anthony Wamsteker CEO
David Coulter CFO

Quarterly Update - 30 June 2024

Praemium Limited ACN 098 405 826 17 July 2024

At Praemium we acknowledge the Traditional Custodians of Country.

We pay our respect to their Elders past, present, and emerging for they hold the memories, traditions, and culture of First Nations' People.

Disclaimer

The material contained in this document is a presentation of general information about the Praemium Group's activities current as at the date of this presentation (18 April 2024) and is supplementary to the Group's previous ASX filings as applicable.

It is provided in summary and does not purport to be complete. You should not rely upon it as advice for investment purposes as it does not take into account your investment objectives, financial position or needs. These factors should be considered, with or without professional advice when deciding if an investment is appropriate.

This presentation may contain forward-looking statements including statements regarding our intent, belief or current expectations with respect to Praemium's businesses and operations, market conditions, results of operation and financial condition, capital adequacy, specific provisions and risk management practices. Readers are cautioned not to place undue reliance on these forward-looking statements.

Praemium does not undertake any obligation to publicly release the result of any revisions to these forward-looking statements to reflect events or circumstances after the date hereof to reflect the occurrence of unanticipated events. While due care has been used in the preparation of forecast information, actual results may vary in a materially positive or negative manner. Forecasts and hypothetical examples are subject to uncertainty and contingencies outside Praemium's control. Past performance is not a reliable indication of future performance.

To the extent permitted by law, no responsibility for any loss arising in any way (including by way of negligence) from anyone acting or refraining from acting as a result of this material is accepted by the Praemium Group or any of its related bodies corporate.



Presenters



CEO

David Coulter

David Coulter CFO

- » Strategy Progress Update
- » FUA and Flows
 - » Total incl OneVue
 - » Platforms
 - » Non-custodial
- » Detailed Tables
- » Questions



Strategy progress update

01.

Next-generation Powerwrap & Non-custodial 02.

Operational transformation

03.

Group-wide service enhancements

04.

Superannuation advances

05.

Acquisition opportunities

Next-gen IDPS product launch in final stages.

VMAAS portfolio and FUA growth outstripping market #1 platform for Security, Data and Integration and Decision Tools.

SMA and SuperSMA pricing changes in place from 1 April. All service teams brought together under Customer Experience for enhanced processes and client support.

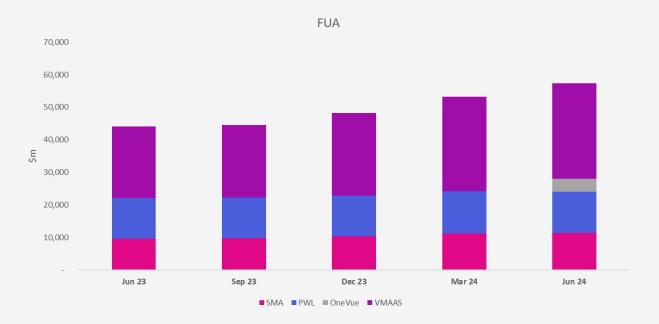
Dispute resolution team bolstered.

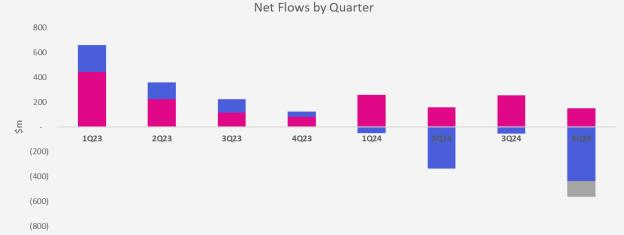
Enhanced service with upskilling and improved reporting and analytics on service provider.

New functionality for money in and money out phases. OneVue Platform purchase completed 15 April.



Net flows and FUA



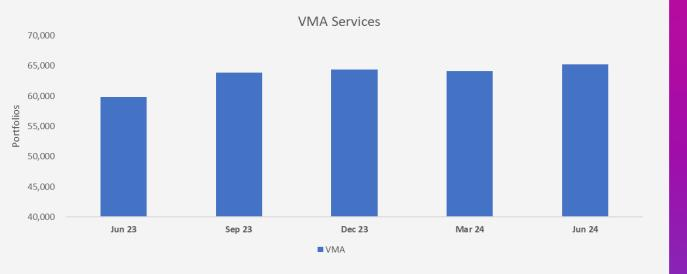


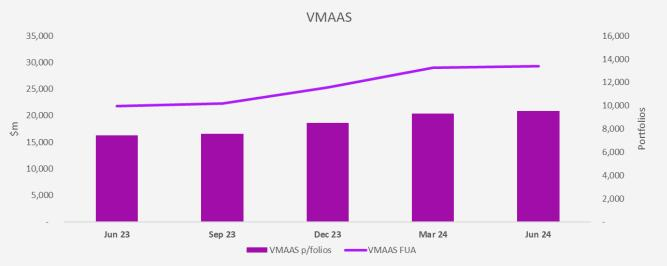
■ SMA ■ PWL ■ One Vue

Comparisons to March 2024

- » FUA \$57.4b up 8%, stable ex OneVue
- » Platform FUA \$28.1b up 16%, down 1% ex OneVue
 - » Total SMA \$11.3b up 1%
 - » Powerwrap \$12.7b down 3%
 - » OneVue \$4.0b down 1%
- » VMAAS \$29.3bn up 8%
- » Net Flows Q4 FY24
 - » Platform \$(414m) outflow
 - » SMA \$149m inflow
 - » Powerwrap \$(437m) outflow
 - » OneVue \$(126m) outflow
 - » Market movement \$142 m increase

Accounts and FUA – non-custody





præmium

- » Reinvigorated growth in non-custodial services with 41 new client firms ytd
 - » VMA 65,228, up from 64,149
 - » VMAAS 9,559, up from 9,297
 - » VMAAS FUA \$29.3b up 1% in the quarter

All comparisons v March 24

- » Clear market leader
- » Platform cross-selling opportunities being realised




Quarterly Platform flows (\$m)	Jun 23	Sep 23	Dec 23	Mar 24	Jun 24
Praemium SMA	547	640	593	638	718
Powerwrap	783	641	520	543	547
OneVue					131
Gross inflows	1,330	1,241	1,113	1,181	1,396
Praemium SMA	(467)	(383)	(434)	(384)	(569)
Powerwrap	(741)	(692)	(854)	(596)	(984)
OneVue					(257)
Gross outflows	(1,208)	(1,075)	(1,289)	(980)	(1,810)
Praemium SMA	80	257	159	254	149
Powerwrap	42	(51)	(334)	(53)	(437)
OneVue					(126)
Net inflows	122	206	(175)	201	(414)

FUA (\$m)	Jun 23	Sep 23	Dec 23	Mar 24	Jun 24
Praemium SMA	9,621	9,807	10,403	11,218	11,328
Net Flow % of opening FUA	0.9%	2.7%	1.6%	2.4%	1.3%
Powerwrap	12,580	12,476	12,524	13,034	12,685
Net Flow % of opening FUA	0.3%	-0.4%	-2.7%	-0.4%	-3.4%
OneVue			,		4,046
Net Flow % of opening FUA			,		-0.4%
Australia Platform FUA	22,201	22,284	22,928	24,253	28,059
VMAAS	21,823	22,305	25,340	29,016	29,307
TOTAL FUA	44,024	44,589	48,268	53,269	57,366
Platform FUA Movement (\$m)	Jun 23	Sep 23	Dec 23	Mar 24	Jun 24
Opening Platform FUA	21,722	22,201	22,284	22,928	24,253
Praemium SMA	80	257	159	254	149
Powerwrap	42	(51)	(334)	(53)	(437)
OneVue					(126)
Net inflows	122	206	(175)	201	(414)
OneVue acquisition					4,078
Market revaluation / other	357	(123)	819	1,124	142
Closing Platform FUA	22,201	22,284	22,928	24,253	28,059



Questions





contact us

Level 19, 367 Collins Street, Melbourne, VIC 3000 Ph: 1800 571 881 E: support@praemium.com.au praemium.com.au



twitter.com/praemium



linkedin.com/praemium