

#### **Important Information**



#### Forward-looking statements

This document contains certain "forward-looking statements". The words "forecast", "estimate", "like", "anticipate", "project", "opinion", "should", "could", "may", "target" and other similar expressions are intended to identify forward looking statements. Indications of, and guidance on, future earnings and financial position and performance are also forward-looking statements. You are cautioned not to place undue reliance on forward looking statements. Although due care and attention has been used in the preparation of forward-looking statements, such statements, opinions and estimates are based on assumptions and contingencies that are subject to change without notice, as are statements about market and industry trends, which are based on interpretations of current market conditions. Forward looking statements including projections, guidance on future earnings and estimates are provided as a general guide only and should not be relied upon as an indication or guarantee of future performance. Other than where required by law, Stanmore does not undertake to publicly update or review any forward-looking statements whether as a result of new information or future events.

#### No offer of securities

This document is not and should not be considered to form any offer or an invitation to acquire Stanmore shares or any other financial products, and neither this document nor any of its contents will form the basis of any contract or commitment

#### Reliance on third party information

Any information contained in this presentation that has been derived from publicly available sources (or views based on such information) has not been independently verified. Stanmore does not make any representation or warranty about the accuracy or completeness or reliability of the information.

#### **JORC Code**

It is a requirement of the ASX Listing Rules that the reporting of ore reserves and mineral resources in Australia comply with the Joint Ore Reserves Committee's Australasian Code for Reporting of Mineral Resources and Ore Reserves ("JORC Code"). Investors outside Australia should note that while ore reserve and mineral resource estimates of the Company in this document comply with the JORC Code (such JORC Code compliant ore reserves and mineral resources being "Ore Reserves" and "Mineral Resources" respectively), they may not comply with the relevant guidelines in other countries and in particular do not comply with (i) National Instrument 43-101 (Standards of Disclosure for Mineral Projects) of the Canadian Securities Administrators ("Canadian NI 43-101 Standards"); or SEC Industry Guide 7, which governs disclosures of mineral reserves in registration statements filed with the US Securities and Exchange Commission ("SEC"). You should not assume that quantities reported as "resources" will be converted to reserves under the JORC Code or any other reporting regime or that Stanmore will be able to legally and economically extract them.

#### Mineral resources and reserves

This presentation contains estimates of Stanmore's ore reserves and mineral resources. The information in this presentation that relates to the ore reserves and mineral resources has been extracted from the ASX release by Stanmore titled "2023 Annual Coal Resources and Reserve Summary" dated 26 February 2024, published as part of the Annual results and financial statements on 26 February 2024 and prepared by Competent Persons in accordance with the requirements of the JORC Code. Copies of these announcements are available at www.asx.com.au.

Stanmore confirms that it is not aware of any new information or data that materially affects the information included in those announcements and, in relation to the estimates of Stanmore's ore reserves and mineral resources, that all material assumptions and technical parameters underpinning the estimates in the relevant announcement continue to apply and have not materially changed. Stanmore confirms that the form and context in which the Competent Person's findings are presented have not been materially modified from the relevant announcement.

# 1H2024 Key Highlights

Safety

0.48 SAFR1

Compared to industry average of 0.56<sup>2</sup>

Underlying EBITDA<sup>4</sup>

375 us\$

Reflecting normalised pricing environment

Saleable Production

6.8Mt

Tracking in-line with upper end of full-year guidance

Dividend

4.4 US cps

Providing consistent shareholder returns

FOB
Cash Cost<sup>3</sup>
91 US\$

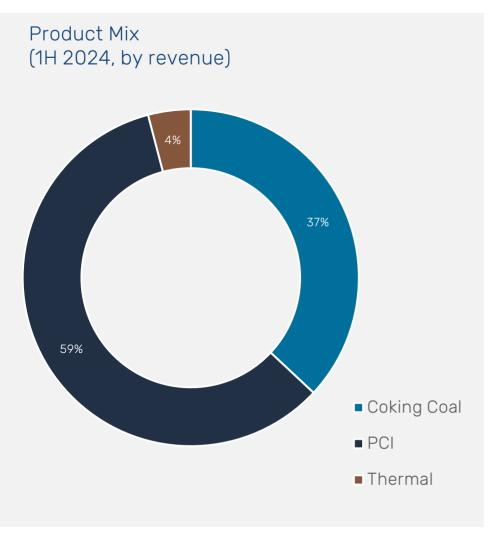
A decrease of 6% vs. 1H2023, supported by strong volumes

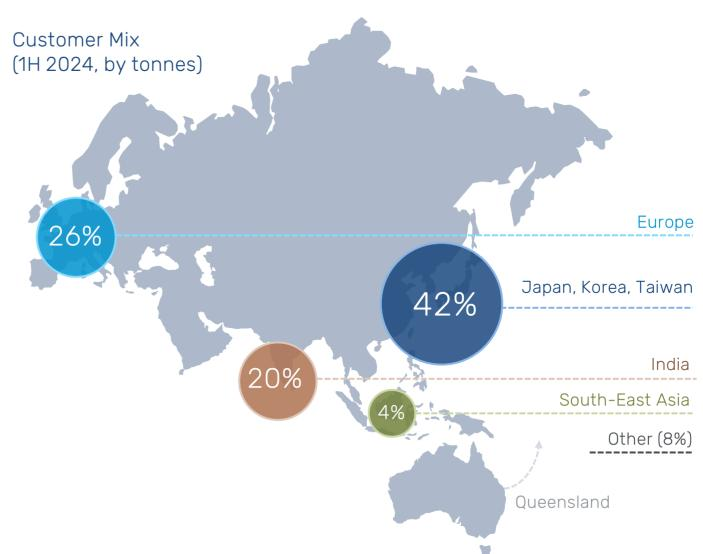
# Metallurgical Coal Markets

#### **Product Mix and Customer Base**





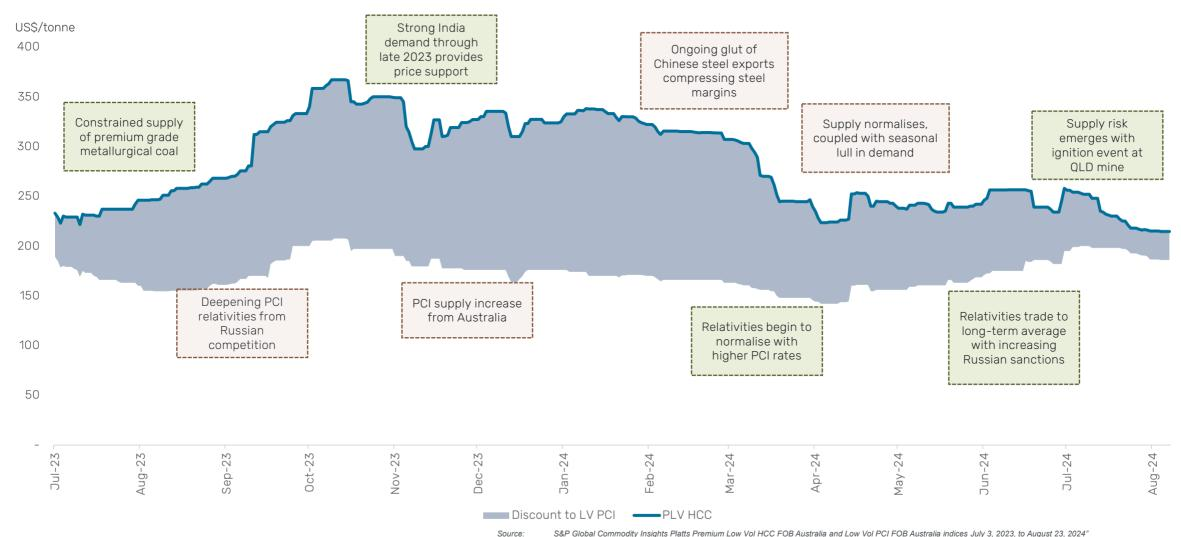




#### **Historical Price Trends**



#### Metallurgical coal market range-bound, with PCI relativities normalised

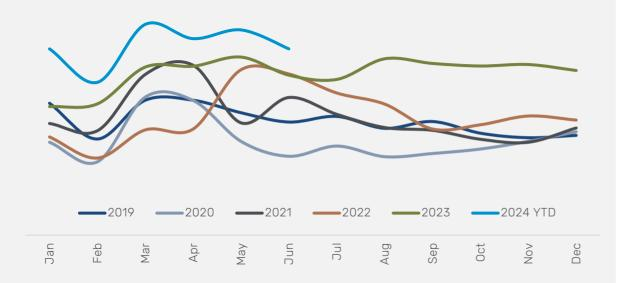


#### Short-Term Market Drivers



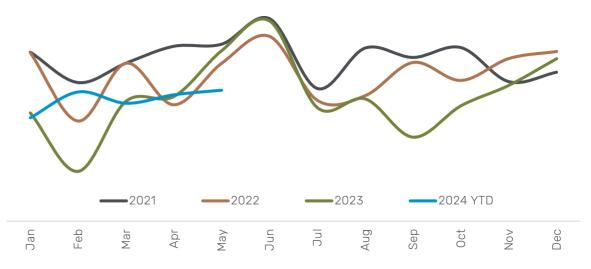
#### Competitive steel export market driven by China, impacting seaborne metallurgical coal

#### Chinese Monthly Finished Steel Exports (Mt. Annualised)



- Chinese steel exports, which primarily utilise domestically sourced and Mongolian metallurgical coal have remained elevated throughout 2024, compressing steel margins across the board
- This has supressed demand from importing hubs across Asia, flowing through to seaborne metallurgical coal markets

#### Australian Monthly Metallurgical Coal Exports (Mt. Annualised)



- Offsetting weaker steel market conditions, Australian supply of metallurgical coal has remained tight, and below seasonal trend of prior years
- Risks remain skewed to the upside with recent supply interruptions for premium grade products
- Structural deficit forecast in the medium term, with large-scale investment required to support new supply

# Operating Performance

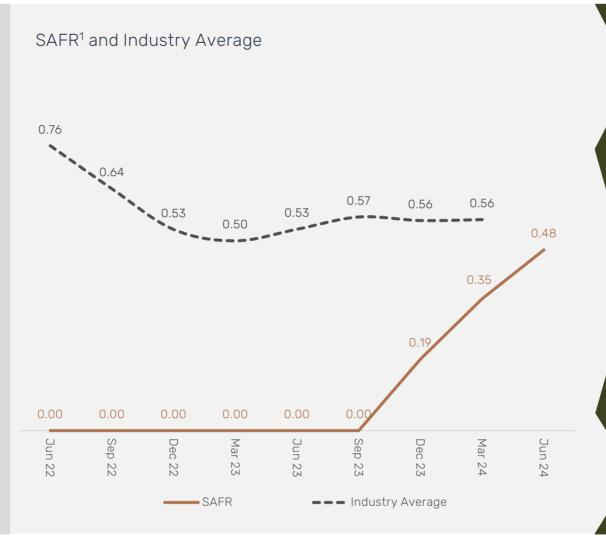
#### Safety & Sustainability



We acknowledge that our operations have a direct impact on the environment and the communities in which we operate, and we are strongly committed to minimising this impact

#### Health and Safety

- SAFR¹ increased from 0.19 as of December 31, 2023, to 0.48 as of June 2024
- In response to this trend, Stanmore has sought to improve the quality of our investigations and procedures, as well as conducting targeted campaigns, leadership engagement and a safety reset during the first half
- Safety is our number one priority and Stanmore remains committed to maintaining strong safety procedures



2023 Sustainability Report released during 1H 2024, demonstrating the **step change** in our sustainability journey

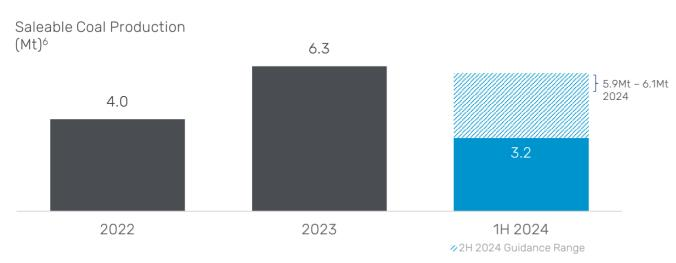


- Sustainability Policy endorsed
- Five-year Sustainability Roadmap prepared
- Climate reporting and alignment of risk management processes to TCFD recommendations
- Decarbonisation Plan drafted
- Reconciliation Australia formal endorsement of Stanmore's inaugural RAP at the 'Reflect' stage
- Water Resilience Strategy developed


#### South Walker Creek



#### Production performance remaining strong amidst continuing mobilisation of expansion fleets



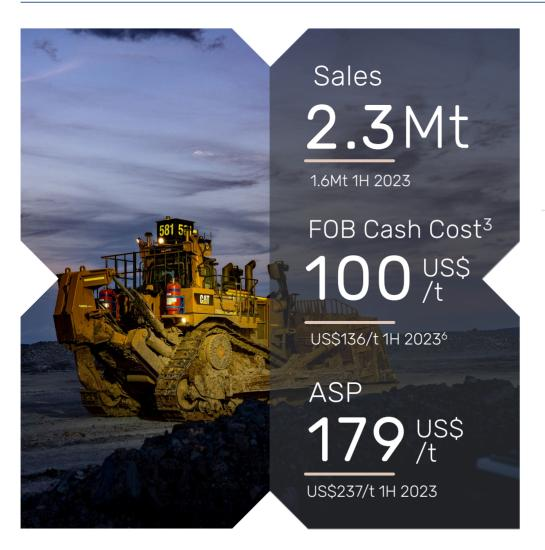
- Record blast volume and total stripping of 43.3Mbcm and 45.4Mbcm respectively
- Mobilisation of three expansion fleets enabling box-cut activities at Y-South ahead of first coal in August
- Strong opening stockpiles along with consistent production performance have supported clean coal production for 1H 2024 ahead of annualised guidance

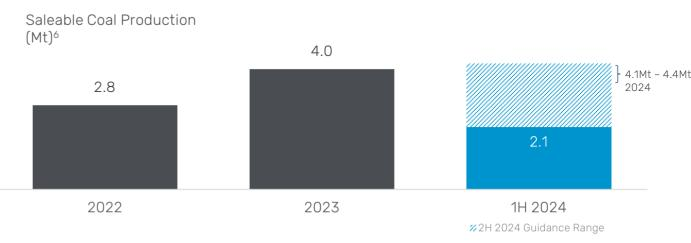


#### Poitrel

#### Consistent coal production despite focus on stripping during first half





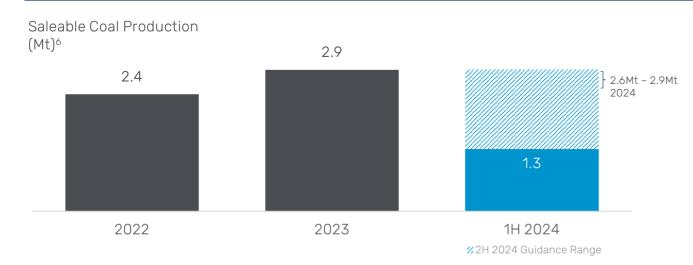


- Strong opening stocks from the advancement of ROM coal in 2023 supported mitigation of wet weather events early in 2024
- Pit set-up activities increased stripping in 2024 with strong opening coal stocks allowing the opportunity to catch up on stripping
- Accelerated R10N Box Cut activities with 7<sup>th</sup> Fleet in operation to assist with completion by 3Q 2024

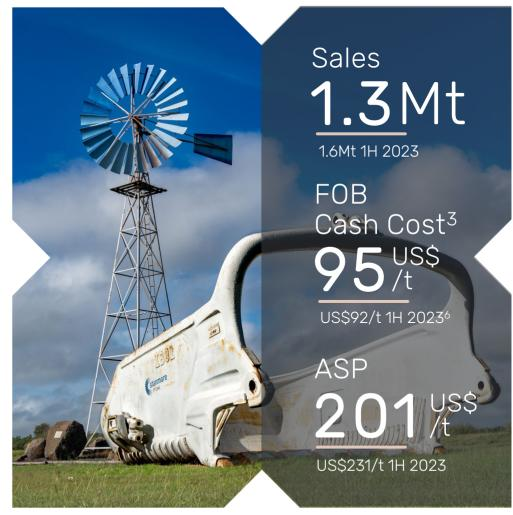
#### Isaac Plains Complex



Recovery of coal production, following wet weather early in the period to maintain guidance



- Strong saleable coal production recovery in the second quarter 2024, with coal production in-line with guidance despite wet weather impacts in early 2024
- Stripping at Pit-5 and mining in overthrust area at Isaac Downs have increased strip ratios which remains aligned to plan
- Dragline performance remained strong despite wet weather impacts



# Financial Results



#### **Financial Scorecard**



Ongoing strength in financial performance, enhancing balance sheet strength and shareholder returns



Total Income

1,327 m

1,492 US\$ 1H 20236

Underlying EBITDA<sup>4</sup>

375 US\$ m

650 US\$

1H 20236

Operating Cash Flow

208 US\$

395 US\$

1H 20236

Net Cash<sup>5</sup>

192 USS

70 US\$

1H 2023<sup>5</sup>

Refinancing Commitments<sup>7</sup>

450 US\$

With commercial lending markets

Dividend

4.4 US cps

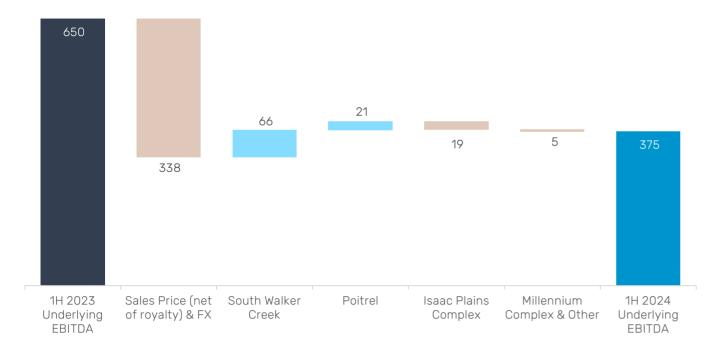
Adding to trailing twelvemonth total shareholder returns of 50%<sup>8</sup>

#### Underlying EBITDA Walk Forward



Robust EBITDA performance with strong volumes partially offsetting the impact of lower prices

### Underlying EBITDA<sup>4</sup> Walk-Forward (US\$m)



- Normalised price environment, with Average Sales Price reducing US\$75/t compared to 1H 2023, partially offset by lower average FX
- South Walker Creek mine continues to perform strongly with higher sales and ROM coal production off the back of the ramp up towards expansion capacity
- Positive Underlying EBITDA<sup>4</sup> impact at Poitrel due to higher clean coal production and sales in 1H 2024, flowing from strong ROM coal mining performance in 2H 2023 allowing a drawdown from stockpiles
- Isaac Plains impacted by lower sales in 1H 2024 due to lower comparable opening stockpile positions, along with higher planned strip ratios from mining of Pit 5 and overthrust area at Isaac Downs

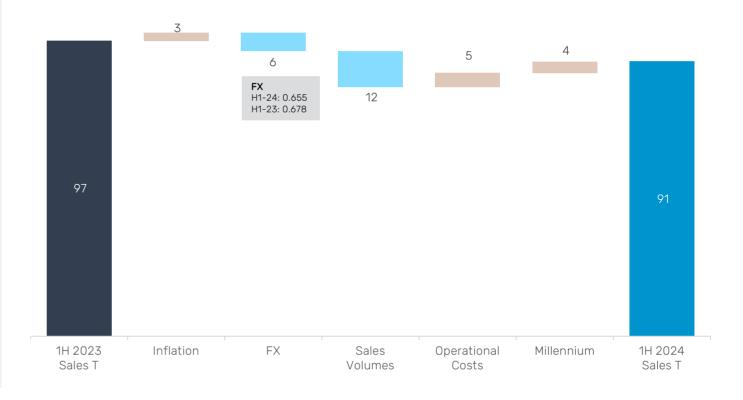
#### **FOB Cash Cost Walk Forward**



Cash costs lower year-on-year, with comparative period impacted by timing

- Inflationary impacts were offset by lower average
   EX half-on-half
- Higher volumes half-on-half across South Walker Creek and Poitrel, with lower sales at Isaac Plains
- Higher operational costs against the comparative period, with additional costs of SWC Expansion fleet, prioritisation of stripping at Poitrel due to strong ROM performance at end of 2023 and increasing strip ratios at the Isaac Plains Complex from Pit 5 mining
- Lower FOB cash costs compared to 1H 2023, partially offset by higher cash outflows associated with leasing of approximately US\$4/t
- Inclusion of Millennium Complex in 1H 2024 postacquisition; with the announcement to close this operation disclosed in late June, due to geological challenges and market conditions

### FOB Cash Cost Walk Forward Analysis<sup>3</sup> (US\$/t)



#### **Summarised Financial Results**



Strong volumes support earnings generation despite lower pricing environment

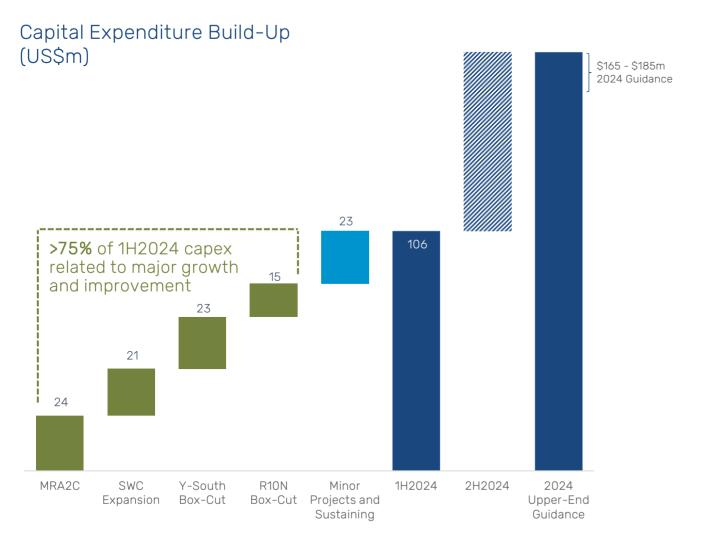
Profit and Loss Statement <sup>6</sup>	1H 2024	1H 2023
Total Income	1,327	1,492
Underlying EBITDA <sup>4</sup>	375	650
Underlying EBITDA Margin <sup>4</sup>	28%	44%
Non-Operating Adjustments <sup>9</sup>	32	-
EBITDA	407	650
Depreciation and Amortisation	(183)	(131)
Profit / (Loss) Before Income Tax and Finance Expenses	224	519
Net Finance Costs	(35)	(39)
Income Tax Expense	(53)	(140)
Profit / (Loss) for the Six Months	136	340
Basic Earnings per Share (US cents / share)	15.1	37.8

- Revenue from coal sales 18% lower year-on-year, with higher sales volumes offsetting a 30% reduction in Average Sales Price
- Underlying EBITDA margins remained healthy, supported by lower FOB cash costs<sup>3</sup> and higher sales volumes, with costs impacted by easing inflationary pressures and somewhat alleviated logistics constraints
- Total income bolstered by a net gain on the sale of the southern portion of Wards Well (\$96m), with the EBITDA impact partially offset by impairment and closure costs (\$60m) related to the Mavis Downs Underground
- Cumulative Earnings per Share of 119 US cents / share in the 24 months since 2H 2022, reflects over 50% of the period-end share price<sup>10</sup>

#### Capital Expenditure

Major project spend weighted more heavily toward 1H 2024



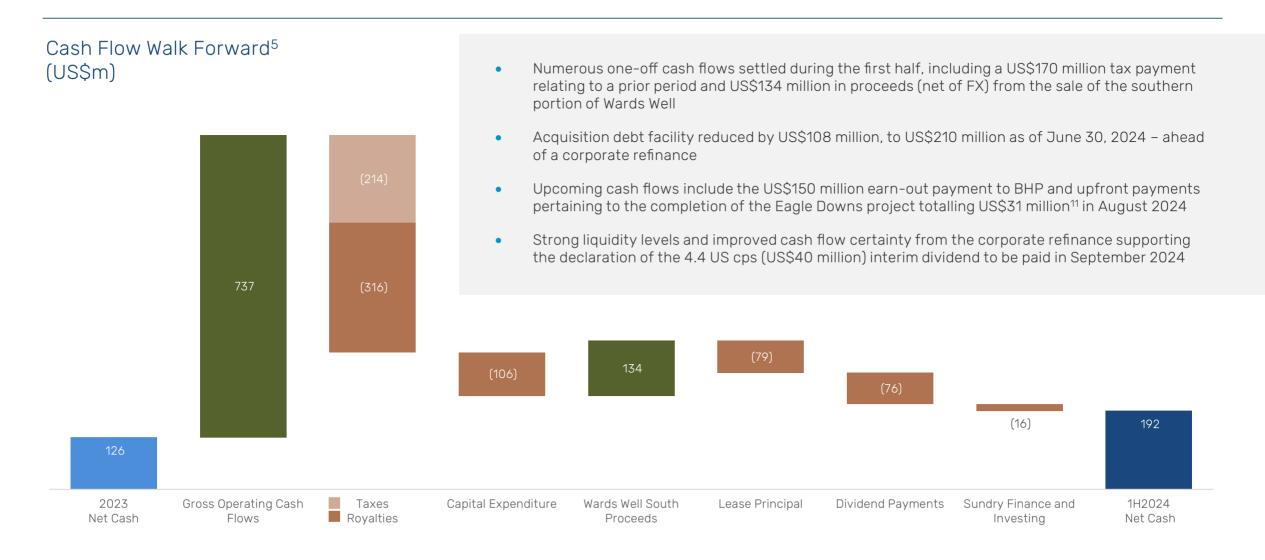


- Capex in line with full-year guidance range, noting heavier weighting of project spend planned for the first half
- MRA2C (SWC) 85% of Creek Diversion work completed, with 2 of 3 levees completed ahead of planned delivery for 10 2025
- SWC Expansion the CHPP expansion project continues to progress with 100% of the construction packages awarded with initial hardstand construction, piling and foundation work completed and structural works well underway
- Y-South Box-Cut (SWC) 70% of volume moved in 1H 2024 with remaining overburden movement planned for 3Q 2024 and first coal produced in late August 2024
- R10 Box-cut (Poitrel) Significant development progress in 1H 2024 with development on track to be completed ahead of schedule in 3Q 2024 (previously planned for 2025)

#### Cash Flow and Balance Sheet



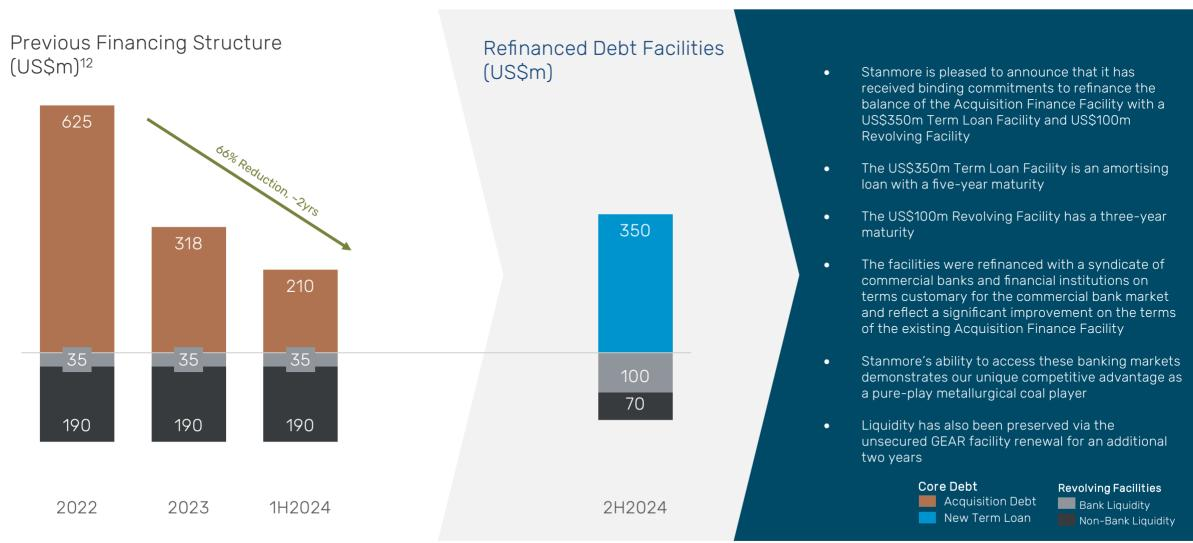
#### Growth in net cash position further enhances strength of balance sheet



#### Corporate Refinance



Stanmore has closed a comprehensive process to establish new senior corporate facilities to refinance existing debt



#### **Production and Cost Guidance**



Guidance updated for higher sales volumes and closure of Mavis Downs Underground

		1H 2024 Previous Guidance <sup>13</sup> Current Guida		Current Guidance <sup>14</sup>
		Actuals	2024	2024
Saleable Production	Mt	6.8	12.8 – 13.6	12.8 – 13.6
South Walker Creek	Mt	3.2	5.8 - 6.0	5.9 - 6.1
Poitrel	Mt	2.1	3.9 - 4.1	4.1 – 4.4
Isaac Plains Complex	Mt	1.3	2.6 - 2.9	2.6 - 2.9
Millennium Complex	Mt	0.2	0.5 - 0.6	0.2
FOB Cash Cost <sup>3</sup>	US\$/t	91	99 - 104	93 - 98
Capital Expenditure	US\$	106	165 – 185	165 – 185

#### Saleable Production

- 1H 2024 meeting upper-end of guidance on an annualised run-rate
- Guidance range adjusted for South Walker Creek and Poitrel, with improvements in Poitrel production largely offsetting the closure of Mavis Downs Underground

#### FOB Cash Cost<sup>3</sup>

 Lower FOB costs driven by higher sales and removing Mavis Downs costs, although cash impact will be partially offset by higher lease cash flows

#### Capital

 No change to capital guidance, with fullyear program remaining on-track

# Projects & Growth



#### Capital Investment Program and Organic Growth Pipeline



Significant progress of growth and improvement projects at South Walker Creek & Poitrel

2022	2023	2024	Future
0	0	0	•
Acceleration of Essential Projects	Further Investment to Support Growth	Execution and Project Delivery	Significant Portfolio Growth Projects
US\$230m  Major projects approved to provide future cost certainty	US\$133m  Additional projects approved, primarily to support SWC Expansion	US\$30m In expected funds saved upon project delivery compared to original approved budget	>4 bt tonnes of JORC Resources, primarily comprised of high-quality coking coal development assets
<ul> <li>R10N Box-Cut US\$85m</li> <li>MRA2C Creek Diversion US\$125m</li> <li>Dragline AC Upgrade US\$20m</li> </ul>	<ul> <li>SWC Expansion         (+1Mtpa product         tonnes) U\$\$69m</li> <li>Y-South Box-Cut         U\$\$32m</li> <li>R30 Flood Levee         U\$\$32m</li> </ul>	<ul> <li>R30 Flood Levee, R10N Box-Cut, Dragline AC upgrade, Y-South Box- Cut and SWC CHPP expansion to be delivered in 2024</li> <li>Delivery of MRA2C planned for 1Q 2025</li> </ul>	<ul> <li>Eagle Downs, Lancewood and Isaac South present medium-term development opportunities for replacement volumes and portfolio growth</li> <li>Operating assets to revert to predominantly sustaining capital on a look-forward basis</li> </ul>

#### Capital Projects Highlights

Update on key South Walker Creek Projects







#### South Walker Creek Gas to Power Project

Major milestone in meeting our decarbonisation objectives



20<sub>MW</sub>

On-site gas power generation, equivalent to powering ~24,500 homes per annum<sup>15</sup>

## 15 yr PPA

Long term PPA that will provide a stable power price and enable reduction in future emissions

## **LEIP**

Supported by funding from the Queensland Government

#### Export of surplus Simplified Process Diagram electricity 'Behind-the-Meter' Vent and/or Flare Electricity to SWC Gas Analyser Power Plant Methane Surface 200000000 2000000000 mmmm 200000000 2000000000 Coal Seam

#### Project Highlights & Funding

- Project for a new gas to electricity project at South Walker Creek
- Supported by the Queensland Government's Low Emissions Investment Partnerships program
- Critical element of Stanmore's decarbonisation plan, aiming to capture fugitive emissions and create a long-term self-sufficient source of power
- Construction expected to be completed by 2027, providing commercial scale electricity generation for at least 15-years
- Strategic joint-ventures developed to de-risk technical aspects of the project outside Stanmore's core skill set

#### Acquisition of Eagle Downs



Large Premium Hard Coking Coal Resource Strategically located nearby Stanmore's Existing Assets

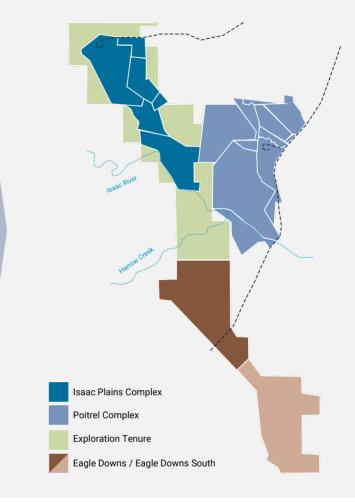
#### Transaction Overview

- Stanmore announced transactions to acquire a 100% interest in the Eagle Downs (ED) and Eagle Downs South (EDS) projects<sup>16</sup>
- Consideration comprised of US\$31 million upfront<sup>11</sup>, future deferred consideration and royalty streams
- Completion announced August 13, 2024

#### Strategic Rational

- Fully permitted underground coal development project, strategically located adjacent to Stanmore tenure and operating assets, including established infrastructure
- Low upfront cost to obtain optionality for one of the last remaining undeveloped areas, targeting the Moranbah Coal Measures in the Bowen Basin
- Substantial, well defined resource base of 1.567Mt and reserves of 292Mt<sup>16</sup>
- Premium low volatile hard coking coal with potential production rates in the range of 4.0 – 6.0 Mtpa via longwall mining methods<sup>16</sup>
- Unencumbered from legacy logistics arrangements with optionality to minimise capital by utilising Stanmore infrastructure at the Isaac Plains Complex and Poitrel

#### Tenure Location





#### Glossary of Terms and Footnotes



Term Meaning

ΑŚ Australian Dollar AC Alternating Current ΔSP Average Sales Price BOF Blast Oxygen Furnace

FBITDA Farnings before Interest, Tax, Depreciation and Amortisation

FD Fagle Downs FDS Fagle Downs South FOB Free on Board FWD Forward

FΧ Foreign Exchange HCC Hard Coking Coal Κt Thousand Tonnes

I FIP Low Emissions Investment Partnership

Mbcm Million Bank Cubic Metres

Mt Million Tonnes MW Mega Watts

PCI Pulverised Coal for Injection

PLV HCC Premium Low Volatile Hard Coking Coal

PΡΔ Power Purchase Agreement

R10N Ramp-10 North

RAP Reconciliation Action Plan

ROM Run-of-mine

SAFR Serious Accident Frequency Rate

SFA South-east Asia SWC South Walker Creek

TCFD Task Force on Climate-Related Financial Disclosures

TSI The Steel Index

TSR Total Shareholder Returns

Year-to-Date

USŚ United States Dollar

YoY Year-on-Year

YTD

- Serious Accident Frequency Rate (SAFR), measured per million hours (industry average used is 12 month rolling average)
- Reported as of March 31, 2024, by Resources Safety and Health Queensland
- FOB cash cost per tonne sold (excluding third party coal purchases), including IFRS-16 lease accounting and excluding inventory movement, royalties, purchased coal and nonoperating foreign exchange balance sheet remeasurements. Walk-forward figures may differ due to rounding
- Underlying EBITDA excludes non-operating adjustments, comprised of one-off transaction costs and gains, impairment charges and closure and other non-regular costs
- Aggregate Debt includes the outstanding principal of any balance sheet loans and finance leases, excluding lease liabilities accounted for under IFRS-16, premia funding and any marked-to-market hedging positions. Net Cash (Debt) is calculated as Aggregate Debt less unrestricted cash. Walk-forward figures may differ due to rounding
- 1H 2023 comparison figures approximate a January 3, 2023, to June 30, 2023, average AUD/USD of 0.6676 and a June 30, 2023, closing rate of 0.6630, 2022 comparable saleable production figures comprise 8-months of production only.
- Refer to ASX Announcement "Refinance of Debt Facilities" dated August 26, 2024
- Total Shareholder Returns from June 30, 2023, to June 30, 2024, assuming for dividend reinvestment and excluding franking credits
- Non-Operating Adjustments for 2024 includes; one-off transaction gain on sale of Wards Well of US\$96 million, offset by impairment charges of US\$55.8 million, closure and other non-regular costs of US\$3.8 million, and acquisition and other transaction costs of US\$4.7 million.
- Closing share price as of June 28, 2024, of A\$3,54/sh and closing AUD/USD of 0,6624
- Refer to ASX Announcement "Completion of Eagle Downs Transactions" dated August 13, 2024. AUD/USD converted at closing rate on date of completion of 0.6594 11.
- Assumes AUD/USD of 0.7000 to convert A\$50 million working capital facility for illustrative purposes
- Assumes average AUD/USD of 0.6825 for 2024, in-line with guidance disclosed on February 26, 2024. All figures presented on a nominal basis and may differ due to rounding. Investors are cautioned not to place undue reliance on the forecasts provided, particularly in light of the general volatility in coal prices as well as the significant uncertainty surrounding global inflation and global economic outlook
- Assumes average AUD/USD of 0.6623 for 2024, in-line with consensus. All figures presented on a nominal basis and may differ due to rounding. Investors are cautioned not to place undue reliance on the forecasts provided, particularly in light of the general volatility in coal prices as well as the significant uncertainty surrounding global inflation and global economic outlook
- Refer State of the Energy Market 2023, published by the Australian Energy Regulator
- Refer to ASX Announcements "Stanmore Resources to Acquire 50% interest in Eagle Downs" dated February 12, 2024, and "Stanmore Resources to Acquire Remaining 50% Interest in Eagle Downs and 100% Interest in Eagle Downs South" dated April 5, 2024