

# Integrated Research Limited (ASX: IRI) FY2024 Annual General Meeting

25 November 2024



## **Disclaimer**



#### SUMMARY INFORMATION

This document and the associated transcript (together "the presentation") has been prepared by Integrated Research Limited (ABN 76 003 588 449) (IRI). The presentation provides general background information about IRI's activities current at the date of preparation. IRI is not responsible for updating, and does not undertake to update, the presentation. It contains information in a summary form and does not purport to be complete. It should be read in conjunction with IRI's other announcements released to ASX (available at www.aSx.com au).

#### NOT INVESTMENT ADVICE

The information contained in the presentation does not constitute investment or financial product advice or a recommendation to acquire shares or other financial products. It does not take into account the investment objectives, financial situation or needs of any particular investor. Investors should consider these factors, with professional advice if appropriate, before making an investment decision.

#### FINANCIAL INFORMATION

All dollar values are in Australian Dollars (A\$) unless stated otherwise. All financial information is presented in respect of the year ended 30 June 2022 unless stated otherwise. The presentation contains certain non-IRRS financial measures that IRI believes is relevant and appropriate to understanding its business. The presentation uses proforma subscription revenue, which is used consistently without bias year on year for comparability and to present a clear view of underlying results. The basis of preparation and a reconciliation to statutory results is provided in the appendix to this presentation. A number of figures, amounts and percentages in the presentation are subject to the effect of rounding.

#### FORWARD LOOKING STATEMENTS

The presentation contains certain "forward-looking statements". The words "anticipate", "believe", "expect", "project", "forecast", "estimate", "likely", "intend", "should", "could", "may", "target", "plan" and other similar expressions are intended to identify forward-looking statements. Indications of, and guidance on, future earnings and financial position and performance are also forward-looking statements. While due care and attention has been used in the preparation of forward-looking statements, they are not guarantees of future performance and involve known and unknown risks, uncertainties, assumptions and other factors, some of which are beyond the control of IRI, that may cause actual results, conduct, performance or achievements to differ materially from those expressed or implied in such statements. There can be no assurance that the actual outcomes will not differ materially from these statements. You are cautioned not to place undue reliance on forward-looking statements, particularly in light of the current economic climate and the significant volatility, uncertainty and disruption caused by the outbreak of COVID-19. Neither IRI nor any other person gives any representation, warranty. assurance or guarantee that the occurrence of the events expressed or implied in any forward-looking statements in the presentation will actually occur. All forward looking statements in the presentation reflect views only as at the date of this presentation. Except as required by applicable law or the ASX Listing Rules, IRI disclaims any obligation or undertaking to publicly update any forward-looking statements, whether as a result of new information or future events or otherwise.

#### PAST PERFORMANCE

Statements about past performance are not necessarily indicative of and should not be relied upon as an indication of, future performance.

#### **NOT AN OFFER**

The presentation is for information purposes only and is not a prospectus, product disclosure statement or other disclosure or offering document under any law. The presentation does not constitute or contain an offer, invitation, solicitation, recommendation, advice or recommendation with respect to issue, purchase, or sale of any shares or financial products in any jurisdiction. The presentation does not constitute an offer to sell, or a solicitation of an offer to buy, any securities in the United States or to any 'US person' (as defined in Regulation S under the US Securities Act of 1933, as amended (Securities Act) (US Person)). Securities may not be offered or sold in the United States or to US Persons absent registration or an exemption from registration. IRI shares have not been, and will not be, registered under the Securities Act or the securities laws of any state or jurisdiction of the United States.

#### **GENERAL**

Each of IRI, its related bodies corporate and their respective affiliates, officers, employees, agents and advisers, to the maximum extent permitted by law, expressly disclaim any and all liability in respect of any expenses, losses, damages or costs (including indirect or consequential loss) arising from or in connection with this presentation or the information contained in or omitted from it, including, without limitation, any liability arising from fault, negligence or otherwise. No representation or warranty, express or implied, is made as to the fairness, currency, accuracy, reliability or completeness of information contained in the presentation. The information in the presentation remains subject to change without notice.

# How to ask a Question?



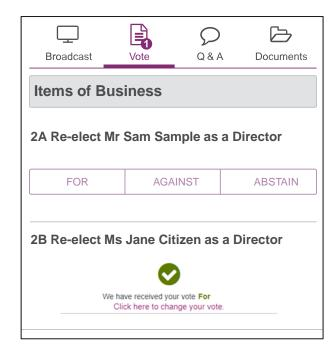
- To ask a written question select the Q & A icon
- Select the topic your question relates to from the drop-down list
- Type your question in the text box and press the send button
- To ask a verbal question, follow the instructions below the broadcast window

Broadcast Vot	e Q&A	Documents
Your question(s)		
You may enter a question Select Topic ▼ Questions are limited to 2000	characters.	OW.  Send  character(s)

## How to Vote?



- When the poll is open, select the vote icon at the top of the screen
- To vote, select either For, Against or Abstain
- You will see a vote confirmation
- To change or cancel your vote "click here to change your vote" at any time until the poll is closed





# Chair's Address Peter Lloyd



# CEO Address lan Lowe





A year of strong financial performance and people / strategy reset, designed to drive growth

## **Strong Financials**

TCV up 22% Revenue up 19% NPAT up 963%\*

## Robust Growth in Americas and Europe

Americas TCV up ~50% Europe TCV up ~30%

## Reset For Product Led Growth Strategy

Focus on customer led innovation and M&A initiatives

#### **Board Refresh**

Growth oriented Board appointed

# Balance Sheet Flexibility

Net cash of \$31.9m to assist in driving growth strategy

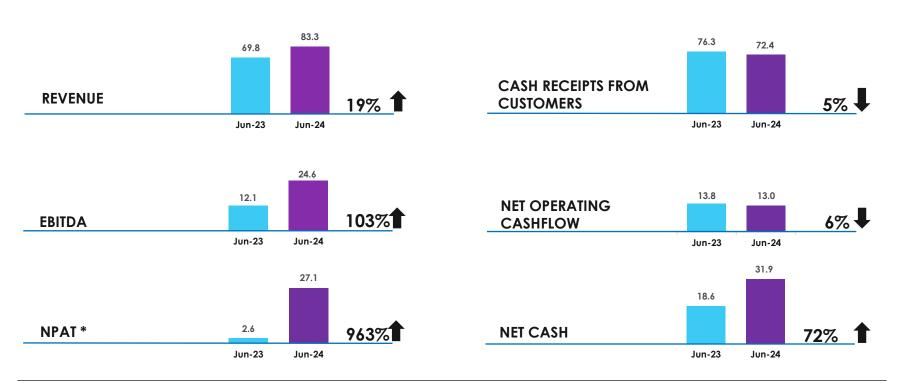
# Re-instated Dividend

Declared 2.0 cents per share, fully franked, dividend





Improving market dynamics and prudent cost management drives profits

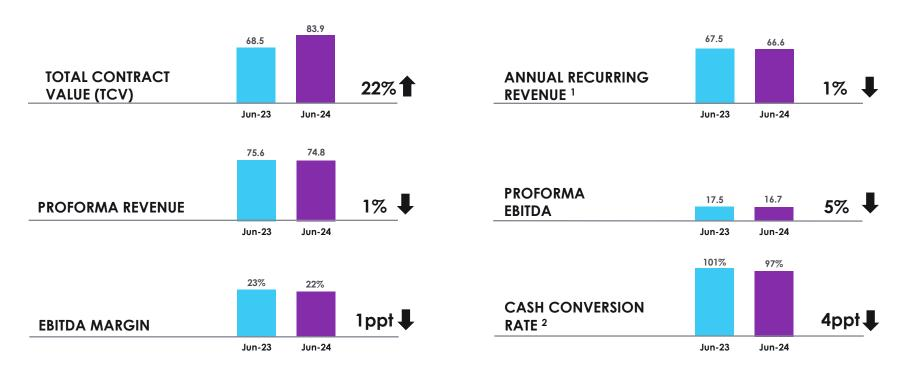


<sup>\*</sup>Jun-23 NPAT excludes \$31.8M impairment of goodwill and intangible assets





Strong year for renewals



Note: Proforma revenue is a non-statutory alternate view of term licence and maintenance revenue (unaudited); refer to appendix for calculations 1. ARR (Annual Recurring Revenue) means monthly recurring revenue as of 30th of June multiplied by 12

<sup>2.</sup> Cash conversion rate equals cash receipts divided by proforma revenue

## Capital Management and Dividend



### IR's Capital Allocation Priorities:

#### Invest in innovation:

- Allocate up to an additional 10% of TCV annually to product innovation for new revenue streams
- M&A considered if right-sized, synergistic, in growth markets and supportive of product strategy
- Targeting 3 5-year payback

#### Contingency Reserves:

 Maintain adequate working capital to support day-to-day operations and manage cash needs

#### Shareholder returns:

- Board declared a \$0.02 dividend, fully franked
- Dividend policy as a minimum 25% of Free Cash Flow (with Board discretion), to provide flexibility & sustainability

## IR operates in the Observability market



#### What is 'Observability'?

Real time observation of critical technology & infrastructure performance, including:

- Log management
- Application performance monitoring
- Infrastructure monitoring

#### Use cases include:

- Performance management/optimisation
- Security
- Compliance

### The market is moving:

- Data driven technology such as Machine Learning & Al is opening up a new wave of innovation
- Enterprise clients are looking for new products that create new value

# IR's Observability Offering





## powered by **Prognosis**

## Collaborate



Enterprise UC

Contact Center

Service Provider

## **Transact**



Cards

High Value Payments

Real-Time Payments

## Infrastructure



NonStop

## Global, blue chip client base

Long-term, high value relationships based on mission critical solutions



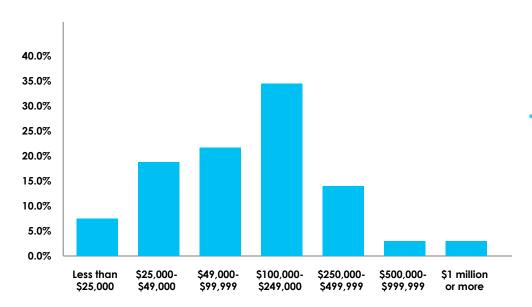


companies



## Observability is a non-discretionary item





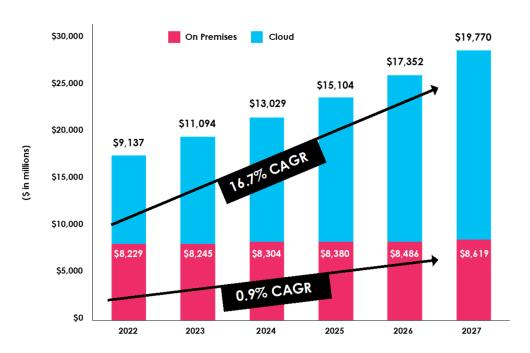
 For approximately 53% of revenue generating services, the cost for 1 hour of critical infrastructure downtime is greater than USD \$100k

Source: IDC and William Blair Equity Research

## Observability is a large and growing market...

(USD investment in Observability solutions)



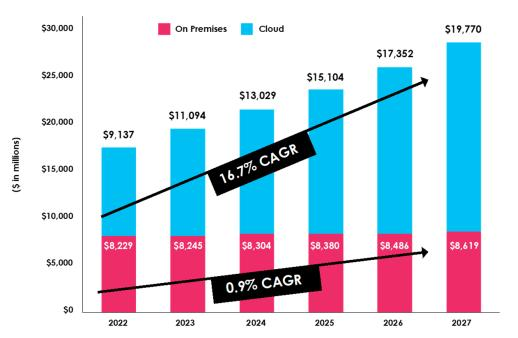


- Adoption of cloud based solutions is driving market growth
- On-Premises remains a large market and holding ground
- Enterprise clients are moving to a hybrid model: combination of on-premises + cloud
- IR provides both on-premises and cloud solutions

Source: IDC and William Blair Equity Research

## IR provides solutions for both the on-premises and cloud segments...





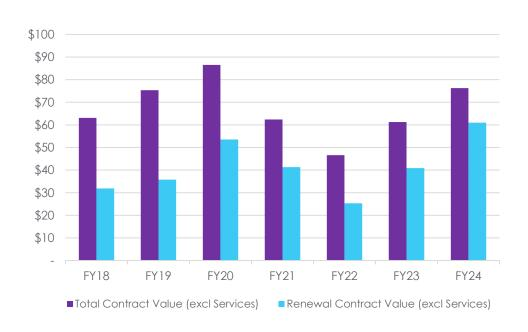
 IR offering is well differentiated in the low growth 'on-premises' segment, but not well differentiated in the high growth 'cloud' segment

- Clear product differentiation aligned to the high growth cloud segment best positions the company for growth
- The market is evolving: enterprise clients are looking for new products to extract new value from their Observability data

Source: IDC and William Blair Equity Research

## Growth in non-renewal revenue is central to sustained growth





- YOY revenue contribution from contract renewals is variable, and was significant in FY24.
- New products aligned with the high growth cloud segment:
  - Maximises our growth opportunity
  - Differentiates our cloud offering

## What does it mean..?



### We need to evolve for growth.

- Generate new revenue by creating the new products we know enterprise clients need:
  - New revenue from existing clients
  - New revenue from new clients
  - Clearly differentiate our cloud based offering
- Focus the sales approach:
  - Target enterprise clients that meet our ideal client profile (ICP): enterprises of 10,000+ seats managing a hybrid technology ecosystem (on-prem + cloud)

## Evolve our value proposition with new products & capabilities



#### **Current State**



#### **Future State**

- What is going wrong in my technology ecosystem?
- What does it mean for my customers and my employees?
- •What can I anticipate might go wrong in the future and how do I avoid it?
- •I've identified the problem, how do I fix it?



**EXPERIENTIAL** 

REMEDIATE

**PREDICTIVE** 

User experience metrics: customers and employees

Remedy performance issues across the IT ecosystem directly from Prognosis.

Advance predictive capabilities via machine learning and AI (IR Labs)

## Leveraging existing assets

- Utilise the data, IP and expertise we already have
- IR Labs capability (Machine Learning & AI)
- Global, blue chip client base
- Global sales organisation

## powered by **Prognosis**

IR Labs

#### Collaborate



Enterprise UC

Contact Center

Service Provider

#### Transact



Cards

High Value Payments

Real-Time Payments

#### Infrastructure



NonStop



Big Data, Real Time

Machine Learning

ΑI

## In Summary...



- Observability is a large and growing market opportunity (\$28B by 2027)
- IR has a proven, established offering and a global blue chip client base
- Generate more new client revenue by creating new capabilities
- Continue to focus the sales approach (ICP)
- Modernise & simplify
- Management discipline: execute within the existing budget framework

## FY25 Priorities & Observations



- New product capabilities to launch in 2H FY25 and ongoing
- Innovation via IR Labs to accelerate
- Value of FY25 contract renewals softer than FY24 and weighted to 2H
- Targeting improving renewal rate for Collaborate, to wash through off the back of focus on ICP
- Value of sales pipeline attributable to new clients/revenue expected to continue to lift
- Revenue contribution from new clients/revenue to improve in line with the current sales cycle
- The effective tax rate is expected to normalise in FY25 given brought forward R&D tax credits utilised in FY24

## Our strengths are considerable...



- Foundational elements of IR's business remain critically valuable:
  - Independence: IR is a specialist monitoring technology provider, not a vendor
  - Aggregation: the Enterprise technology supply chain is becoming more fragmented and more complicated - IR aggregates multiple vendors into a single view encompassing on-premises and cloud based solutions
  - Vendor agnostic: IR remains vendor agnostic, compatible with dozens of global technology vendors including those with the largest market share
- IR has market leading knowledge and expertise (we can execute)
- IR has a superior client register (we are trusted)

## Vision...



To become the world's leading independent provider of business critical technology & infrastructure intelligence.