

A BETTER WAY TO PAY

1H 2016 RESULTS PRESENTATION / 29 FEBRUARY 2016

Disclaimer and importance notice

The information contained in this presentation has been prepared by zipMoney Limited ACN 139 546 428 (Company).

This presentation is not an offer, invitation, solicitation or other recommendation with respect to the subscription for, purchase or sale of any securities in the Company. This presentation has been made available for information purposes only and does not constitute a prospectus, short form prospectus, profile statement or offer information statement. This presentation is not subject to the disclosure requirements affecting disclosure documents under chapter 6D of the corporations act 2001 (cth). The information in this presentation may not be complete and may be changed, modified or amended at any time by the company, and is not intended to, and does not, constitute representations and warranties of the Company.

The Company does not have a significant operating history on which to base an evaluation of its business and prospects. Therefore, the information contained in this presentation is inherently speculative.

The information contained in this presentation has been prepared in good faith, neither the Company or any of its directors, officers, agents, employees or advisors give any representation or warranty, express or implied, as to the fairness, accuracy, completeness or correctness of the information, opinions and conclusions contained in this presentation. Accordingly, to the maximum extent permitted by law, none of the company, its directors, employees or agents, advisers, nor any other person accepts any liability whether direct or indirect, express or limited, contractual, tortuous, statutory or otherwise, in respect of, the accuracy or completeness of the information or for any of the opinions contained in this presentation or for any errors, omissions or misstatements or for any loss, howsoever arising, from the use of this presentation.

This presentation may contain statements that may be deemed "forward looking statements". Forward risks, uncertainties and other factors, many of which are outside the control of the Company can cause actual results to differ materially from such statements. Such risks and uncertainties include, but are not limited to, acquisition and retention of customers, commercialisation, technology, third party service provider reliance, competition and development timeframes, product distribution and usability of zipMoney's products depend upon various factors outside the control of the Company including (but not limited to) device operating systems, mobile device design and operation and platform provider standards, reliance on access to internet, limited operating history and acquisition and retention of customers, reliance on key personnel, maintenance of key business partner relationships, reliance on new products, management of growth, brand establishment and maintenance, A number of the Company's products and possible future products contain or will contain open source software, and the company licenses some of its software through open source projects, which may pose particular risks to its proprietary software and products in a manner that could have a negative effect on its business, the Company's intellectual property rights are valuable, and any inability to protect them could reduce the value of its products and the company's products may contain programming errors, which could harm its brand and operating results, the company will rely on third party providers and internet search engines (amongst other facilities) to direct customers to zipMoney's products, competition, changes in technology, security breaches, insurance, additional requirements for capital, potential acquisitions, platform disruption, ability to raise sufficient funds to meet the needs of the Company in the future, Company's operational history is limited and reliance on key personal, as well as political and operational risks, and governme

The Company makes no undertaking to update or revise such statements, but has made every endeavour to ensure that they are fair and reasonable at the time of making the presentation.

Investors are cautioned that any forward-looking statements are not guarantees of future performance and that actual results or developments may differ materially from those projected in any forward-looking statements made.

Who is zipMoney?



zipMoney, an early mover in the digitised consumer finance space

Licensed and regulated credit provider

Managed by team with 35+ years in retail finance

Transparent, responsible and fairly priced consumer credit products

Our Mission

Offering payment flexibility and integrated checkout experiences

Mission to boost conversions and increase client sales, risk-free

Platform entirely digital, proprietary decisioning, credit engine and use of Big Data



1H 2016 Highlights

- Listed on ASX Sep-15, raised \$5m @ 20c
- Established \$100m securitisation warehouse backed by Victory Park Capital, becomes AFSL licensee
- Core team in place, 30 FTEs in operations, product & technology, sales
- Significant increase in half-year growth (revenue up 900%, transaction volume up 650%), ~\$15M in transaction volume originated on platform at Dec-15
- Continued strong growth in 2016, with January volumes up 31% on December
 - More than 10,000 customers, 350 merchants
 - Launches *No Interest Ever* product accelerating customer acquisition through targeting lower ASPs

1H 2016 Financial Results

December half-year comparison

1H 2016	1H 2015
751,448	73,397
924%	n/a
(1,775,851)	(281,396)
(5,089,904)	(320,764)
(4.69)	(0.58)
	751,448 <i>924%</i> (1,775,851) (5,089,904)

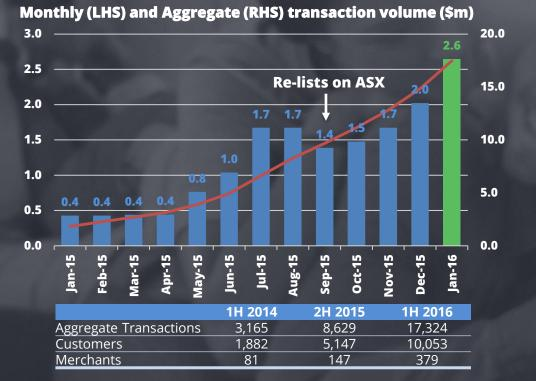
Cashflow Operations	(583,916)	n/a
Cashflow Investing	(261,389)	n/a
Cashflow Financing	4,046,803	n/a
Net mvmt	3,201,498	n/a
Cash period end	4,226,950	n/a

1. Revenue from ordinary activities (includes merchant fees, customer fees)

2. Underlying EBITDA normalised for listing costs (2.3m), Share payments (253k) and convertible note costs (525k)

- Maiden revenue result as re-listed Company up 924% on 1H 2015
- Revenue derived from merchant (35%) and customer fees (65%)
- Statutory result includes \$2.3m associated with the cost of listing
- Financing cashflows include receivables growth (\$6m), debt drawdown (\$4.5m) and share issuance (\$6.1m)
- Cash at bank \$3.53m (excludes \$693k in restricted cash)

Strong 1H 2016 Results, January up 31%...



- Strong month-on-month (mom) volume growth since listing
- Close to \$20M written on platform
- Dec-15 saw largest month ever \$2M in volume
- Beaten by Jan-16, \$2.6m in new loan originations (up 31% mom) and revenue of \$237,438 (up 41%)
- Over 10,000 customers, 350 locations online and in-store

Strong loan book performance in half...

Half-year comparison

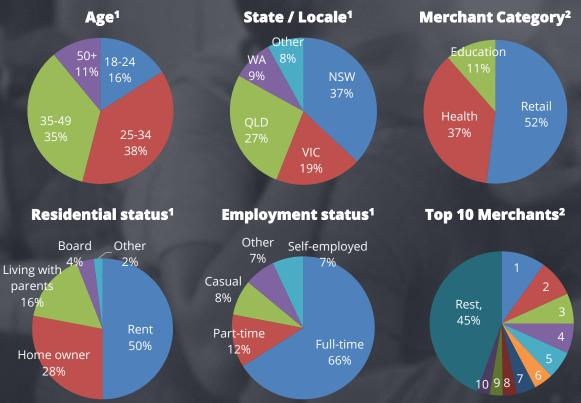
All figures \$	1H 2016	2H 2015	1H 2015
Receivable/Loan Book	8,911,939	2,916,660	833,851
% growth	206%	250%	
Credit Capacity ¹	21,044,587	8,325,240	2,007,085
Transactions	9,902,582	3,536,606	1,308,119
% growth	180%	170%	
Repayments	3,701,500	1,479,406	428,118
	ne la		
Arrears ²	2.19%	1.54%	0.42%
Bad Debt ³	0.73%	0.51%	0.01%

Note: above comparison based on previous half, rather than previous corresponding period

- 1. Credit capacity calculated as aggregate of active customer credit limits
- 2. Reported arrears are defined as accounts 60 days or more overdue
- 3. Bad debts are written off in line with policy after 180 days

- Receivables up 200% on June half (2H 2015)
- \$21m in credit capacity, 42% utilisation; average \$2,000 per borrower
- Healthy repayment profile, 9-10% of book repaid each month
- Credit performance in line with management projections
- Bad debts well below industry benchmarks of ~3%

Diverse loan portfolio, diverse end-industries...



- Strong penetration under under 35s
- National footprint, exposure to eastern seaboard
- 28% of borrowers are home-owners, 66% are employed full-time
- No reliance on any single merchant or end industry
- No single merchant accounts >10%, top 10 accounts for ~55% of volume

- 1. Data based on customer receivables (current)
- 2. Data based on transaction volume over December quarter

Securitisation warehouse operational...

- \$107.67 million⁴ in committed wholesale debt financing
- Asset-backed, securitisation warehouse (zipMoney Trust 2015-1)
- 2 year maturity with options to extend; interest only
- Facility secured against underlying pool of receivables, no credit recourse back to zipMoney
- Pricing on all classes of notes (unrated) is undisclosed
- zipMoney trust manager/servicer

All figures \$	1H 2016	2H 2015	
Receivables and customer loans ¹	8,911,939	2,916,660	
Cash held by securitisation warehouse ² (restricted)	693,169	961,060	
Total	9,605,109	3,877,720	
Borrowings related to Receivables	8,510,000	3,555,000 ³	
 Provision for bad debt in Dec-15 and Jun-15 of \$296,491 and \$86,802, respectively Reflects cash in zipMoney Trust 2015-1 (Dec-15); in Jun-15 reflects restricted cash on 			

\$100m committed by VPC, \$6.67m committed by private Class B investors and \$1m

zipMoney balance sheet (prior to establishment of trust) Borrowings exclude any working capital loans

invested by zipMoney as a 'first loss' position

9

Go-To-Market strategy in place...

Board adopting a more aggressive roll out strategy to capitalise on zipMoney's strong product market fit.

2 key appointments in 2015 to spearhead strategy:

- Craig Dufficy (National Sales Manager)
- Jonathan Kelly (Director Merchant Services)

Hand-picked team of 10 BDMs* and AMs; past experience with PayPal and FlexiGroup

Existing relationships across retail, education, health, hospitality channels

Now servicing national accounts in all major states and territories; personnel in NSW, QLD and VIC

* Business Development Managers (BDM) and Account Managers (AM)



Craig Dufficy National Sales Manager

15+ years experience in credit cards, interestfree, consumer & sales finance. Formerly National Sales Manager at FlexiGroup and Lombard.

Jonathan Kelly Director Merchant Services

10+ years experience across Australasia in strategy, sales and marketing in merchant services and payments. Formerly Head of Retail Services at PayPal. We are growing in all categories – electricals, appliances, furniture, sports & outdoors, auto, food, health and education...



Significant market opportunity in Australia...









OPPORTUNITY

- Online and instore
- Over 200 partners

- Dental, cosmetic, elective health
- \$5m on platform, 20 partners

• Fee for service

Enter late 2016

- Work with large, credible players
- Over 25 partners

Source: IBIS and ABS (2014), Quantium, Wotif Scheme 2014, zipMoney estimates

Continuing to bolster in-house technology...

Core product & technology team in place (10) sourced from big-4 banks with proven experience in the finance, payments and loyalty sectors.

zipMoney system implemented using latest in cloud-based technologies. Multitenanted environment, dynamic scaling, industry standard security practises

All core areas of technology owned and managed in-house, agile methodology, rapid development and deployment.

Technology focus on consumer products, integration services (API, SDKs), merchant services and in-store payments.

Customer and behavioural data-models / business intelligence supports proprietary next-generation decision software.

Strong focus on product, new initiatives...

Continued investment in product development and innovation to remain at the forefront of digital retail finance and payments.

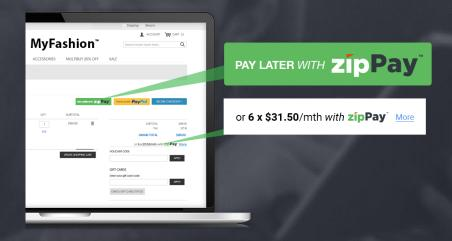


- Launch of *No Interest Ever* product **zipPay**
 - Digital wallet (no credit card)
- Omni-channel solution
- 100% automation



In-store payments

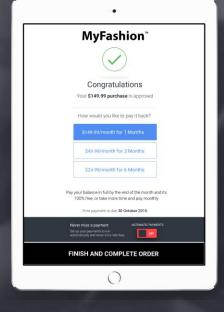
- Native app development
- Customer onboarding
- Seamless processing



zipPay simple sign-up, 100% automation...



	MyFashion [™]	
	Hi John	
	Thanks we have most of what we need	
Plea	se make sure this information is correct	
÷	John Craig	
9	35 small street, Ryde	
\simeq	johncraig@gmail.com	
	0413 828 029	
۵	04 MAR 1989	
		EDIT
	Enter the SMS code we just sent you	
	SMS code	
	Resend the code	
	OK, NEXT	
	0	



zipMoney's proven value proposition...



+27%

Share of checkout

الملام

A fashion label, Case Study

+61%

Average order value

Repeat transactions

x 3.4

" Our sales have increased by over 20% with zipMoney. The account concept has really driven repeat purchasing behaviour and brand loyalty – customers can sign up on the fly. zipMoney makes it very simple for customers to buy what they love today and pay for it later, particularly for new range releases "

Simon Griffin, Kitten D'Amour

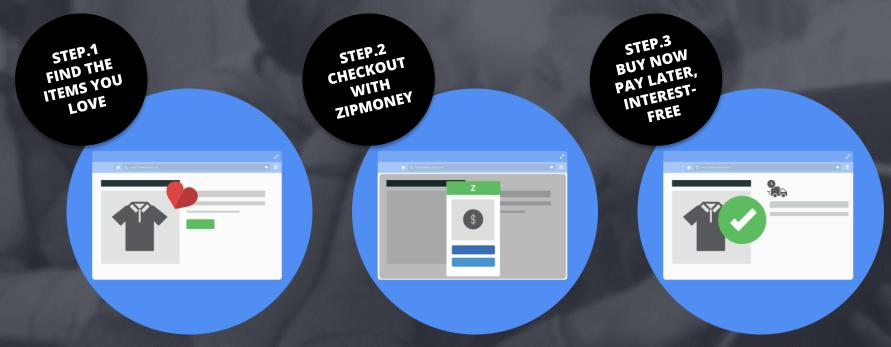
ASX: ZML Corporate Overview

Description	Shares	Options ¹	Performance shares ²
Currently on issue	157,196,888	6,725,000	46,544,878

Market Capitalisation ³ @ 35c (undiluted)	\$55.0m
Cash (as at 31 Dec 2015) ⁴	\$3.5m
Enterprise Value	\$51.4m
Founders and Management	~43%

- 1. 5m shares @ exercise price 20c and 1.725m @ 70c.
- 2. Performance shares related to vendor and advisors. Excludes 20m performance shares issued to Columbus Capital who were unable to achieve the agreed performance hurdles and consequently unlikely to convert to ordinary shares.
- 3. Share price as at Friday 26 February 2015.
- 4. Excludes \$693,169 in restricted cash in securitisation warehouse (zipMoney Trust 2015-1)

Using zipMoney is quick and easy...



Offering payment flexibility and seamless checkout experiences online and in-store



Thank You!

web: zipmoneylimited.com.au

email: investors@zipmoney.com.au phone: (02) 8294-2345