## **Noumi Limited**

2022 Results

29 August 2022



### Important notice and disclaimer

#### **Summary Information Only**

This presentation criteria contains general information about Noumi Limited and its consolidated entities ("Noumi Limited") and its activities current as at the date of this presentation. It is provided in summary and does not purport to be complete. You acknowledge and agree that you will rely on your own independent assessment of any information, statements or representations contained in this presentation and such reliance will be entirely at your own risk.

#### Disclaimer

Noumi Limited and its related bodies corporate and associated entities and each of their respective officers, employees, associates, agents, auditors, independent contractors and advisers, do not make any representation, guarantee or warranty, express or implied as to the accuracy, completeness, currency or reliability (including as to auditing or independent verification) of any information contained in this presentation and do not accept, to the maximum extent permitted by law:

- (a) any responsibility arising in any way for any errors in or omissions from any information or for any lack of accuracy, completeness, currency or reliability of any such information made available:
- (b) any responsibility to provide any other information or notification of matters arising or coming to their notice which may affect any information provided; and
- (c) any liability for any loss or damage (whether under statute, in contract or tort for negligence or otherwise) suffered or incurred by any person as a result of or in connect with a person or persons using, disclosing, acting on or placing reliance on any information contained in or omitted from this presentation, whether the loss or damage arises in connection with any negligence, default or lack of care or from any misrepresentation or any other cause.

#### Forward-looking statements

This presentation may contain forward-looking statements. All statements other than statements of historical facts included in this presentation are forward-looking statements. Forward-looking statements may include, without limitation, statements relating to Noumi Limited's financial position and performance, business strategy, plans and objectives of management for future operations. Forward-looking statements involve known and unknown risks, uncertainties and other factors (many of which are beyond Noumi Limited's control) and which may cause actual results to differ materially from those expressed in the statements contained in this presentation. Some of the important factors that could cause Noumi Limited's actual results, performance or achievement to differ materially from those in any forward-looking statements include (among other things): the risks and uncertainties associated with the ongoing impacts of COVID-19, levels of demand and market prices, climatic conditions in Australia and overseas, the ability to produce, process and transport goods profitably, the actions of competitors, potential Geopolitical events and inflation impacts. Forward-looking statements should not be relied on, particularly in light of the current economic climate and the significant volatility, uncertainty and disruption caused by the COVID-19 pandemic. No representation, guarantee, or warranty (express or implied) is given as to the accuracy, completeness, likelihood of achievement or reasonableness of any forecasts, projections or forward-looking statements contained in this presentation. Except as required by applicable regulations or by law, Noumi Limited does not undertake any obligation to publicly update or review any forward-looking statements, whether as a result of new information or future events. This presentation should not be relied upon as a recommendation or forecast by Noumi Limited.

#### No offer of securities

Nothing in this presentation should be construed as either an offer or invitation to sell or a solicitation of an offer to buy or sell Noumi Limited securities in any jurisdiction.

#### Non-IFRS information

Operating Profit, Statutory EBIT and Statutory EBITDA are unaudited, non-IFRS financial information.

## Agenda



FY22 OVERVIEW

01

**COMPANY EVOLUTION** 

02



**FINANCIAL PERFORMANCE** 

03



**STRATEGY** 

04



**CLOSING REMARKS** 

05





## **FY22 Overview**



# Encouraging result in complex trading conditions MILKLAB leads strong Plant-based Beverages growth outcome



Reset, Transform, Grow strategy delayed by COVID-19, rising inflation and geopolitical uncertainty

Plant-based Beverages a standout performance, with revenue up 7% and adjusted operating EBITDA up 30%

Market leading MILKLAB brand set to continue strong domestic and export growth following resolution of US litigation

Dairy & Nutritionals challenges include COVID-19 disruption and cost inflation

Responses include dropping unprofitable product lines, cost controls and Q4 productivity improvements

Impairment reflects recent increases in global capital costs, material costs and incomplete export price negotiation

## **FY22 Financial & Operating Metrics**



\$522.3m



89.7ML \*\*

Plant-based sales

**15.7%** 



(5)

\$7.3m \( \frac{1}{68\%} \)
Adj Op EBITDA<sup>1</sup>



246.3ML

Dairy UHT sales





\$161.1m

Statutory net loss after tax



**21T** 

**Lactoferrin sales** 

1. Adjusted Operating EBITDA excludes discontinued operations, restructuring costs, US litigation settlement and associated costs, onerous contracts provision and other non-trading items, pre-AASB 16

2. Excludes Cereal & Snacks divested in March 2021 and Specialty Seafood divested in November 2021

## **FY22 Strategy Achievements**

'Reset, Transform, Grow' transformation program that will return the Company to long-term, sustainable and profitable growth

- V
- **Reset Achievements** include US litigation settlement, Sale of Specialty Seafood and sale of shareholding in AFMH
- **V**
- **Transformation progress** workforce training, deletion of unprofitable lines, and productivity gains as lockdowns abated
- Transformation next steps embed improvements, rebuild export margins in dairy
- Plant-based business firmly in **growth phase** anchored by MILKLAB and Australia's Own brand strength
- Next phase of growth beginning to get traction SEA grows and new products such as OAT grows





# Company's Transformation and Evolution



## **FY22** puts Noumi firmly in the Transform phase



#### **RESET**

The financial, structural, operational and cultural **Reset** of the Company was substantially completed in FY21 with the Convertible Note recapitalisation and re-listing



#### **TRANSFORM**

Actions to **Transform** the Company are underway, with operational improvements across the business already driving improved sales, earnings performance and with our new values incorporated into all work practices



#### **GROW**

Those improvements provide the springboard to **Grow** the business through three pillars: Products, Channels and Geographies

## Transform - What has been achieved so far?

#### The Company has made significant progress on the turnaround since June 2020

#### **Financial Improvement**

- Encouraging FY22 result in face of external pressures due to COVID-19, cost inflation and geopolitical uncertainty
- ✓ Plant-based Beverages gaining share and securing new markets, recording strong year-on-year arowth
- ✓ US litigation settled, with license agreement terminated, removing all restrictions on expansion in plant-based beverages
- ✓ Sale of AFMH shareholding to meet obligations under the US settlement agreement
- ✓ Adjusted Operating EBITDA¹ from continuing operations<sup>2</sup> of \$7.3m down 68% on FY21

#### **Development of detailed business** plan and operating strategy

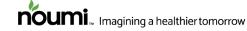
- ✓ Operational excellence programs commenced at sites, enabling clearer performance targets
- ✓ New Product Pipeline developed for longer term growth
- ✓ Detailed business plan and processes have been developed to drive financial performance and operating decisions
- ✓ Transformation Program has been established to implement and drive turnaround
  - ✓ A number of seament-level initiatives have been identified and implementation commenced
  - ✓ Argon Consulting has been appointed to assist with execution
- ✓ Sale of Specialty Seafood completed

#### **Board and Management renewal**

- ✓ Board changes implemented:
  - New Independent Chair
  - Majority of Independent Directors on the Board
  - New Independent Chair of Finance and Audit committee
- ✓ Management changes include:
  - ✓ Added CCO and CMO to Executive Leadership team
  - New CFO completes the build of an effective and operationally orientated executive team - aligned to transform and grow strategy
  - Several new and replacement operational roles to drive efficiency and planning have been filled

#### **Cultural and Governance change**

- Cultural and leadership change program implemented, driving new values, measurable behaviours, accountability, collaboration and co-ordination across the business
- ✓ Full employee survey completed to assist in delivering change
- ✓ New incentive program implemented, tied to financial and operational turnaround and aligned with shareholder value and culture change outcomes
- ✓ Updated accounting and governance policies
- ✓ Tightened management controls, delegations of authority and operating procedures
- New management framework and policies under development and implementation in progress



<sup>1.</sup> Adjusted Operating EBITDA excludes discontinued operations, restructuring costs, US litigation settlement and associated costs, onerous contracts provision and other non-trading items, pre-AASB 16

# Financial Performance



## FY22 Financial Performance (continuing operations<sup>2</sup>)

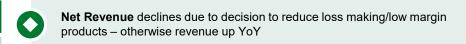
\$ million	FY22	FY21 <sup>1</sup>	Change	Change (%)
Net Revenue	522.3	547.3	(25.0)	(4.6)
Adj Operating EBITDA <sup>3</sup>	7.3	22.5	(15.2)	(67.5)
Adj Operating EBITDA margin % <sup>3</sup>	1.4	4.1		(2.7bps)
Net Loss after tax	(161.1)	(38.6)	(122.5)	(n.m.)

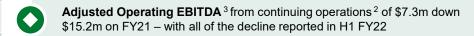
Net Loss after tax	(161.1)	(38.6)	(122.5)	(n.m.)
\$ million	FY22	FY21	Change	Change (%)
Cash and Cash Equivalents	16.2	31.7	(15.5)	(48.9)
Financial Debt (excluding CN)	(104.3)	(98.9)	5.4	5.5
Convertible Notes Debt	(253.1)	(251.0)	2.1	0.8
Shareholder equity	(149.0)	1.5	(150.5)	(n.m)

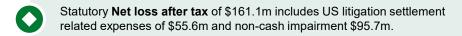
104.1

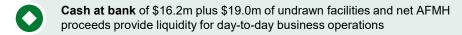
252.5

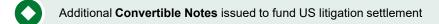
(148.4)

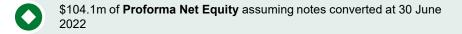














Proforma Net Equity (Con Note

classed as equity not debt)

(58.8)

<sup>1.</sup> All FY21 figures restated for reclassification of Specialty Seafood business to discontinued operations

<sup>2.</sup> Excludes Cereals & Snacks operations divested in March 2021 and Specialty Seafood divested in November 2021

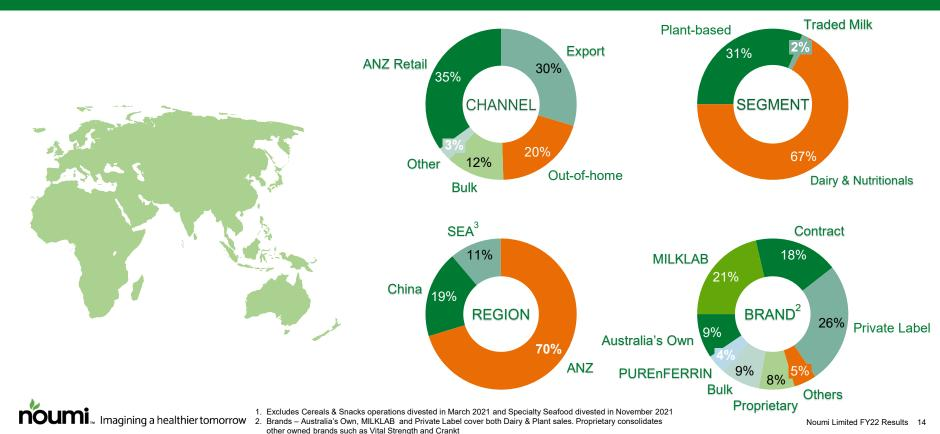
Adjusted Operating EBITDA excludes discontinued operations, restructuring costs, US litigation settlement and associated costs, onerous contracts provision and other non-trading items. pre-AASB 16

## Reset and Transformation items dominate statutory loss of \$161.1m<sup>1</sup>





## Revenue composition<sup>1</sup>



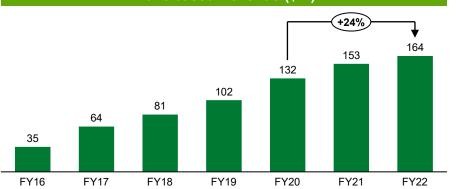
Includes Middle East & South Africa

## Financial Performance | Plant-based Beverages

#### **Financial results**

(\$m)	FY22	FY21 <sup>1</sup>	Change (\$)	Change (%)
Net Revenue	164.0	152.9	11.1	7.2
Adjusted Operating EBITDA <sup>2, 3</sup>	33.4	25.7	7.8	30.3
Adjusted Operating Margin (%) <sup>2, 3</sup>	20.4	16.8	-	3.6bps

#### Plant-based Revenue (\$m)



#### **Summary of performance**

- Record revenues and earnings, overcoming headwinds from impact of COVID-19 on domestic and export markets
- Australia's Own plant-based sales up 16% and MILKLAB plant-based sales up 25% with strong growth in Australian and international markets
- Targeted marketing and investment in out-of-home direct sales underpinned successful launches of oat-based products for MILKLAB and Australia's Own
- Sales through out-of-home channel up 17% and exports to Asia up 38%
- New distribution points added to meet strong consumer demand for healthier lifestyle choices



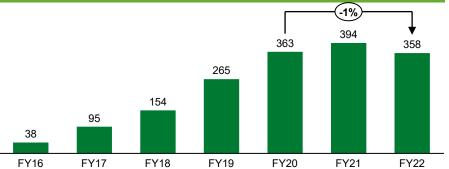
- 1. All FY21 figures restated for reclassification of Specialty Seafood business to discontinued operations
- Adjusted Operating EBITDA excludes discontinued operations, restructuring costs, US litigation settlement and associated costs, onerous contracts provision and other non-trading items, pre-AASB 16
- 3. Segment results are post allocation of group shared services overhead except for realised FX and Board / ASX related costs

## Financial Performance | Dairy & Nutritionals

#### **Financial results**

(\$m)	FY22	FY21 <sup>1</sup>	Change (\$)	Change (%)
Net Revenue	358.3	394.3	(36.0)	(9.1)
Net Revenue excl. traded milk	350.0	359.1	(9.1)	(2.5)
Adjusted Operating EBITDA <sup>2</sup>	(20.6)	(4.1)	(16.6)	n.m.
Adjusted Operating Margin (%) <sup>2</sup>	(5.8)	(1.0)	-	(4.7bps)

#### **Dairy and Nutritionals Revenue (\$m)**



#### Summary of performance

- Disappointing outcome, significantly affected by cost inflation and the impact of COVID-19 including key operational turnaround initiatives
- Revenue declines reflect decision to reduce traded milk sales and unprofitable products. Excl. traded milk HY22 revenue up 1.5% YoY
- H1 impacted by \$10m Lactoferrin disruption H2 cost inflation (\$8m impact) masks productivity gains in Q4
- Consumer Nutritionals revenue gains U Protein powder up 13% Crankt sales up 3% - cost inflation creates margin squeeze
- Unprecedented increase in raw milk prices late in FY22 reset the sector. Domestic price increases agreed – export still in negotiation



<sup>1.</sup> All FY21 figures restated for reclassification of Specialty Seafood business to discontinued operations

<sup>2.</sup> Adjusted Operating EBITDA excludes discontinued operations, restructuring costs, US litigation settlement and associated costs, onerous contracts provision and other non-trading items, pre-AASB 16

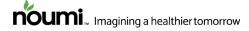
<sup>3.</sup> Segment results are post allocation of group shared services overhead except for realised FX and Board / ASX related costs

### Cash Flow

	30 Jun 2022	30 Jun 2021 <sup>1</sup>
Cash flow from <b>continuing operations</b> <sup>2,3</sup>	3.6	12.3
Restructuring and US litigation	(34.7)	(14.6)
Income tax refund	4.1	-
Net finance costs	(16.2)	(32.2)
Property plant and equipment	(6.0)	(2.7)
Cash flow from discontinued operations	4.5	(10.2)
Convertible note issues	27.0	265.0
Movement in borrowings	5.7	(190.0)
Other net financing cash flows (including AASB 16)	(3.5)	(13.2)
Net cash increase / (decrease)	(15.5)	14.5
Cash at the beginning of the financial year	31.7	17.2
Cash at the end of the financial year	16.2	31.7

#### **Summary**

- Net cash outflow of \$15.5m plus additional borrowings of \$5.7m equal increase in net debt of \$21.2m
- Adjusted Operating EBITDA<sup>2</sup> of \$7.3m compares to cash from continuing operations<sup>3</sup> of \$3.6m
- Restructuring costs of \$34.7m partially covered by convertible note issue of \$27.0m
- Discontinued operations cash flow includes proceeds
- Property plant and equipment spend carefully managed



- 1. All FY21 figures restated for reclassification of Specialty Seafood business to discontinued operations
- 2. Adjusted Operating EBITDA excludes discontinued operations, restructuring costs, US litigation settlement and associated costs, onerous contracts provision and other non-trading items, pre-AASB 16
- 3. Excludes Cereal & Snacks divested in March 2021 and Specialty Seafood divested in November 2021

# Strategy



## Strategy | Plant-based Beverages



#### **Focus Areas**

- Continued expansion into high potential markets, with particular focus on Southeast Asia
- Leveraging investment in out-of-home direct sales force to build market share
- Build on MILKLAB's growing consumer popularity in the out-ofhome and café segment
- Continued product innovation with Australia's Own brand extensions
- Building production capability by optimising processing facilities

## **Strategy | Dairy & Nutritionals**



#### **Focus Areas**

- Work co-operatively with farmers to negotiate contracts to address farmgate raw milk costs
- Continued focus on margin growth through waste reduction and other operational efficiencies
- Sales focus on Consumer Nutritionals through high volume retail channels
- Pursue export markets at competitive pricing which recognises farmgate pricing in Australia
- Commitment to improve yields through further rationalisation of product lines

## Healthier **Tomorrow Plan**

# ealthier life

We aim to create products and offer resources to improve consumers' and communities' nutritional and social outcomes.



#### Focus areas



#### Waste and Packaging

 We minimise the waste we generate, maximising recyclable materials and encouraging recycling.



#### **Energy and Climate**

 We reduce our carbon footprint. investing in renewable energy and supporting our growers to tackle their emissions



#### Sustainable water use

 We conserve water across our business, supporting our suppliers to achieve water efficiency.



#### Sustainable agriculture

· We partner with our growers to protect the land that we source from and the animals in our supply chain.

#### Focus areas



#### Consumer health, nutrition and education

We develop quality products that meet the nutritional, cultural and taste needs of our customers. across all life stages.



#### Community engagement and impact

We support positive nutrition outcomes among targeted community groups.

#### Focus areas



#### Diversity and inclusion

We celebrate diversity and it is our business objective to reflect the diversity of the communities in which we operate.



#### Employee development and wellbeing

 We enable our people to thrive at work through engaging work experiences.



Our people live our values and

are supported through

positive work experiences.

We aim to continuously

improve our environmental

footprint for future generations



#### Foundations of success





# Closing Remarks

## Key drivers of potential future profitability into FY23 and beyond

	Key Drivers	Progress
Operational initiatives - Transformation Program	<ul> <li>✓ Operational turnaround initiatives critical to improving processes at the sites, particularly at Shepparton</li> <li>✓ Transformation Program launched with Argon Consulting engaged to help support the execution</li> <li>✓ Initiatives range from procurement savings and manufacturing efficiencies to product mix optimisation and ingredient value recovery. Moderate capital investment will likely</li> </ul>	<ul> <li>✓ Operational turnaround initiatives continue with Operational Excellence program launched</li> <li>✓ Program now owned by Noumi focus on continuation of the transformation</li> <li>✓ Procurement and product mix optimisation initiatives momentum continues</li> </ul>

Export growth demonstrated with key focus on

Updated agreements with domestic customers

On track with demand for plant based

further distribution under Milklab

Oat launched in FY22, focusing on gaining

High engagement across the workforce

Noumi Limited FY22 Results 23

price pass through

continuing to increase

On-going

On-going

On-going

On-going

be required

initiatives

Enhanced governance

Milk price increase changes key driver from volume to margin

Optimising geographic mix in a differential margin structure

Milklab and plant-based Australia's Own

in maintaining market share and driving growth

Increased investment in brand development

Increased accountability and collaboration groupwide

Focused New Product Development

Export margin negotiations not subject to same conditions as domestic circumstances

EBITDA growth expected to be largely volume driven with key contributions from

Continuation of cultural transformation, with supporting leadership development

Continue roll out of oat products and increased investment in the field force important

Market focus

to support Dairy

growth Continued volume

growth in

Plant-based

**Beverages** 

Investment into our

**Brands** 

**People & Culture** 

## Trading Outlook

Dairy remains in transformation phase – rebuilding margins a priority plus embedding Q4 FY22 operating improvements

Plant-based Beverages firmly established in growth phase

Strong brand foundation creates platform for growth in product offerings and new markets

Sector trends underline attractive opportunity

Global uncertainty creates concern for input prices and supply chain cost and reliability and potentially market access

Export competitiveness of Australian dairy challenged

Domestic milk market reset a welcome development for milk suppliers

# **Appendix**



## Pre-AASB 16 / Significant Items Reconciliation

	Pre AASB 16	AASB 16	Post AASB 16	Significant Items	Reported
Net Revenue	522.3	-	522.3	-	522.3
Operating expenses	(515.0)	12.1	(502.9)	-	(502.9)
Significant items before EBITDA <sup>1</sup>	-	-	-	(61.2)	(61.2)
EBITDA	7.3	12.1	19.4	(61.2)	(41.8)
Significant items after EBITDA <sup>1</sup>	-	-	-	14.5	14.5
Depreciation – AASB 16	-	(6.2)	(6.2)	-	(6.2)
Depreciation – Other	(20.0)	-	(20.0)	-	(20.0)
Impairment	-	-	-	(95.7)	(95.7)
EBIT	(12.7)	5.9	(6.8)	(142.4)	(149.2)
Interest – AASB 16	-	(10.0)	(10.0)	-	(10.0)
Interest – Other	(7.4)	-	(7.4)	-	(7.4)
Loss before tax	(20.1)	(4.1)	(24.2)	(142.4)	(166.6)
Tax	0.8	-	0.8	4.7	5.5
Net Loss after tax	(19.3)	(4.1)	(23.4)	(137.7)	(161.1)

<sup>1</sup> Significant items before EBITDA		
Onerous contracts provision	(4.7)	
Restructuring expenses	(6.5)	
US litigation settlement related expenses	(55.6)	
Other litigation expenses	(1.3)	
Fair value changes of assets held for sale	6.7	
Reversal of FY20 debtor provision	1.1	
Other	(0.9)	
	(61.2)	

<sup>1</sup> Significant items after EBITDA \$m		
Fair value changes of convertible notes	9.5	
Gain on remeasurement of leases	5.0	
	14.5	



