Noumi Limited

H1 2023 Results

28 February 2023



Important notice and disclaimer

Summary Information Only

This presentation criteria contains general information about Noumi Limited and its consolidated entities ("Noumi Limited") and its activities current as at the date of this presentation. It is provided in summary and does not purport to be complete. You acknowledge and agree that you will rely on your own independent assessment of any information, statements or representations contained in this presentation and such reliance will be entirely at your own risk.

Disclaimer

Noumi Limited and its related bodies corporate and associated entities and each of their respective officers, employees, associates, agents, auditors, independent contractors and advisers, do not make any representation, guarantee or warranty, express or implied as to the accuracy, completeness, currency or reliability (including as to auditing or independent verification) of any information contained in this presentation and do not accept, to the maximum extent permitted by law:

- (a) any responsibility arising in any way for any errors in or omissions from any information or for any lack of accuracy, completeness, currency or reliability of any such information made available:
- (b) any responsibility to provide any other information or notification of matters arising or coming to their notice which may affect any information provided; and
- (c) any liability for any loss or damage (whether under statute, in contract or tort for negligence or otherwise) suffered or incurred by any person as a result of or in connect with a person or persons using, disclosing, acting on or placing reliance on any information contained in or omitted from this presentation, whether the loss or damage arises in connection with any negligence, default or lack of care or from any misrepresentation or any other cause.

Forward-looking statements

This presentation may contain forward-looking statements. All statements other than statements of historical facts included in this presentation are forward-looking statements. Forward-looking statements may include, without limitation, statements relating to Noumi Limited's financial position and performance, business strategy, plans and objectives of management for future operations. Forward-looking statements involve known and unknown risks, uncertainties and other factors (many of which are beyond Noumi Limited's control) and which may cause actual results to differ materially from those expressed in the statements contained in this presentation. Some of the important factors that could cause Noumi Limited's actual results, performance or achievement to differ materially from those in any forward-looking statements include (among other things): the risks and uncertainties associated with the ongoing impacts of COVID-19, levels of demand and market prices, climatic conditions in Australia and overseas, the ability to produce, process and transport goods profitably, the actions of competitors, potential Geopolitical events and inflation impacts. Forward-looking statements should not be relied on, particularly in light of the current economic climate and the significant volatility, uncertainty and disruption caused by the COVID-19 pandemic. No representation, guarantee, or warranty (express or implied) is given as to the accuracy, completeness, likelihood of achievement or reasonableness of any forecasts, projections or forward-looking statements contained in this presentation. Except as required by applicable regulations or by law, Noumi Limited does not undertake any obligation to publicly update or review any forward-looking statements, whether as a result of new information or future events. This presentation should not be relied upon as a recommendation or forecast by Noumi Limited.

No offer of securities

Nothing in this presentation should be construed as either an offer or invitation to sell or a solicitation of an offer to buy or sell Noumi Limited securities in any jurisdiction.

Non-IFRS information

Operating Profit, Statutory EBIT and Statutory EBITDA are unaudited, non-IFRS financial information.

Agenda



HY23 OVERVIEW

01



COMPANY EVOLUTION

02



FINANCIAL PERFORMANCE 03



STRATEGY

04



CLOSING REMARKS

05





HY23 Overview



Improved results in all segments – Adj Operating EBITDA up 149%

Milklab leads Plant-based Beverages to a record EBITDA result



- Reset, Transform, Grow strategy delivers improved results despite rising inflation and macro-economic uncertainty.
 Adjusted Operating EBITDA of \$11.4m up 149% on HY22
- Plant-based Beverages delivers record adjusted operating EBITDA \$18.6m up 19.8%
- Market leading Milklab brand continues strong domestic and export growth, up 14.6%
- Dairy and Nutritionals adjusted operating EBITDA losses reduced
- Farmgate milk prices impacting export competitiveness. Low margin volumes reduced
- Operating Cash Flow after US litigation settlement costs, other litigation costs and net finance costs \$0.9m

HY23 Financial & Operating Metrics

↑ 5.5%

149.1%



\$279.8m



40.8ML
Plant-based sales

↓ 11.3%

↓ 12.9%

↑83.7%

54.2 ML

Total export sales



\$11.4m
Adj Op EBITDA¹



109.7ML

Dairy UHT sales





\$23.6m
Statutory
net loss after tax



14T

Lactoferrin sales

Adjusted Operating EBITDA excludes discontinued operations, restructuring costs, litigation costs, onerous contracts provision and other non-trading items, pre-AASB 16 % change represents change from HY22



J 13.9%

10.8%

HY23 Strategy Achievements

'Reset, Transform, Grow' transformation program that will return the Company to long-term, sustainable and profitable growth



Reset Achievements – completion of sale of non-core shareholding in AFMH and continue to manage other corporate legacy issues



Transformation progress – domestic margin improvements, improved efficiency metrics for all sites and replacement of discontinued plant-based revenues



Transformation next steps – replace the earnings from lower export dairy volumes and continue to rebuild domestic dairy margins. Further improvements to business performance



Plant-based business firmly in **growth phase** anchored by Milklab and Australia's Own brand strength



Next phase of growth beginning to get traction – international expansion opportunities identified, and Oat milk relaunched





Company's Transformation and Evolution



HY23 puts Noumi firmly in the Transform phase



RESET

The financial, structural, operational and cultural **Reset** of the Company was substantially completed in FY22



TRANSFORM

Actions to **Transform** the Company continue, with operational improvements across the business already driving improved sales, earnings performance and with our new values incorporated into all work practices



GROW

Those improvements provide the springboard to **Grow** the business through three pillars: Products, Channels and Geographies

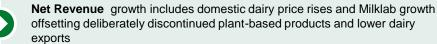
Financial Performance



HY23 Financial Performance

\$ million	HY23	HY22 ²	Change	Change (%)
Net Revenue	279.8	265.3	14.5	5.5%
Adj Operating EBITDA ¹	11.4	4.6	6.8	149.1%
Adj Operating EBITDA margin % ¹	4.1%	1.7%	240 bps	136.2%
Net Loss after tax	(23.6)	(65.8)	42.3	64.2%

\$ million	31 Dec 2022	30 Jun 2022	Change	Change (%)
Cash and Cash Equivalents	24.1	16.2	7.9	48.4%
Financial Debt (excluding CN)	(109.7)	(104.2)	(5.5)	(5.2%)
Convertible Notes	(272.9)	(253.1)	(19.8)	(7.8%)
Shareholder equity	(172.0)	(149.0)	(22.9)	(15.4%)
Proforma Net Equity (Con Note classed as equity not debt)	100.9	104.0	(3.1)	(3.0%)







- Statutory Net loss after tax includes fair value adjustment for Convertible Note interest of \$20.7m
- Cash at bank of \$24.1m provides liquidity for operations. Additional liquidity from \$10m increase in revolver approved in January 2023
- Proforma Net Equity assumes Convertible Notes all converted at 31 December 2022

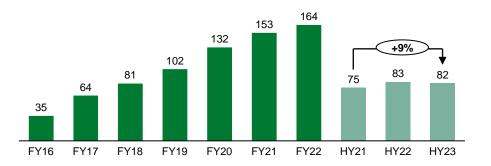
Adjusted Operating EBITDA, excludes restructuring costs, litigation costs, onerous contracts provision and other non-trading items, pre-AASB 16 Excludes discontinued operations

Financial Performance | Plant-based Beverages

Financial results

(\$m)	HY23	HY22 ³	Change	Change (%)
Net Revenue	81.9	83.3	(1.4)	(1.7%)
Adjusted Operating EBITDA ^{1, 2}	18.6	15.5	3.1	19.8%
Adjusted Operating EBITDA Margin 1, 2	22.7%	18.7%	400 bps	21.9%

Plant-based Revenue (\$m)



Summary of performance

- Record earnings, with higher margin revenues almost offsetting discontinued low margin products
- Australia's Own plant-based sales down 10.3% and Milklab plantbased sales up 11.2% with strong growth in Australian and international markets
- Investment in out-of-home direct sales continues to be rewarded with Sales through out-of-home channel up 2.9%
- Growth opportunities being pursued Exports to Asia up 21% and Oat milk sales up 112%. Looking to accelerate further
- New product launches and new distribution points to contribute to second half



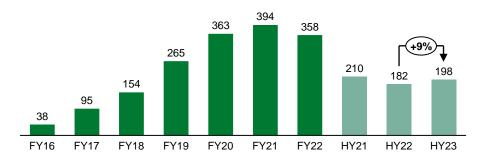
- 1. Adjusted Operating EBITDA excludes restructuring costs, litigation costs, onerous contracts provision and other non-trading items, pre-AASB 16
- 2. Segment results are post allocation of group shared services overhead except for realised FX and Board / ASX related costs

Financial Performance I Dairy and Nutritionals

Financial results

(\$m)	HY23	HY22 ³	Change	Change (%)
Net Revenue	198.0	182.0	15.9	8.7%
Net Revenue excl. traded milk	193.1	174.5	18.6	10.6%
Adjusted Operating EBITDA ^{1, 2}	(4.3)	(6.9)	2.6	38.0%
Adjusted Operating EBITDA Margin 1, 2	(2.2%)	(3.8%)	160 bps	42.9%

Dairy and Nutritionals Revenue (\$m)



Summary of performance

- Unprecedented increase in raw milk prices late in FY22 reset the sector. Domestic price increases achieved progressively through HY23 - export competitiveness impacted
- Revenue growth led by domestic UHT and Lactoferrin. Export revenues declined as lower margin sales were reduced
- HY23 margins improved through price increases and improved operating efficiency. Focus on higher margin revenues
- Consumer Nutritionals revenue gains UPROTEIN powder up 26.4% and Crankt sales up 8.1%
- Adjusted Operating EBITDA losses reduced 38%



- 1. Adjusted Operating EBITDA excludes restructuring costs, litigation costs, onerous contracts provision and other non-trading items, pre-AASB 16
- 2. Segment results are post allocation of group shared services overhead except for realised FX and Board / ASX related costs
- 3. Excludes discontinued operations

Cash Flow

	31 Dec 2022	31 Dec 2021
Cash flow from continuing operations	18.4	(2.6)
US litigation settlement and other litigation costs	(8.2)	(4.9)
Income tax refund	0.0	4.1
Net finance costs	(9.3)	(7.7)
Operating cash flow	0.9	(11.1)
Property plant and equipment	(2.0)	(2.4)
Cash flow from discontinued operations	0.0	2.1
Net Proceeds Sales of Assets	29.7	0.0
Security Deposit	(24.8)	0
Movement in borrowings	5.3	(2.9)
Other net financing cash flows (including AASB 16)	(1.3)	(1.1)
Net cash increase / (decrease)	7.8	(15.4)
Cash at the beginning of the financial year	16.2	31.7
Cash at the end of the financial year	24.0	(16.3)

Summary

- Net cash flow from operations significant turnaround in HY23
- Active working capital management to manage the impact of input cost inflation and price rises
- Litigation costs of \$8.2m
- AFMH sale proceeds received with majority pledged as security deposit to fully fund the FY22 US litigation settlement obligation
- Property plant and equipment spend carefully managed
- Cash flow includes \$5.3m of increased borrowings for the period



Strategy

Our Growth Strategy

Develop high quality and innovative dairy and plant products to meet the different nutrition and taste needs of customers and consumers across life stages

Strategic Pillars	Transform Dairy & Nutritionals profitability	Accelerate Plant Beverage growth	Deliver world class supply chain	Embed high-performance culture	Develop next generation Noumi
	Grow UHT Dairy profitability in domestic and international markets	Continue to strengthen Milklab's equity as a speciality brand for coffee	Mitigate inflation through value creation	Build a high-performance, high-integrity culture	Invest in digital capability, including modernising IT architecture and e-commerce capability
Priorities	Build branded portfolio with innovative new products	Invest to grow in international markets and new markets	Transform quality to best in class	Organisation design supporting growth & efficiency	Deliver clinical validation of PUREnFERRIN
Strategic	Strengthen ingredients Customer Partnerships (B2B)	Expand Australia's Own portfolio through new products	Deliver transparency & excellence in customer service	Developing people to support retention and business growth	Develop precision fermentation capabilities
	Broaden Consumer Nutritionals portfolio	Invest in new packaging formats to target new needs and usage occasions	Drive efficiency to unlock capacity	Continue to promote safety and quality in all we do	Accelerate growth in international markets



Healthier Tomorrow Plan

Focus areas



Consumer health, nutrition and education

 We develop quality products that meet the nutritional, cultural and taste needs of our customers, across all life stages.



Community engagement and impact

 We support positive nutrition outcomes among targeted community groups.

ealthier lifes,

We aim to create products and offer resources to improve consumers' and communities' nutritional and social outcomes.



Focus areas



Diversity and inclusion

 We celebrate diversity and it is our business objective to reflect the diversity of the communities in which we operate.



Employee development and wellbeing

 We enable our people to thrive at work through engaging work experiences.

ealthier plane

We aim to continuously improve our environmental footprint for future generations



ealthier work

live our values and are supported through positive work experiences.



Focus areas



Waste and Packaging

 We minimise the waste we generate, maximising recyclable materials and encouraging recycling.



Energy and Climate

 We reduce our carbon footprint, investing in renewable energy and supporting our growers to tackle their emissions.



Sustainable water use

 We conserve water across our business, supporting our suppliers to achieve water efficiency.



Sustainable agriculture

We partner with our growers to protect the land that we source from and the animals in our supply chain.







Strategy I Plant-based Beverages



Focus Areas

- Drive Milklab Oat in out-of-home market to partner with Milklab Almond
- Leveraging investment in out-of-home direct sales force to build market share
- Build on Milklab's growing consumer popularity in the out-of-home and café segment
- Continued product innovation with Australia's Own brand extensions
- Continued expansion into high potential markets, with coffee culture and appetite for plant-based beverages

Strategy I Dairy and Nutritionals



Focus Areas

- Continued focus on margin growth through waste reduction and other operational efficiencies
- Targeted portfolio expansion, focusing on consumer demand
- Strengthen presence of Consumer Nutritionals branded portfolio with promotional activity and updated portfolio
- Focusing on sustainable contract packing business in domestic retail and export opportunities
- Work cooperatively with farmers to negotiate renewals with a declining Australian milk pool and weaker export demand

Trading Outlook

Plant-based Beverages firmly established in growth phase

Expect the performance of our Plant-based Beverages to remain strong as it benefits from demand in Australia and targeted overseas Dairy has made significant progress in domestic markets.

Export competitiveness remains an issue for the Australian dairy industry.

Expect lower export volumes in H2 to protect margin.

Operating efficiencies support overall improvement in performance

Macro-economic conditions create some uncertainty. However the Company remains positive about the progress being made on items within its control.



Appendix



Pre-AASB 16 / Significant Items Reconciliation

	Pre AASB 16	AASB 16	Post AASB 16	Significant Items	Reported
Net Revenue	279.8	-	279.8	-	279.8
Operating expenses	(268.4)	5.7	(262.7)	-	(262.7)
Significant items before EBITDA ¹	-	-	-	(0.1)	(0.1)
EBITDA	11.4	5.7	17.1	(0.1)	17.0
Significant items after EBITDA ¹	-	-	-	(20.7)	(20.7)
Depreciation – AASB 16	-	(2.4)	(2.4)	-	(2.4)
Depreciation – Other	(7.9)	-	(7.9)	-	(7.9)
EBIT	3.5	3.3	6.8	(20.8)	(14.0)
Interest – AASB 16	-	(4.9)	(4.9)	-	(4.9)
Interest – Other	(5.0)	-	(5.0)	-	(5.0)
Loss before tax	(1.5)	(1.6)	(3.1)	(20.8)	(23.9)
Tax	-	-	-	0.3	0.3
Net Loss after tax	(1.5)	(1.6)	(3.1)	(20.5)	(23.6)

¹ Significant items before EBITDA	
Onerous contracts provision	4.0
Restructuring expenses	(2.5)
Other litigation expenses	(0.7)
Other	(0.9)
Total	(0.1)

¹ Significant items after EBITDA \$m		
Fair value changes of convertible notes	(20.7)	



¹ Includes restructuring costs, onerous contracts provision and other non-trading items.

Profit and Loss Summary

	31 Dec 2022	31 Dec 2021
Adjusted Operating EBITDA (pre-AASB 16) from continuing operations ¹	11.4	4.6
Rental expense	5.7	6.0
Significant items impacting EBITDA ²	(0.1)	(53.3)
Adjusted EBITDA (post AASB 16) from continuing operations	17.0	(42.7)
Fair value changes of convertible notes	(20.7)	(10.9)
Depreciation and amortisation	(10.3)	(13.1)
Net finance costs	(9.9)	(7.7)
Other	-	1.0
Net loss before tax from continuing operations	(23.9)	(73.4)
Income tax	0.3	7.5
Net loss after tax from continuing operations	(23.6)	(65.9)

² Significant items impacting EBITDA		
	31 Dec 2022	31 Dec 2021
Onerous contracts provision	4.0	-
Restructuring expenses	(2.5)	(2.4)
US litigation settlement related expenses	-	(50.7)
Other litigation expenses	(0.7)	(1.2)
Other	(0.9)	1.0
Total	(0.1)	(53.3)

^{1.} Adjusted Operating EBITDA excludes discontinued operations, restructuring costs, US litigation settlement and associated costs, onerous contracts provision and other non-trading items, pre-AASB 16



